
Mound Basin Water Quality and Isotope Study, Ventura County, California



Prepared for:

Mound Basin Groundwater Sustainability Agency (MBGSA)

Prepared by:



S.S. PAPADOPULOS & ASSOCIATES, INC. Environmental & Water-Resource Consultants

February 10, 2020

416 NE Dallas Street, Camas, Washington 98607 • (360) 566-7119

Table of Contents

List of Figure	esii
List of Table	siii
List of Appen	ndicesiii
Acronyms an	d Abbreviationsiii
Section 1	Introduction
Section 2	Methods
	2.1 Physical Setting
	2.2 Sampling Locations
	2.3 Sampling Methods
	2.4 Laboratory Methods
Section 3	Results and Analysis
	3.1 Field Parameters
	3.2 Major Ion Concentrations
	3.2.1 Piper Diagram
	3.2.2 Stiff Diagrams
	3.2.3 Geochemical Modeling
	3.3 Redox Parameters
	3.4 Trace Ion Concentrations
	3.5 Stable Isotopes
	3.5.1 Oxygen and Hydrogen Isotopes (δ^{18} O & δ D)
	3.5.2 Oxygen and Sulfur Isotopes of Sulfate (δ^{18} O-SO ₄ & δ^{34} S-SO ₄) 10
	3.5.3 Stable Carbon Isotopes (δ^{13} C)
	3.6 Age Dating
Section 4	Summary and Conclusions
Section 5	References

List of Figures

- Figure 1 Location map showing the Mound Basin wells sampled for this study and supplemental wells in adjacent basins used for comparison
- Figure 2 Schematic diagram of general aquifer systems (UWCD 2012)
- Figure 3A Location map for United Water cross-sections J-J' and P-P' (UWCD 2012)
- Figure 3B United Water cross-sections J-J' (UWCD 2012)
- Figure 3C United Water cross-sections P-P' (UWCD 2012)
- Figure 4 Generalized conceptual groundwater flow paths (UWCD 2012)
- Figure 5A Piper diagram of groundwater in the Mound Basin
- Figure 5B Piper diagram of groundwater in the Mound Basin and adjacent basins
- Figure 6A Stiff diagrams of groundwater in the Mound Basin
- Figure 6B Stiff diagrams of groundwater in the Santa Paula, Mound, and Pleasant Valley Basins
- Figure 6C Stiff diagrams of groundwater in the Oxnard Forebay and Oxnard Plain Basins
- Figure 6D Stiff diagrams of potential sources of dissolved constituents in the Mound Basin
- Figure 7A Ratio of chloride-to-bromide (Cl/Br) as a function of chloride in groundwater and surface water in the Mound Basin and adjacent basins
- Figure 7B Ratio of chloride-to-barium (Cl/Ba) as a function of chloride in groundwater and surface water in the Mound Basin and adjacent basins
- Figure 7C Ratio of chloride-to-boron (Cl/B) as a function of chloride concentration in groundwater and surface water in the Mound Basin and adjacent basins
- Figure 8A δD and $\delta^{18}O$ composition of groundwater in the Mound Basin
- Figure 8B δD and $\delta^{18}O$ composition of groundwater and surface water in the Mound Basin and adjacent basins
- Figure 9A δ^{34} S-SO₄ as a function of sulfate (SO₄⁻²) concentration in groundwater and surface water in the Mound Basin and adjacent basins
- Figure 9B δ^{18} O-SO₄ as a function of δ^{34} S-SO₄ in groundwater and surface water in the Mound Basin and adjacent basins
- Figure 10 δ^{13} C as a function of dissolved inorganic carbon concentration in groundwater and surface water in the Mound Basin and adjacent basins
- Figure 11A Uncorrected groundwater ages as a function of carbon-14 (¹⁴C) in groundwater in the Mound Basin and adjacent basins

Figure 11B Uncorrected and corrected groundwater ages as a function of carbon-14 (¹⁴C) in groundwater in the Mound Basin and adjacent basins

List of Tables

- Table 1 Description of Mound Basin Groundwater Samples and Other Samples Used for Comparison
 Table 2 Geochemical and Isotopic Testing Objectives and Parameters
 Table 3 Summary of Field Parameters for Groundwater Samples
 Table 4 Summary of Analytical Data for Groundwater and Surface Water Samples
 Table 5 Model-Calculated Saturation Indices for Selected Minerals in Regional Aquifers
 Table 6 Summary of Redox-Sensitive Analyte Concentrations in Groundwater and Surface Water Samples
- Table 7
 Summary of Ion and Isotope Ratios in Groundwater and Surface Water Samples
- Table 8Summary of Age Dating Results (Izbicki et al. 1996) and This Study

List of Appendices

Appendix A	Field Sampling Forms
Appendix B	ALS Environmental Laboratory Analytical Reports
Appendix C	TestAmerica (Eurofins) Laboratory Analytical Reports
Appendix D	Isotech Laboratory Analytical Reports

Appendix E Tritium Laboratory Analytical Report

Acronyms and Abbreviations

$\delta^{13}C$	Carbon-13
¹⁴ C	Carbon-14
$\delta^{18}\text{O-SO}_4$	Oxygen-18 in sulfate
³ H	Tritium
$\delta^{17}O$	Oxygen-17
$\delta^{18}O$	Oxygen-18

s ³⁴ g go	
δ^{34} S-SO ₄	Sulfur-34 in sulfate
δD	Deuterium
‰	part-per-thousand or per mil
В	Boron
Ba	Barium
BaSO ₄	Barite
Br	Bromide
CaCO ₃	Calcite
CaSO ₄	Gypsum
CFCs	Chlorofluorocarbons
Cl	Chloride
CSIA	Compound-specific isotope analysis
DIC	Dissolved inorganic carbon
DO	Dissolved oxygen
DOC	Dissolved organic carbon
ftbgs	feet-below-ground-surface
GMWL	Global Meteoric Water Line
Ι	Iodide
meq/L	milliequivalents per liter
mg/L	milligrams-per-liter
MBGSA	Mound Basin Groundwater Sustainability Agency
LMWL	Local Meteoric Water Line
ORP	Oxidation-reduction potential
PHREEQC	pH-REdox-EQuilibrium C-programming language model
рМС	Percent modern carbon
SF_6	Sulfur hexafluoride
SI	Saturation index
SO_4^{-2}	Sulfate
SSP&A	S.S. Papadopulos & Associates, Inc.
TEAP	Terminal electron accepting process
TU	Tritium unit

UWCD United Water Conservation District

Section 1 Introduction

This report presents results of a groundwater sampling event that occurred in July and August 2019, from three nested/clustered monitoring well sites located in the Mound Basin in Ventura County, California (Figure 1). This work was performed as part of the Mound Basin Groundwater Sustainability Agency (MBGSA) water quality and isotope study. The primary objective was to better understand the groundwater flow system of the basin, which has multiple aquifers. Specific issues addressed in this report include (1) the sources and mechanisms of groundwater recharge, (2) groundwater age and dynamics, (3) interconnections between aquifers, and (4) interaction between surface water and groundwater, all of which the MBGSA desires to better understand.

The Mound Basin has a series of aquifers with varying water quality characteristics, including poorer-quality groundwater in the semi-perched (shallow) alluvial aquifer and at least one area of highly mineralized "warm" water reportedly at depth. The mineralized water could be sourced from older formations underlying the basin and directed upward along an unmapped fault zone. Additionally, groundwater levels in some areas such as near Kimball Road have proven difficult to calibrate in UWCD's groundwater flow model (UCWD 2018). Investigation of the sources of recharge to the different aquifers could help refine the Ventura regional groundwater flow model, which is a numerical groundwater flow model developed by UWCD. Moreover, insights gained may improve the MBGSA's ability to manage groundwater quality.

Groundwater analysis of ion tracers, stable isotopes, and radioactive isotopes was performed in this study, as the evaluation of these constituents has been shown in adjacent basins to be useful for identifying sources and mechanisms of groundwater recharge and better understanding interactions between aquifers. For example, the isotopic composition of groundwater (expressed as the relative abundance of oxygen-18 (δ^{18} O) and deuterium (δ D)) was used to distinguish between river leakage, regional recharge, and imported water in the nearby Los Posas Valley (Izbicki and Martin 1997). Also, age dating using radioactive isotopes (tritium and carbon-14) was used to confirm that shallow aquifers were being recharged by local streams, but some deeper aquifers were isolated and contained groundwater that was thousands of years old. Finally, in a more-recent study, Izbicki et al. (2005) used a combination of ion tracers and isotopes to demonstrate that high chloride concentrations in some deep groundwater in the Pleasant Valley Basin was associated with underlying oil-field production water.

The remainder of this document is divided into the following sections:

- Section 2 provides an overview of groundwater sampling and analysis.
- Section 3 summarizes the groundwater data and provides preliminary interpretations.
- Section 4 discusses the implications of results for understanding the groundwater flow system.

Section 2 Methods

2.1 Physical Setting

The Mound Basin is located in Ventura County, California, and has been an important source of water supply to both agricultural and municipal users since at least the 1920s (Figure 1). The basin is characterized by a low-lying alluvial plain which gently rises in a northerly direction (UWCD 2012). It is the westernmost basin within the Santa Clara River Valley drainage and is approximately seven miles long and four miles wide (approximately 10,000 acres). The majority of the Mound Basin is occupied by the city/suburban environment of San Buenaventura (Ventura), California. The remainder of the basin is occupied by agricultural lands.

Active thrust/reverse faults border the basins of the Santa Clara River Valley contributing to the uplift of the adjacent mountains and down-dropping of the basins. This configuration creates the elongated mountains and valleys that dominate Santa Barbara and Ventura Counties. Basins are filled with sediments that were deposited in both marine and terrestrial settings and have a total stratigraphic thickness that exceeds 55,000 feet. Basins on the coast, including the Mound Basin, are filled with recent sediments deposited on a wide delta complex that formed at the terminus of the Santa Clara River.

Figure 2 shows the relationship between the major hydrostratigraphic units (i.e., aquifers and aquifer systems) and the geologic formations and their ages, as typically defined for the region. The semi-perched (shallow) alluvial aquifer, Oxnard aquifer, and Mugu aquifer comprise the Upper Aquifer System (UAS) and the Hueneme and Fox Canyon aquifers comprise the Lower Aquifer System (LAS). In the Mound basin, the stratigraphic equivalent to the Oxnard aquifer is dominated by clay deposits and coarse-grained units and tends to be sparser and more lenticular in nature compared to the Oxnard aquifer in adjacent groundwater basins. Also, the Grimes Canyon aquifer is not present in the Mound basin. The relative position of hydrostratigraphic units to structural features (faults and synclines) is shown in a series of cross-sections in Figures 3A through 3C. Groundwater generally flows from east to west in the Mound Basin (Figure 4).

2.2 Sampling Locations

Three nested/cluster groundwater monitoring well sites in the Mound Basin were sampled for this study. As shown in Figure 1, sampled groundwater wells included (from west-to-east):

- Well cluster 02N23W15J01S-03S (Marina Park);
- Well cluster 02N22W07M01S-03S (Camino Real Park); and,
- Nested wells 02N22W09L03S-04S (Kimball Park).

The three well sites contain a total of eight (8) distinct screened groundwater intervals, with depths ranging between 170 and 1,280 ft.-bgs (UWCD 2012). The two wells at Kimball Park were both screened in the Hueneme aquifer (from 480 to 510 feet below ground surface (ft.-bgs), and 890 to 950 ft.-bgs; Table 1). The nested wells at Camino Real Park and Marina Park were screened

in multiple aquifers, including (from shallowest to deepest) the semi-perched (shallow) alluvial aquifer, the Mugu aquifer, and the Hueneme aquifer¹.

For comparative purposes, groundwater data was supplemented with ion and isotopic data from adjacent basins from the USGS's National Water Information System (USGS 2019). This data was originally collected during separate USGS investigations in the early 1990s and 2002 (Izbicki et al. 1995; Izbicki et al. 2005). Locations of the supplemental groundwater sampling data selected for this study are shown in Figure 1, and descriptions are provided in Table 1.

2.3 Sampling Methods

Groundwater sampling and analysis procedures are described in the Sampling and Analysis Plan (SSP&A 2019). Groundwater was collected using a pneumatic bladder pump and low flow sampling methods. Sampling involved placing the water-intake in the middle or slightly above the middle of the screened interval and pumping at a rate (typically <0.5 L/min) so as to not result in significant water level drawdown (<0.1 m) (Puls and Barcelona, 1996).

All wells were purged prior to sampling. The volume purged was at least equal to the screen interval volume. Water levels were monitored during purging and recorded. Also, temperature, specific conductance, pH, oxidation-reduction potential (ORP) and dissolved oxygen were recorded during well purging until all field parameters had stabilized. Completed field sampling forms are included as Appendix A.

Water samples designated for laboratory analysis were collected directly into appropriate containers provided by the laboratories. Samples requiring filtration were collected using clean, dedicated, in-line 0.45-micron capsule filters. The first 200 ml of filtrate was discarded prior to collecting samples.

2.4 Laboratory Methods

Table 2 lists the various study objectives and which parameters were analyzed to achieve these objectives. As reported in the table, general geochemical parameters were analyzed to characterize the composition of groundwater. Ionic and isotopic tracers were analyzed to understand recharge and aquifer interactions. Finally, groundwater age dating was accomplished using tritium (³H) and carbon-14 (¹⁴C). More details are provided in the sampling and analysis plan (SSP&A 2019).

¹ MP-240 and CWP-950 included both original and resampled groundwater. There was concern that the original samples from July, 2019 could have included some groundwater from above the screened interval. However, it was found that both the original and resampled groundwater had similar results, and therefore both sets are included in this report (original samples are used for quality control (comparative) purposes). Note that MP-240 is an artesian well, so no pumping was required. When resampled, three casing volumes of groundwater were purged, which was relatively more than other wells (Section 2.3).

Section 3 Results and Analysis

This section of the report includes analytical results and preliminary interpretations of those results. The naming convention used for discussion purposes is presented in Table 1 in the "Sample Name" column. It includes a well location, based largely on Densmore (1996), and a maximum well-screen depth. It is important to note that the laboratory analytical reports provided in the appendices use the naming convention presented in the column "Well ID." As discussed above, groundwater data was supplemented with ion and isotopic data from adjacent basins from the USGS's National Water Information System. This data is also included in the tables of this report.

Sampled groundwater in the Mound Basin is discussed as either representing shallower (\leq 500 ft.-bgs) or deeper (>500 ft.-bgs) groundwater. This depth distinction is intended for discussion purposes and does not strictly correspond to the UAS and LAS, respectively. For example, CP-780 is in the UAS but discussed as representing "deeper" groundwater; CWP-510 is in the LAS but classified as representing "shallower" groundwater.

3.1 Field Parameters

Field parameters are indicators of the general geochemistry of groundwater. They can also be used to understand whether or not sampling artifacts may have affected analytical results. Completed field forms are included as Attachment A. A summary of measured field parameters is reported in Table 3. Results include the following:

- Conductivity was relatively high (>1,000 μ S/cm), with the highest conductivity measured in shallower groundwater (\leq 500 ft.-bgs) (MP-240, CP-280, and CWP-510).
- pH was near neutral (~7), with slightly lower values in shallower groundwater (≤500 ft.-bgs). Values are generally similar to groundwater from the Santa Paula Basin (K1-216, K3-720, K4-867) and Mound Basin (L1-1775) but are lower than some regional groundwater.
- Turbidity was low (<5 NTU), indicating formation solids were not being collected with the water samples, and therefore, laboratory analytical results were of good quality.
- Dissolved oxygen (DO) was detected in all samples.
- ORP, which is a measure of groundwater redox potential, was low (<160 mV) or negative.

An explanation for the co-occurrence of measurable DO and low ORP is redox disequilibria in groundwater, whereby reduced forms of redox-sensitive elements occur in disequilibrium with oxidized forms of others. Although this is a common phenomenon in groundwater, being attributed to slow redox chemical reactions and/or mixing of groundwater along screen intervals, it could also result from the purging and low-flow sampling methods employed for this study. Purging was performed for no less than the amount of water present in the screen interval. This was followed by low flow sampling, which was designed to minimize drawdown, thereby minimizing the introduction of casing water. It is possible, however, that some casing water and/or diffusion of oxygen from above the screen interval could have occurred during sampling. Based on this possibility, ORP is interpreted to be a more-representative indicator of the actual redox conditions in groundwater.

3.2 Major Ion Concentrations

Table 4 reports the major ion concentrations of groundwater in the Mound Basin and adjacent basins. This data was evaluated using Piper diagrams and Stiff diagrams to understand the dominant ions present in groundwater and differences between samples. Geochemical modeling was additionally performed to further evaluate groundwater-aquifer reactions.

3.2.1 <u>Piper Diagram</u>

The major ion distribution of groundwater is an indicator of the water-rock interactions that have occurred along a groundwater flow path. This distribution is typically represented with the construction of a Piper diagram, which is a trilinear diagram consisting of two triangular plots and one diamond-shaped plot (see Figure 5A). Each of the triangular plots in a Piper diagram depicts either the cation or anion data as milliequivalent percentages of individual ions. The closer a particular groundwater sample plots to one of the apices of a triangle, the greater the relative abundance of that respective ion in the groundwater sample. Data from the two triangular plots in a Piper diagram are also projected onto the diamond-shaped plot, thereby providing an additional visual tool to compare geochemical variability between samples. Piper diagrams are useful for comparing the major ion chemistry of different groundwater samples. To the extent that samples plot close to one another, they can be considered "similar." A Piper diagram can also be used to determine whether or not a groundwater sample represents a mixture of two or more separate groundwater samples (a mixture will plot on a straight line between end-member components; Hem 1985).

Figure 5A shows a Piper diagram for groundwater sampled in this study. Most groundwater clusters in similar regions of the Piper diagram, which is consistent with groundwater having a similar ionic composition. This is particularly true for the three deepest samples (MP-1070, CP-1280, and CWP-950). Groundwater is characterized as having no dominant cation, although calcium is generally the most abundant, followed by sodium. By contrast, sulfate is the dominant anion, with relatively higher abundances of this ion in shallower groundwater (\leq 500 ft.-bgs) (e.g., CP-280 and CWP-510). In the two well clusters where groundwater was sampled at three depths, the intermediate samples do not fall on a "mixing" line between groundwater above and below, indicating they are not simple mixtures of groundwater from adjacent aquifers. The major ion chemistry of these intermediate-depth samples is most similar to the deepest samples.

The Mound Basin has a similar composition to most regional groundwater (Figure 5B). The primary exception is deeper groundwater from the Oxnard Forebay and Oxnard Plain Basins, which includes CM3-1490, SG-1250, and PV2-1437 (as shown by Izbicki et al. (2005), PV2-1437 is likely influenced by deeper (saline) oil field production water²). The similarity between Mound Basin groundwater and other, regional waters is an indication that similar geochemical processes are responsible for their composition. Geochemical inverse modeling performed by

² In Figure 5B, PV2-1437 plots closest to oil field produced water.

Izbicki and Martin (1997) demonstrated that these processes likely include silicate weathering, carbonate precipitation, clay precipitation, cation exchange, and organic matter degradation (driven specifically by sulfate reduction).

3.2.2 Stiff Diagrams

Stiff diagrams graphically represent the major ion composition of surface water and groundwater. Concentrations of major cations (calcium, magnesium, sodium, and potassium) are expressed in units of milliequivalents per liter (meq/L) and plotted on the left side of the diagram— concentrations of major anions (sulfate, carbonate, bicarbonate, and chloride) are similarly plotted on the right. The width of a Stiff diagram pattern approximates the total ionic content of the sample. To the extent that a groundwater Stiff diagram pattern is similar to a particular source, it can be inferred that the sample is potentially derived from (or contains a component of) that source. Stiff diagrams are useful for understanding general similarities and differences in water; however, comparisons are qualitative and small differences in ionic composition may be indiscernible. Stiff diagrams were used in this study to further compare the major ion composition of groundwater.

Stiff diagrams for Mound Basin groundwater are presented in Figure 6A. Groundwater from deeper wells (>500 ft.-bgs) have similar relative and absolute ion concentrations. By contrast, groundwater from the shallowest well in each of the nested/clustered monitoring wells (MP-240, CP-280, and CWP-510) has much higher concentrations of dissolved ions. The distribution and concentrations of ions in shallower groundwater (\leq 500 ft.-bgs) are dissimilar to groundwater and surface water from adjacent basins (Figures 6B through 6D). Dissolved constituents in groundwater from less than 500 ft.-bgs are therefore not derived from mixing of regional waters, but instead, from reactions with local, aquifer minerals. It is important to note that MP-240 and CP-280 are both screened in the semi-perched (shallow) alluvial aquifer (Table 1), and therefore, may have interacted with a different mineral suite.

3.2.3 Geochemical Modeling

Geochemical modeling was performed using the USGS-supported geochemical software PHREEQC (Parkhurst and Appelo 1999) to understand the origin of dissolved constituents in groundwater. PHREEQC uses reported groundwater chemistry to predict mineral saturation indices³ (SI), which are useful indicators of mineral stability, and can be used to infer the presence of reactive aquifer minerals. Considering uncertainties in chemical analyses and thermodynamic data used to compute mineral solubility products, SI values falling within a range of ± 0.5 are interpreted as representing apparent equilibrium between groundwater and that mineral, which implies the mineral likely occurs in the aquifer, and is buffering groundwater composition.

³ As concentrations of dissolved aqueous species that comprise a particular mineral increase, the tendency for that mineral to precipitate out of groundwater is enhanced. This tendency is defined mathematically by a value called the saturation index (SI), which is expressed on a logarithmic scale as the ratio of the concentration of ions in solution to the concentration required for mineral precipitation to occur. SI values greater than zero indicates supersaturation and a tendency for a mineral to precipitate from the groundwater, whereas SI less than zero indicate undersaturation (i.e. a mineral would tend to dissolve into groundwater, if present).

Table 5 presents calculated saturation indices (SIs) for a group of minerals that were selected for their potential to inform on the origin of major ion, redox, and/or isotopic species. All Mound Basin and regional groundwaters are supersaturated with respect to calcite (SI \ge 0). This result is consistent with the reported identification of calcite in regional aquifer sediments (Densmore 1996). Also, CWP-510 and CP-280 are saturated or supersaturated with respect to gypsum (CaSO₄), which is also consistent with its occurrence in regional aquifer sediments (Densmore 1996, as cited by Izbicki et al. 2005). Although the SI of gypsum for groundwater sample MP-240 is slightly less than zero (-0.4), this SI is within a range of ±0.5, and could still represent some interaction with gypsum along the groundwater flow path⁴.

In summary, the origin of dissolved constituents in deeper Mound Basin groundwater (>500 ft.-bgs) is likely similar to other groundwater from adjacent basins. By contrast, shallower Mound Basin groundwater (\leq 500 ft.-bgs) has additionally interacted with gypsum (and potentially other evaporite minerals such as halite) that may not be as abundant in deeper aquifer materials. Gypsum mineral dissolution can explain observed differences in major ion chemistry between shallower groundwater (MP-240, CP-280, and CWP-510) and other Mound Basin and regional groundwater.

3.3 Redox Parameters

The term "redox" is an abbreviation for "reduction-oxidation," which is a chemical reaction that transfers electrons between two redox-sensitive elements. In redox reactions, the net charge (or valence) of one element is increased, while the valence of the other is reduced. Redox reactions in groundwater aquifers are predominantly terminal electron accepting processes (TEAPs), which couple the conversion of redox-sensitive elements from their oxidized to reduced forms with the microbiological oxidation of naturally occurring organic matter⁵. TEAPs occur in a sequence based on metabolic efficiency (i.e. potential energy yield) of the associated redox reaction, with

⁴ The geochemical model PHREEQC was also used for geochemical inverse modeling, which involves a series of mass balance calculations to identify the mass transfer processes (such as specific mineral dissolution reactions) that are most consistent with reported groundwater chemistries. Specifically, inverse modeling was used to identify mineral reactions that potentially explain observed differences in major ion concentrations between shallower (\leq 500 ft.-bgs) and deeper Mound Basin groundwater (>500 ft.-bgs). Although not reported in any tables, it was found that the inverse model could only reproduce groundwater in MP-240, CP-280, and CWP-510 if gypsum dissolution were included (in addition to dissolution/precipitation of other minerals in common with deeper groundwater). Gypsum dissolution is important because it could indicate the presence of soluble salts (evaporites) that affect water quality in the semi-perched (shallow) alluvial aquifer.

⁵ TEAPs, or terminal electron accepting processes, are microbiologically mediated reactions that convert redoxsensitive elements from their oxidized to reduced forms, while simultaneously oxidizing natural organic carbon present in an aquifer. TEAPs are largely driven by molecular hydrogen (H₂), which is derived from the fermentation of natural (or anthropogenic) organic matter. In each TEAP, microorganisms obtain energy by transferring electrons from H₂ to naturally occurring electron acceptors (such as oxygen, nitrate, iron (III), manganese (IV), sulfate, and carbon dioxide). Significantly, each TEAP has a different affinity for H₂ uptake, with microbes that respire using more electrochemically positive electron acceptors (such as dissolved oxygen) able to survive at lower H₂ levels in groundwater. TEAPs occur in a sequence based on metabolic efficiency (i.e. potential energy yield) of the associated redox reaction. Aerobic respiration continues until there is insufficient oxygen. It is followed in sequence by denitrification, manganese reduction, iron reduction, sulfate reduction, and finally, methanogenesis.

aerobic respiration followed by denitrification, manganese reduction, iron reduction, sulfate reduction, and finally, methanogenesis. The predominant TEAPs in groundwater can often be inferred from concentrations of redox-sensitive elements. For example, elevated concentrations of nitrate (>0.5 mg/L), manganese (>0.05 mg/L), iron (>0.1 mg/L), and/or the presence of sulfide indicate nitrate-reducing, manganese-reducing, iron-reducing, and sulfate-reducing conditions, respectively (Jurgens et al. 2009). All TEAPs generate dissolved inorganic carbon (DIC).

Redox conditions in the Mound Basin change from more oxidizing to more-reducing conditions with depth, which is what would be expected from presumably greater groundwater residence times at depth and the occurrence of TEAPs⁶. Evidence for more-oxidized, shallower groundwater includes relatively high nitrate and manganese concentrations at CP-280 and CWP-510, and high manganese concentrations at MP-240 (Table 6). By comparison, evidence for more-reduced, deeper groundwater includes relatively high iron concentrations at CP-780, CP-1280, and MP-1070⁷. Differences in redox conditions with depth are important because they are an additional line-of-evidence that there is a lack of strong interaction between shallower (\leq 500 ft.-bgs) and deeper groundwater (\geq 500 ft.-bgs). Differences are also important because they indicate TEAPs, which potentially affect the interpretation of stable and radiogenic carbon isotope data—the introduction of DIC from natural organic matter can change the δ^{13} C of groundwater and dilution of the DIC pool from aquifer sources requires corrections to reported ¹⁴C ages (Izbicki and Martin 1997).

It is important to note that the source of the high nitrate concentrations at CWP-510 and CP-280 cannot be determined based on data collected in this study. Although nitrate and elevated DOC (which co-occurs with nitrate) are typically associated with surface water and/or irrigation recharge, the very high nitrate values in groundwater in the Mound Basin are potentially incompatible with this source. For example, as discussed above, there is evidence for evaporite mineral interactions, which could include shallow/vadose zone nitrate deposits that have been reported to occur in Southern California (Mansfield and Boardman 1932). Also, as discussed below, age dating indicates groundwater recharge occurred more than 1,000 years ago⁸, which implies groundwater nitrate potentially pre-dates irrigation activities.

 $^{^{6}}$ More-reducing conditions commonly occur along a ground water flow path as organic matter degradation continues, and TEAPs proceed from aerobic respiration using (O₂) to denitrification, manganese reduction, iron reduction, sulfate reduction, and finally, methanogenesis. Importantly, manganese reduction and iron reduction involve the reductive dissolution of manganese and iron-bearing minerals, which results in elevated groundwater iron and manganese concentrations. Subsequent TEAPs involving sulfate reduction generates sulfide, which can be measured in groundwater.

⁷ In addition, Izbicki et al. (2005) found evidence that sulfate-reducing conditions occur at even greater depths (i.e., measurable sulfide was reported in PV2-1437).

⁸ In order to resolve the source of nitrate, additional isotopic and/or groundwater characterization would be required. Analyses that could be performed to determine the source of nitrate, and whether or not shallow groundwater has a more-recent component associated with agricultural use of groundwater, includes compound-specific isotope analysis (CSIA) on ¹⁷O in nitrate, measurement of perchlorate concentrations in groundwater (which could co-occur with

3.4 Trace Ion Concentrations

Conservative ions such as chloride, bromide, and boron can be useful for determining sources of dissolved groundwater constituents because they typically occur at fixed ratios in saline waters such as seawater and oil field production water. For example, Izbicki et al. (2005) used ratios of chloride-to-bromide (Cl/Br), chloride-to-iodide (Cl/I), chlorine-to-barium (Cl/Ba), and chlorine-to-boron (Cl/B) to identify impacts in some deeper groundwater in the Oxnard Plain and Pleasant Valley Basins from oil-field production water. As shown in Figures 7A and 7B, groundwater sample PV2-1437 has similar ion ratios to, and plots near a mixing line with, oil field production water⁹.

Most groundwater in the Mound Basin has similar ion ratios as groundwater from adjacent basins (Figures 7A through 7C), which is consistent with a similar source of dissolved constituents (as discussed above). Although this generalization does not apply to the three shallower samples (MP-240, CP-280, and CWP-510), lines-of-evidence suggest these samples are similarly unimpacted by either seawater intrusion or oil-field production water. For example, MP-240 (which is closest geographically to the ocean) is more depleted in bromide and boron (and iodide, which is non-detect; Table 7) than groundwater that may have mixed with saline waters—this is reflected in low ratios of Cl/Br and Cl/B relative to the mixing lines of Izbicki et al. (2005) (see Figures 7A and 7C, respectively). Also, although CWP-510 and CP-280 plot near potential mixing lines with these saline sources, the primary dissolved anion in these samples is sulfate, which if derived from evaporites, implies a potential similar evaporitic origin for chloride. Finally, it is important to note that the barium-to-chloride ratios are not diagnostic of the source of chloride because all groundwater is supersaturated with respect to barite (BaSO₄) (Table 5)—this implies barium is predominantly a fixed value and the chloride-to-barium ratio would be expected to vary linearly with chloride concentrations, which it does (Figure 7B).

3.5 Stable Isotopes

3.5.1 Oxygen and Hydrogen Isotopes (δ¹⁸O & δD)

Stable oxygen and hydrogen isotope ratios of groundwater are often used to determine recharge sources (e.g., infiltration of local versus orographic precipitation, evaporated surface waters); they can also be used to identify mixing between different water sources. Figure 8A is a water isotope plot showing Mound Basin groundwater samples relative to the global meteoric water line (GMWL). In general, waters that have recharged from areas of higher elevation and/or cooler temperatures are "depleted" in δ^{18} O and δ D and plot at lower values along the GMWL than more

natural nitrates), and supplemental age dating using methods such as sulfur hexafluoride (SF6), chlorofluorocarbons (CFCs), and isotopes of helium.

⁹ The mixing lines shown in the Figures 7A through 7C are based on mixing between seawater or oil-field production water and an initial groundwater composition reported in Izbicki et al. (2005). In fact, mixing lines are very specific to the groundwater endmember selected for presentation. The selected line in the figures is for demonstration purposes.

"enriched" samples. In addition, samples that have undergone significant evaporation generally lie to the right of the line due to isotopic fractionation during the evaporation process¹⁰.

As shown in Figure 8A (and reported in Table 7), Mound Basin groundwater predominantly plots along the GMWL. This result is consistent with groundwater recharge originating from meteoric/precipitation sources. Shallower groundwater in the basin (\leq 500 ft.-bgs) is more isotopically enriched than deeper groundwater (>500 ft.-bgs), which is consistent with recharge for deeper groundwater occurring at relatively higher elevations and/or cooler temperatures¹¹. Finally, intermediate wells in a cluster are more depleted than the deepest wells, which indicates a lack of systematic change in water isotope ratios as a function of depth and is inconsistent with significant connection (and mixing) between aquifers.

As shown in Figure 8B, δ^{18} O and δ D in Mound Basin groundwater is generally within the range of other, regional groundwater; however, Mound Basin groundwater is more isotopically enriched as a whole, with little to no contribution from surface water such as the Santa Clara River in the shallowest wells. This finding that shallower groundwater in the Mound Basin is significantly enriched relative to the Santa Clara River, is different than previous studies on the Oxnard Plain. For example, Izbicki et al. (1996) reported that shallower groundwater is more isotopically depleted than deeper groundwater (due to groundwater recharge from surface water such as the Santa Clara River, which drains the surrounding mountains). It is important to note that the Mound Basin wells in this study are farther from the Santa Clara River and potential surface water sources than the wells evaluated in Izbicki et al. (1996).

3.5.2 <u>Oxygen and Sulfur Isotopes of Sulfate (δ¹⁸O-SO₄ & δ³⁴S-SO₄)</u>

Compound-specific isotope analysis (CSIA) of oxygen and sulfur isotopes in sulfate (δ^{18} O-SO₄ & δ^{34} S-SO₄) is commonly used to identify the source(s) of sulfate in groundwater. This is accomplished by plotting groundwater isotopic ratios of δ^{34} S-SO₄ against either sulfate concentrations or δ^{18} O-SO₄ and comparing the isotopic signatures to potential sources of sulfate. Data is interpreted by assuming that groundwater samples that plot near a particular source potentially contains sulfate derived from that source.

As shown in Figure 9A, marine evaporite minerals containing sulfate (such as gypsum) are isotopically enriched in δ^{34} S-SO₄ relative to sulfate derived either from terrestrial evaporite (gypsum) minerals or the oxidation of sulfides (such as pyrite, FeS₂) (Clark and Fritz 1997; Cook and Herczeg 2000). The "Marine Gypsum Dissolution" line shown in the figure was used by Izbicki et al. (2005) to represent groundwater isotopic compositions expected from sulfate derived from the dissolution of marine gypsum. Similarly, the "Sulfate Reduction" line was used to represent groundwater isotopic compositions expected from reduction of groundwater sulfate to sulfide. As an example of how isotopic signatures can be used, Izbicki et al. (2005) hypothesized

¹⁰ Because there is often some local deviation from the GMWL, a local meteoric water line (LMWL) is sometimes used to define the isotope patterns of local precipitation; however, it is not known if a LMWL has been published for this basin.

¹¹ It is unclear if water isotopes from shallower groundwater samples CWP-510 and CP-280 represent an evaporation component because the shift in these samples from the GMWL may fall along a LMWL, which has not been defined.

that the relative isotopic depletion of δ^{34} S-SO₄ in PV2-1437 was evidence of sulfate reduction and/or mixing with oil-field production water.

Deeper groundwater in the Mound Basin (>500 ft.-bgs) generally clusters between a δ^{34} S-SO₄ ratio of -7 to -8‰ (Figure 9A; Table 7). Although CP-780 is slightly depleted (-5‰) relative to other deeper groundwater, this difference is likely insignificant, given the much larger scatter found in groundwater from adjacent basins (Izbicki et al. 2005). In contrast to this tight clustering of isotopic signatures, shallower Mound Basin groundwater (\leq 500 ft.-bgs) has higher sulfate concentrations and a more depleted δ^{34} S-SO₄ signature.

As shown in Figure 9B, the isotopic composition of δ^{34} S-SO₄ and δ^{18} O-SO₄ in shallower groundwater (\leq 500 ft.-bgs) predominantly lies within the field of terrestrial evaporites, which indicates sulfate in these groundwater samples was predominantly derived from the dissolution of terrestrial gypsum in aquifer sediments. This result is consistent with other lines-of-evidence discussed above, such as gypsum saturation indices at or near zero for groundwater samples MP-240, CP-280, and CWP-510, and the reported presence of gypsum in adjacent groundwater aquifers (Densmore 1996). The origin of sulfate in deeper Mound Basin groundwater (>500 ft.bgs) samples cannot be determined based on the potential source signatures shown in Figure 9B. According to Izbicki et al. (2005), sulfate in most groundwater in adjacent basins originates from the oxidation of sulfide minerals.

3.5.3 <u>Stable Carbon Isotopes (δ¹³C)</u>

Carbon isotopes (δ^{13} C) are used to identify the source(s) of dissolved inorganic carbon in groundwater. As with sulfur and oxygen isotopes of sulfate, this is accomplished by plotting groundwater isotopic ratios of δ^{13} C against either dissolved inorganic carbon (DIC) or dissolved organic carbon (DOC) concentrations and comparing groundwater isotopic signatures to potential sources of carbon. Data is interpreted by assuming that groundwater samples that plot near a particular source potentially contains carbon derived from that source. It has been shown that the primary sources of DIC in regional groundwater include marine carbonates (0‰), dissolved soil gas (-22 to -15‰), oxidized marine organic carbon (-15 to -17‰), and dissolved methane (-55‰) (Clark and Fritz 1997; Izbicki and Martin 1997; Izbicki et al. 2005).

As shown in Figure 10 (and reported in Table 7), most Mound Basin groundwater has a similar δ^{13} C isotopic signature as groundwater from adjacent basins. According to inverse modeling presented in Izbicki and Martin (1997), this isotopic composition can be explained by DIC from organic matter oxidation, which leads to depleted δ^{13} C near -15‰¹².

Groundwater samples MP-240 and CP-280 are enriched in DIC, but further depleted in δ^{13} C. Although these results could be considered evidence of additional oxidation of organic matter (Izbicki and Martin 1997), other factors must be considered based on differences in the geology and geochemistry of shallower groundwater (≤ 500 ft.-bgs). For example, natural mineral

¹² According to Izbicki and Martin (1997), more-depleted isotopic ratios were evidence of interactions with methane.

dissolution in the semi-perched (shallow) alluvial aquifer may have included terrestrial carbonates present as cementing agents¹³ (with different isotopic signatures than deeper, marine carbonates).

In summary, carbon isotopes indicate a similar source of DIC in the Mound Basin as adjacent basins. This likely includes carbon derived from the oxidation of natural organic matter. In shallower groundwater (such as MP-240 and CP-280) there may be an additional contribution of DIC from dissolution of carbonate minerals.

3.6 Age Dating

Age dating was performed using tritium (³H) and carbon-14 (¹⁴C). Tritium is the unstable, radioactive isotope of hydrogen, with a half-life of 12.43 years. Beginning in the 1950s, there was a rapid increase of tritium in the atmosphere due to atmospheric testing of nuclear weapons, which was banned in 1962. The increase and subsequent decline in atmospheric tritium levels produced a spike also called the bomb-peak or bomb-pulse that has been quantified. The short half-life makes tritium a useful isotope for age dating young groundwater. The tritium content of water is measured radiometrically and reported in tritium units (TU). One TU is equal to one ³H¹HO molecule in 10^{18} water (H₂O) molecules. Izbicki et al. (1996) interpreted groundwater with tritium concentrations less than 0.3 TU as being recharged prior to 1952.

Carbon-14 (¹⁴C), also referred to as radiocarbon, is a radioactive isotope of carbon with a halflife of 5,730 years. ¹⁴C is produced by cosmic radiation in the atmosphere and dissolves into atmospheric moisture and surface waters which eventually recharge groundwater. Once in the subsurface and assuming no further input of carbon (which is uncommon in most natural systems), the decay rate of ¹⁴C can be used to calculate the time elapsed since the water entered the subsurface; however, due to all of the external inputs of ¹⁴C that are possible, derivation of age dates by this method often require carefully-considered corrections. Most notably, corrections are usually required in groundwater systems where carbonate minerals such as calcite dissolve, or where organic matter is oxidized, or when sulfate reduction, methanogenesis, or geothermal processes are involved. Analyses of ¹⁴C are typically carried out by accelerator mass spectrometry and reported in units of percent modern carbon (pMC) referenced to 1950 (=100 pMC). The ¹⁴C age is calculated from:

$$t = -\ln\left(\frac{A}{q \cdot A_o}\right)\left(\frac{t_{1/2}}{\ln 2}\right) \tag{1}$$

where t is age, ln is the natural logarithm, A is the measured ¹⁴C content of the sample, A_0 is the initial ¹⁴C content in equilibrium with the atmosphere, q is the dilution factor correction, and $t_{1/2}$ is the half-life of ¹⁴C (5,730 years).

As reported in Table 8, Mound Basin groundwater has very low (in some cases negative) tritium concentrations. This indicates groundwater was recharge prior to 1952, and is consistent

¹³ Geochemical inverse modeling to reproduce δ^{13} C ratios in groundwater could be performed to better understand processes responsible for the depleted isotopic signatures in MP-240 and CP-280; however, this evaluation is beyond the scope of the present study.

with uncorrected ages based on ¹⁴C, which range between 6,295 and 19,202 years. The uncorrected ¹⁴C ages in the Mound Basin are similar to uncorrected ages in adjacent aquifers (Table 8).

Izbicki and Martin (1997) used results of geochemical inverse modeling to provide corrections to the reported ¹⁴C ages in Table 8 due to dilution of the DIC pool from aquifer DIC sources. Uncorrected ages are shown in Figure 11A and follow equation 1. By contrast, corrected ages are significantly younger (see the symbols associated with "Izbicki et al. 1996" in Figure 11B; also, see Table 8). Due to the similarity in groundwater geochemistry between adjacent aquifers and the Mound Basin, a curve-fit was applied to the Izbicki et al. (1996) data and used to calculate corrected groundwater ages in the Mound Basin. For MP-240 and CP-280, an additional dilution factor correction was applied based on the additional DIC found in these samples (see Figure 10).

Corrected groundwater ages in Mound Basin groundwater are predicted to range from 1,111 to 5,367 years (Table 8). Unlike Izbicki et al. (1996), which found systematic increases in age with depth and distance from recharge sources, no similar findings are reported. This is likely due to the "simple" correction used in the present study, which requires refinement. Consequently, a more general conclusion applicable to the data in this study is that groundwater is at least 1,000 years old.

Section 4 Summary and Conclusions

There were four primary objectives of this study. A summary of findings as they apply to these objectives include the following:

- 1. Sources and mechanisms of groundwater recharge: Groundwater is meteoric, as evidenced by stable oxygen and hydrogen isotope ratios of groundwater that largely plot along the GMWL. The relatively depleted δ^{18} O and δ D signatures of deeper groundwater (>500 ft.-bgs) indicates recharge at higher elevation and/or cooler temperatures than shallower groundwater (\leq 500 ft.-bgs).
- 2. **Groundwater age and dynamics:** Groundwater at the sampled wells is more than 1,000 years old. There is uncertainty about the exact age owing to complexities in correcting ¹⁴C ages for dilution by aquifer DIC sources (a more-comprehensive evaluation of stable and radiogenic isotope carbon data to refine age calculations was beyond the scope of this study). Also, tritium activities occur at low levels and do not indicate that there is a recent (post-1950s) recharge component to groundwater.
- 3. Interconnections between aquifers: There appear to be limited interactions vertically between aquifers, regardless of formation. Shallower groundwater (≤500 ft.-bgs) is geochemically- and isotopically distinct (even between CWP-510 and CWP-950, both of which are screened in the Hueneme aquifer). There is also no evidence for interactions between Mound Basin groundwater and deeper, mineralized water. Conditions in the Mound Basin are more-oxidizing and exhibit ion and isotopic ratios that are dissimilar to groundwater that has been impacted by deep, oil-field production water.
- 4. Interaction between surface water and groundwater: There is no evidence for significant interactions between shallower groundwater (\leq 500 ft.-bgs) and the Santa Clara River. In fact, δ^{18} O and δ D signatures of shallower groundwater are distinctly different than the Santa Clara River. There is also no significant evidence for interactions between shallower groundwater and seawater, as the ionic composition of groundwater is inconsistent with a seawater source.

Unresolved issues in this study include the source of the high nitrate concentrations in CP-280 and CWP-510. Although nitrate and DOC are elevated in shallower groundwater, which is consistent with an agricultural origin, an alternative explanation is that nitrate is derived from nitrate deposits that may occur in semi-perched (shallow) alluvial aquifers in Southern California. For example, there is major ion and isotopic evidence for interactions between shallower groundwater (\leq 500 ft.-bgs) and other evaporites such as gypsum. CSIA on ¹⁷O in nitrate, measurements of perchlorate concentrations in groundwater (which could co-occur with natural nitrates), and supplemental age dating using sulfur hexafluoride (SF6), chlorofluorocarbons (CFCs), and isotopes of helium could help resolve whether or not shallower groundwater is being impacted by groundwater used for irrigation.

Section 5 References

- Clark, I., and P. Fritz. 1997. Environmental Isotopes in Hydrology. CRC Press, Boca Raton, FL. 328 pp.
- Cook, P.G. and A.L. Herczeg. 2000. Environmental Tracers in Hydrology. Kluwer Academic Publishers, Boston, MA. 529 pp.
- Densmore, J.N. 1996. Lithologic and ground-water data for monitoring wells in the Santa Clara-Calleguas ground-water basin, Ventura County, California. US Geological Survey Open-File Report 96-120.
- Hem, J.D. 1985. Study and interpretation of the chemical characteristics of natural water. U.S. Geological Survey Water-Supply Paper 2254. 263 pp.
- Izbicki, J. A, A.H. Christensen, M.W. Newhouse, and G.R. Aiken. 2005. Inorganic, isotopic, and organic composition of high-chloride water from wells in a coastal southern California aquifer. Appl Geochem. 20: 1496–1517.
- Izbicki, J. A, P. Martin, Jill N. Densmore, and D.A. Clark. 1995. Water-quality data for the Santa Clara-Calleguas hydrologic unit, Ventura County, California, October 1989 through December 1993. US Geological Survey Open-File Report 95-315.
- Izbicki, J.A. 1996. Source, movement, and age of groundwater in a coastal California aquifer. US Geological Survey Fact-Sheet FS-126-96.
- Izbicki, J.A., and P. Martin. 1997. Use of isotopic data to evaluate recharge and geologic controls on the movement of ground water in Las Posas Valley, Ventura County, California. US Geological Survey Water-Resources Investigations Report 97-4035.
- Jurgens, B.C., P.B. McMahon, F.H. Chapelle, and S.M. Eberts. 2009, An Excel® workbook for identifying redox processes in ground water: U.S. Geological Survey Open-File Report 2009–1004. 8 p. Available at <u>http://pubs.usgs.gov/of/2009/1004/</u>.
- Mansfield, G.R., and L. Boardman .1932. Nitrate deposits of the United States. US Geological Survey Bulletin 838.
- Parkhurst, D.L. and C.A.J. Appelo. 1999. User's guide to PHREEQC (Version 2)—A computer program for speciation, batch-reaction, one-dimensional transport, and inverse geochemical calculations. U.S. Geological Survey Water Resources Investigations Report 99–4259.
- Puls, R.W., and M.J. Barcelona. 1996. Low-flow (minimal drawdown) ground-water sampling procedures. U.S. Environmental Protection Agency. EPA/540/S-95/504.
- S.S. Papadopulos & Associates (SSP&A). 2019. Recommendations for groundwater sampling and analysis, Mound Basin Groundwater Sustainability Agency water quality and isotope study. May 10, 2019.

- United States Geological Survey (USGS). 2019. National Water Information System (2019) Available online at: <u>https://waterdata.usgs.gov/nwis</u>. Accessed December 2019.
- United Water Conservation District (UWCD). 2012. Hydrogeologic assessment of the Mound Basin. United Water Conservation District Open-File Report 2012-001. June 11, 2012 update.
- United Water Conservation District (UWCD). 2018. Ventura regional groundwater flow model and updated hydrogeologic conceptual model: Oxnard Plain, Oxnard Forebay, Pleasant Valley, West Las Posas, and Mound Groundwater Basins. United Water Conservation District Open-File Report 2018-02. July.

FIGURES

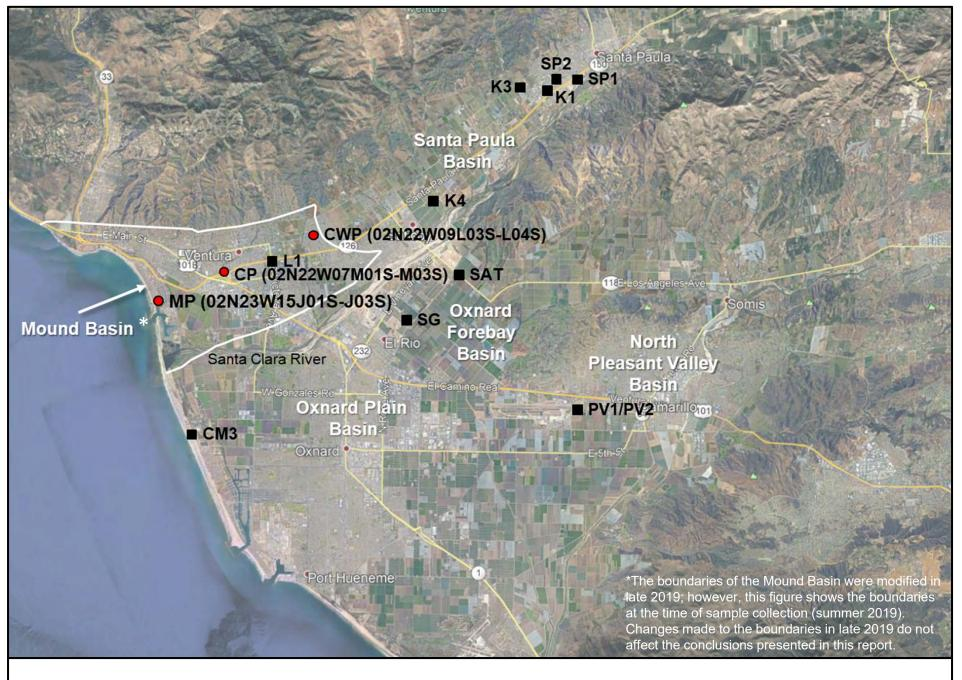


Figure 1. Location map showing the Mound Basin wells sampled for this study and supplemental wells in adjacent basins used for comparison.

Hydrostatigraphic Unit	Layer	Aquifer System	Formation	Age	
Semi-perched (shallow) alluvial aquifer (rarely used for water supply)	1	Shallow		Holocene to Recen	
Fine-grained Pleistocene deposits (abut or interfinger with Oxnard Aquifer along southern boundary of	2			Holocene and late Pleistocene	
	3		Unnamed		
Mound Basin)	4		alluvium		
Mugu Aquifer	5				
Mugu – Hueneme aquitard	6				
Hueneme Aquifer	7	Lower Aquifer	San Pedro	Late Pleistocen	
Hueneme – Fox Canyon aquitard	8	System	System Formation	Formation	
Fox Canyon Aquifer – main	9				
Fox Canyon upper-basal aquitard	10				
Fox Canyon Aquifer – basal (low hydraulic conductivity in Mound Basin)	11				

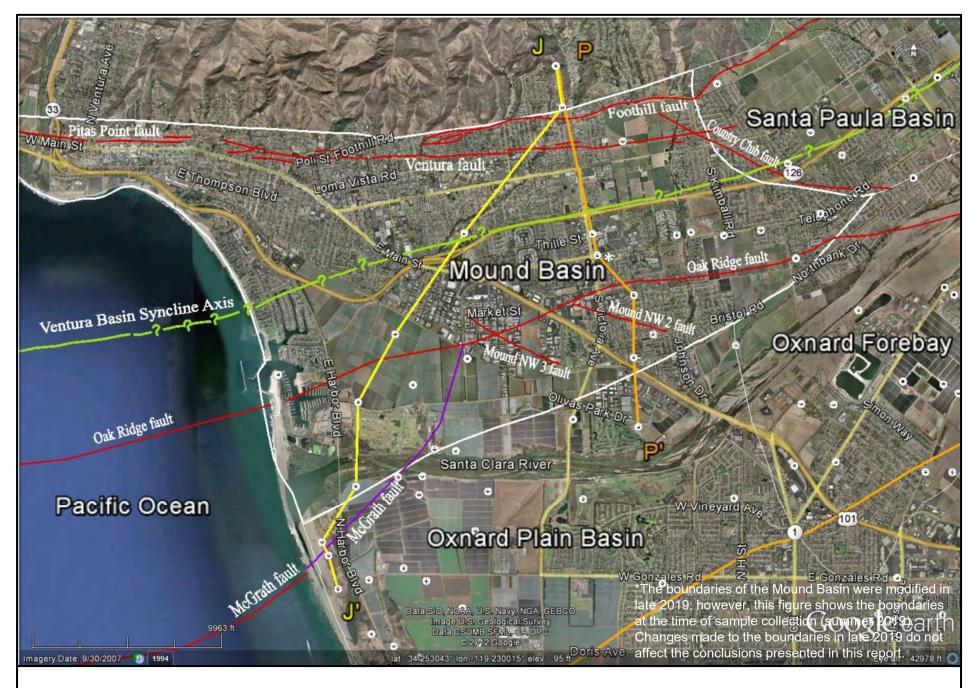
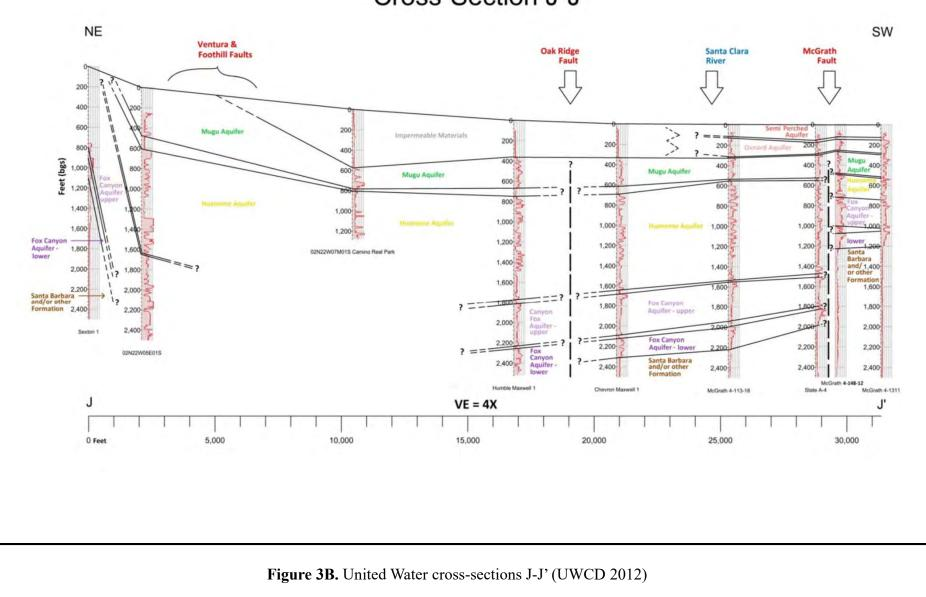
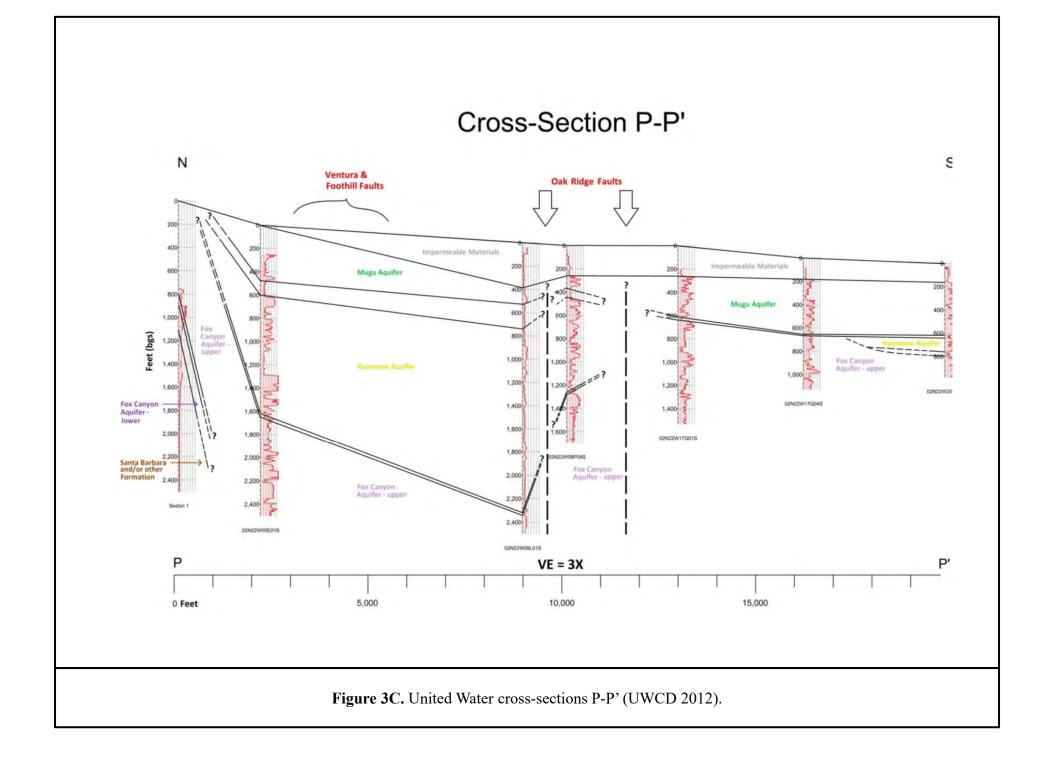
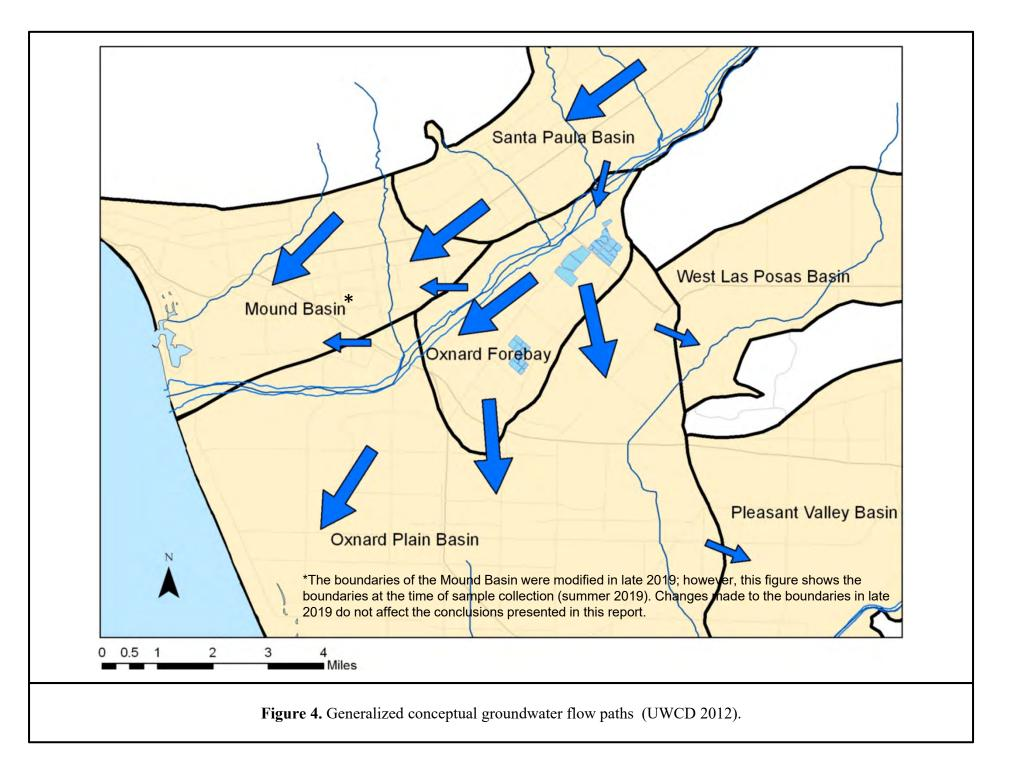


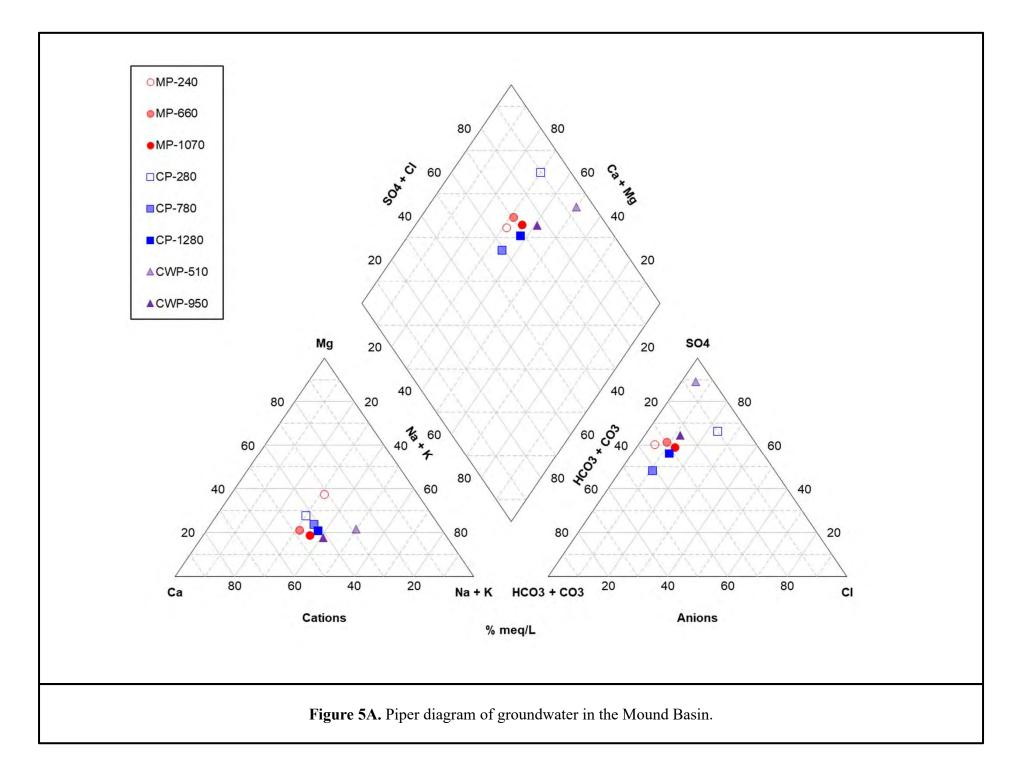
Figure 3A. Location map for United Water cross-sections J-J' and P-P' (UWCD 2012).

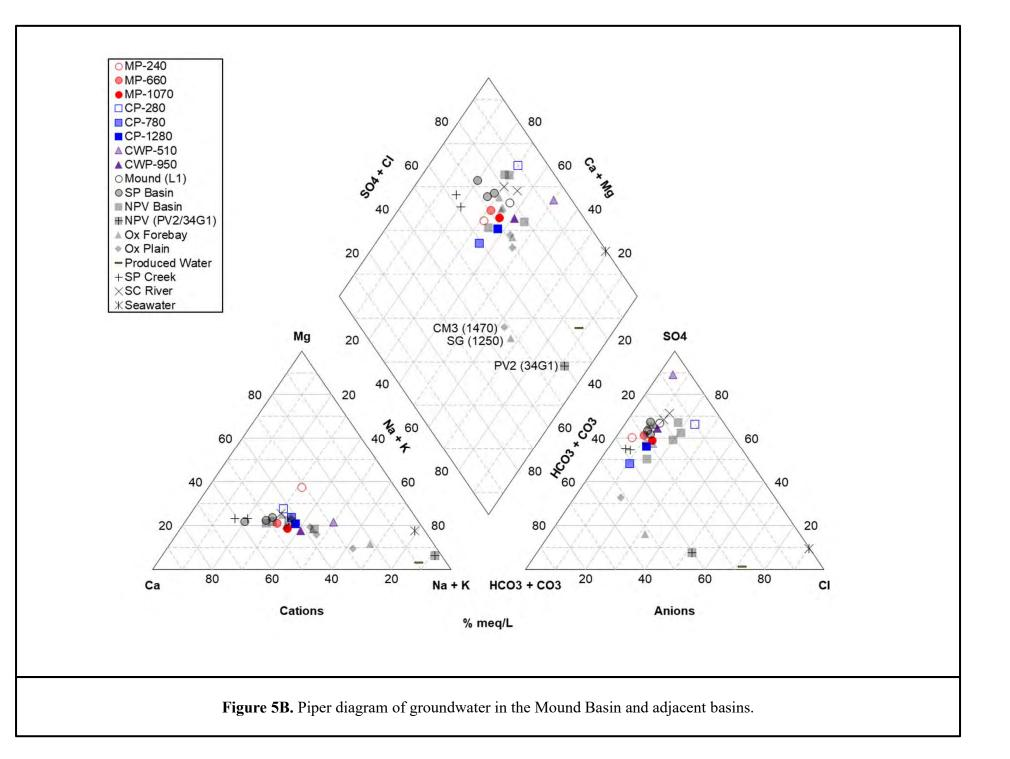
Cross-Section J-J'

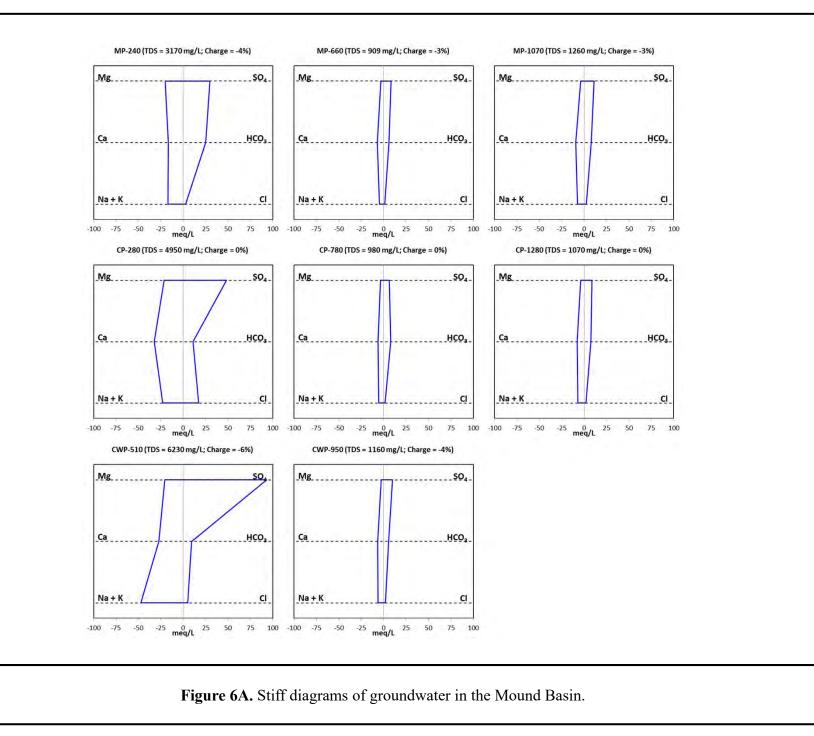












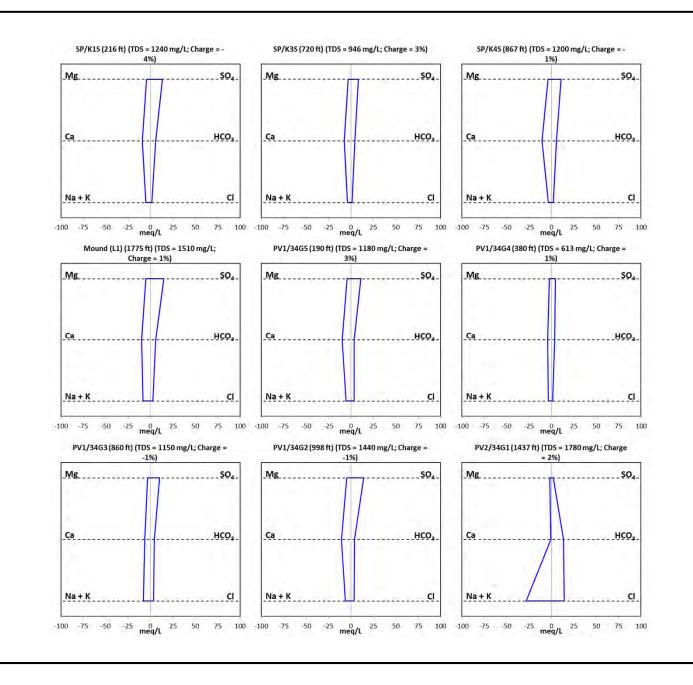
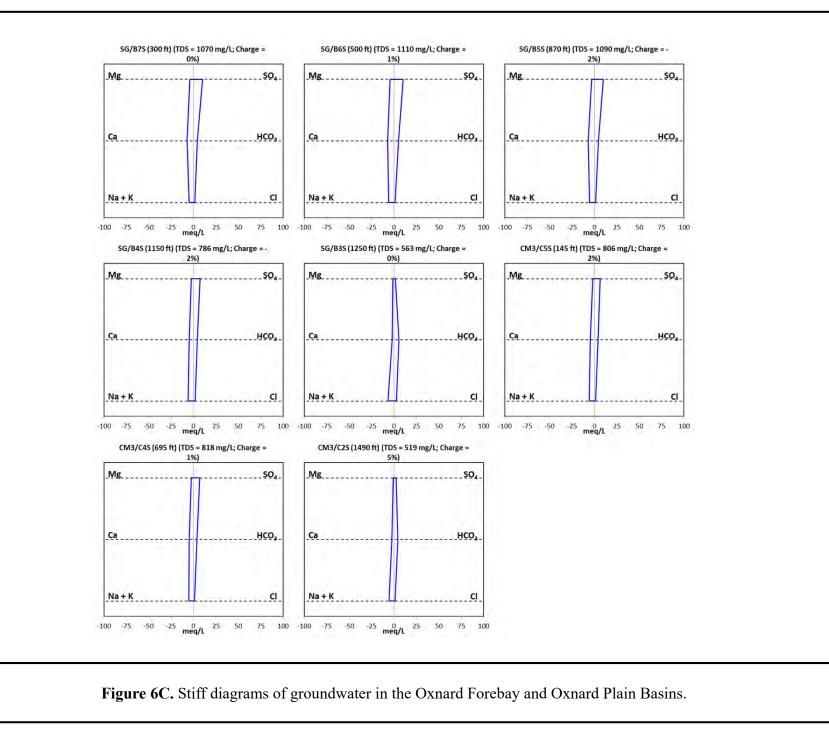


Figure 6B. Stiff diagrams of groundwater in the Santa Paula, Mound, and Pleasant Valley Basins.



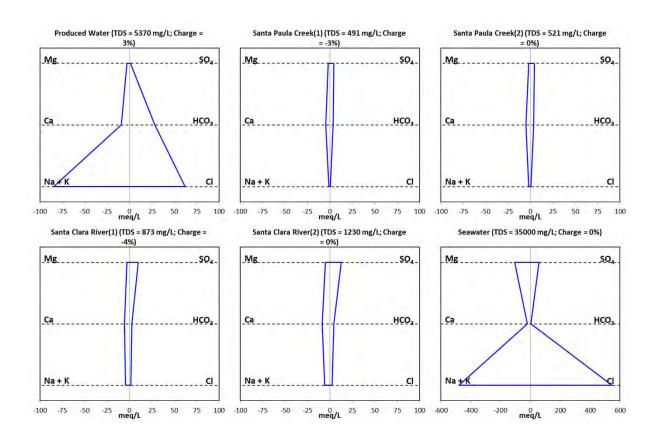
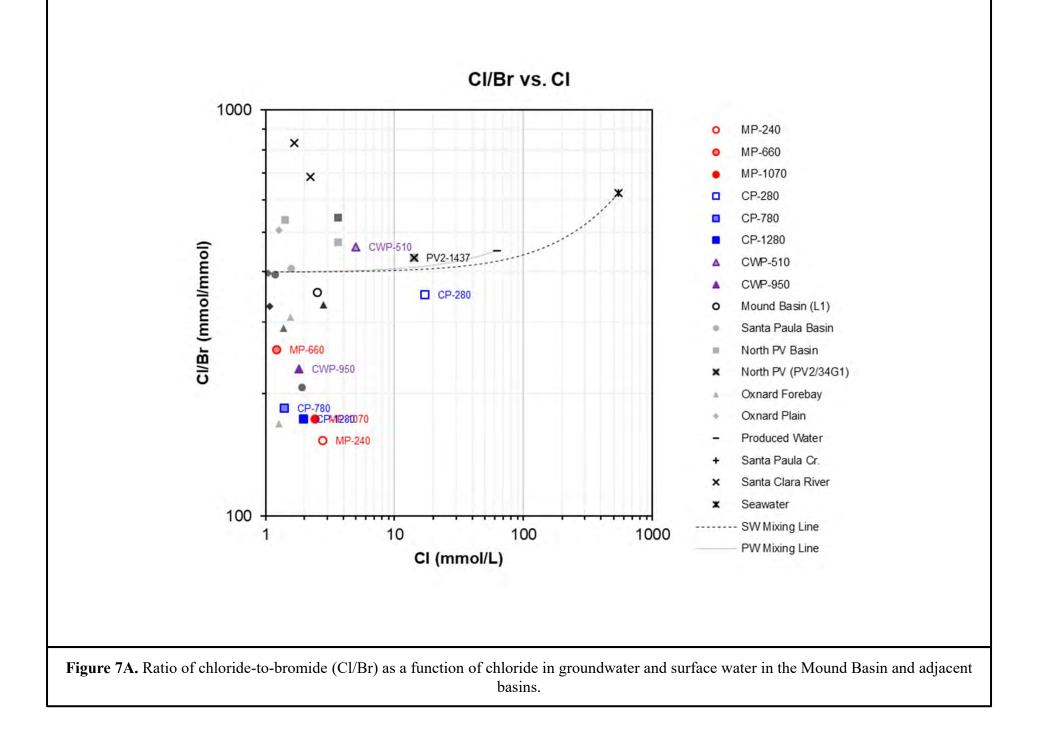
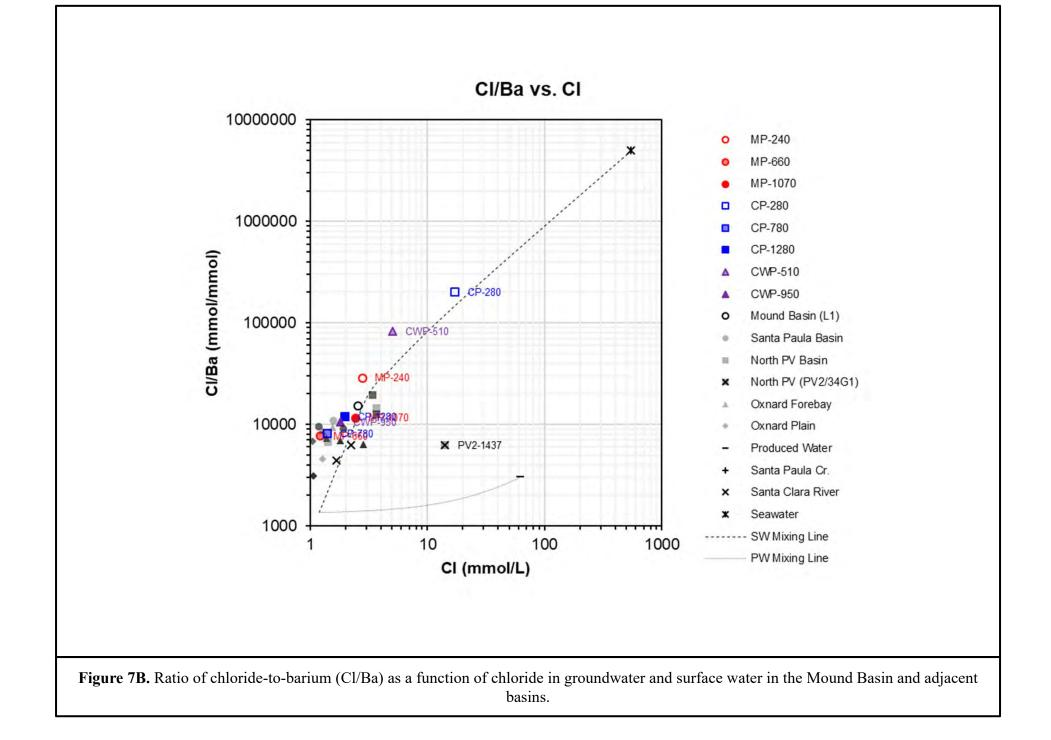
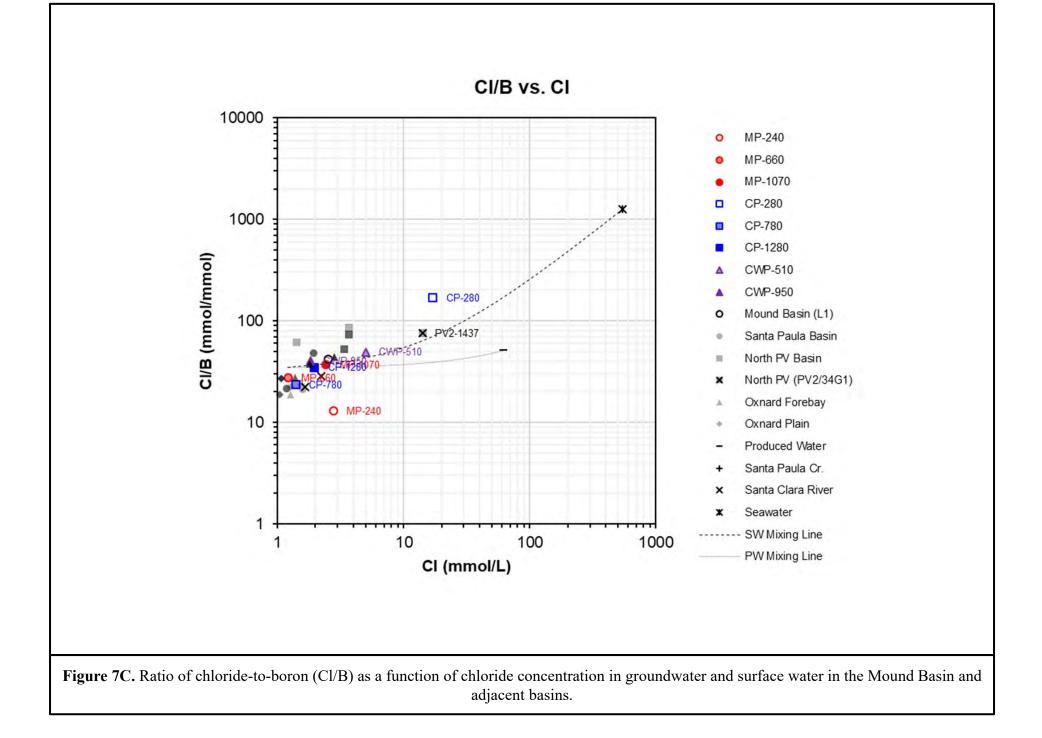
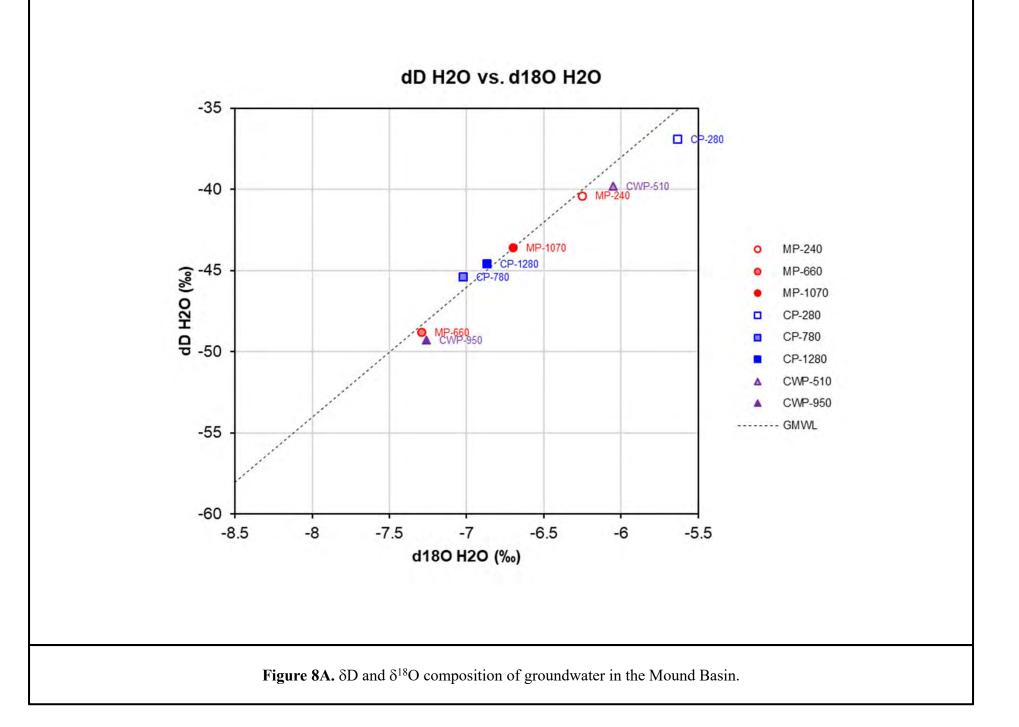


Figure 6D. Stiff diagrams of potential sources of dissolved constituents in the Mound Basin.









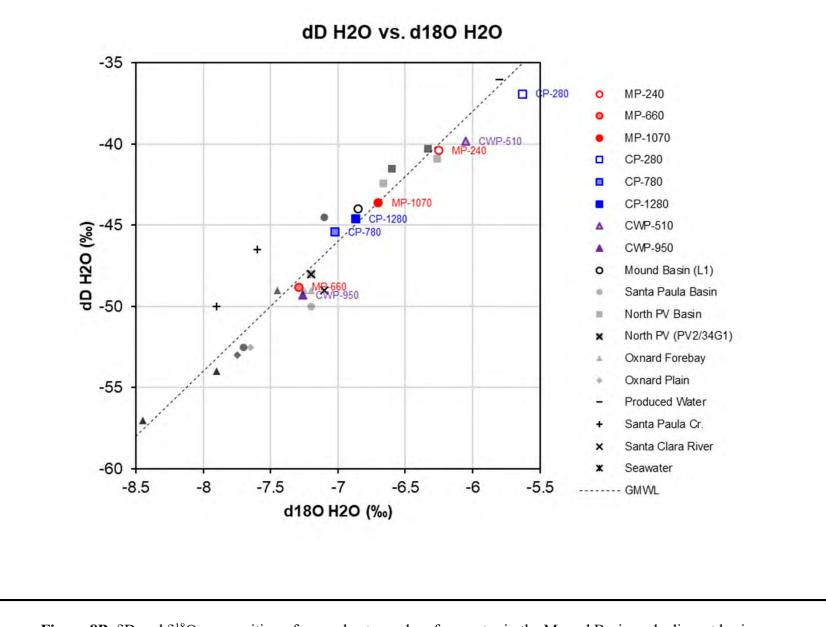


Figure 8B. δD and $\delta^{18}O$ composition of groundwater and surface water in the Mound Basin and adjacent basins.

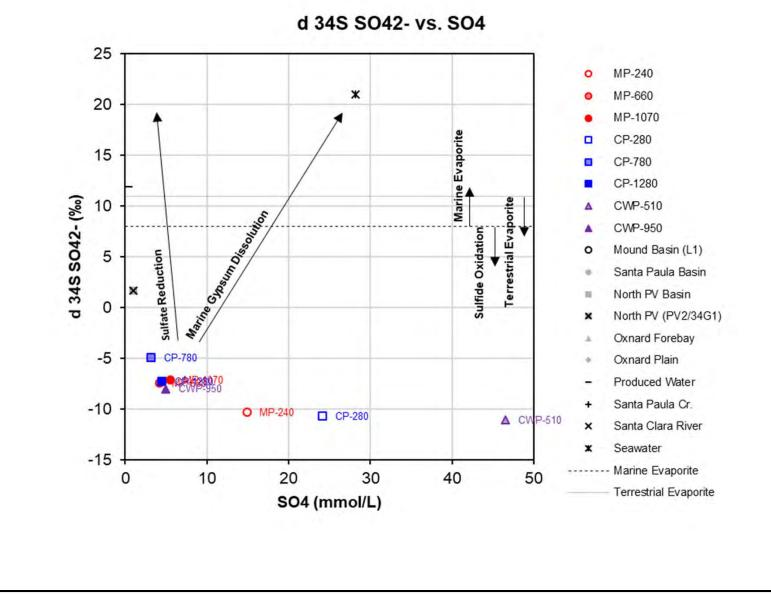


Figure 9A. δ^{34} S-SO₄ as a function of sulfate (SO₄⁻²) concentration in groundwater and surface water in the Mound Basin and adjacent basins.

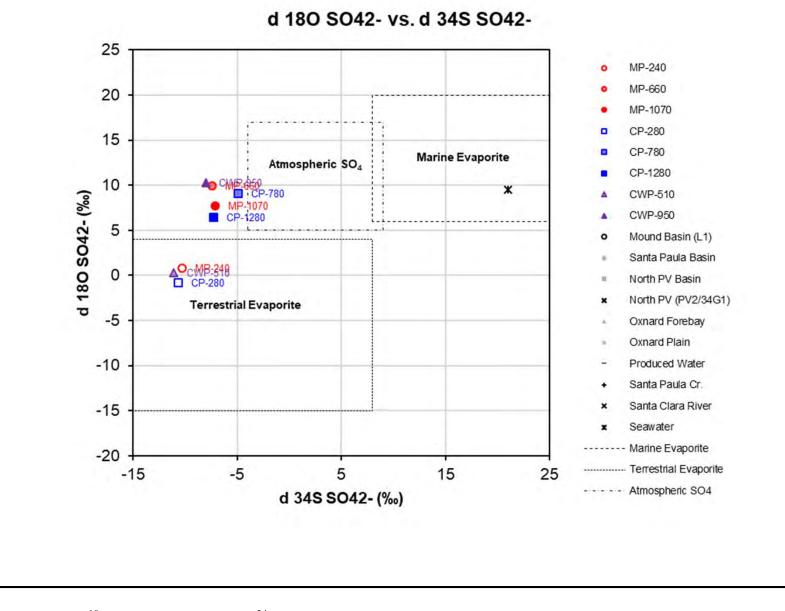
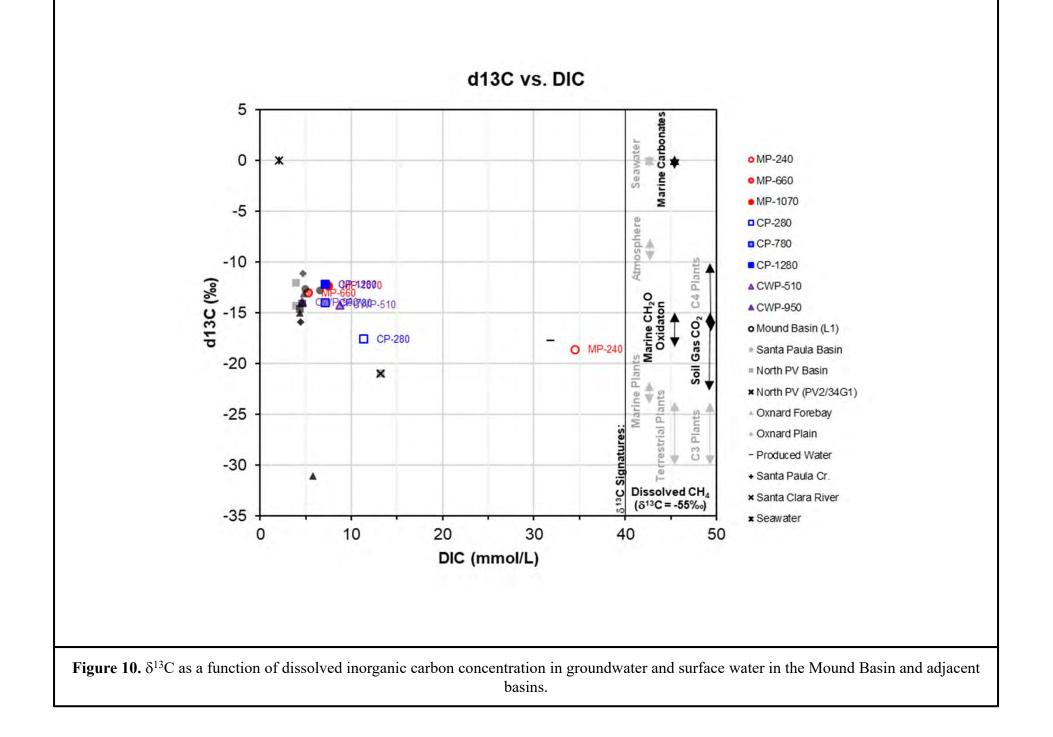


Figure 9B. δ^{18} O-SO₄ as a function of δ^{34} S-SO₄ in groundwater and surface water in the Mound Basin and adjacent basins.



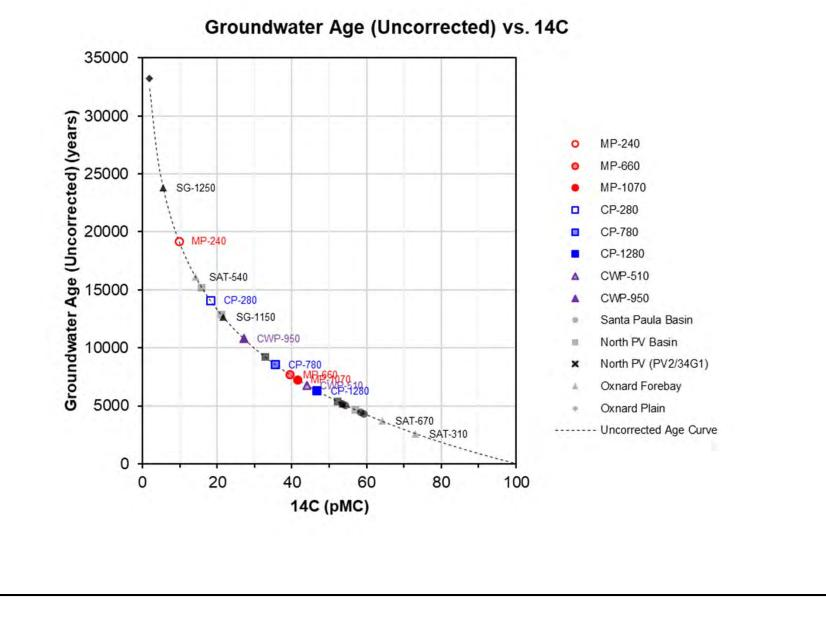
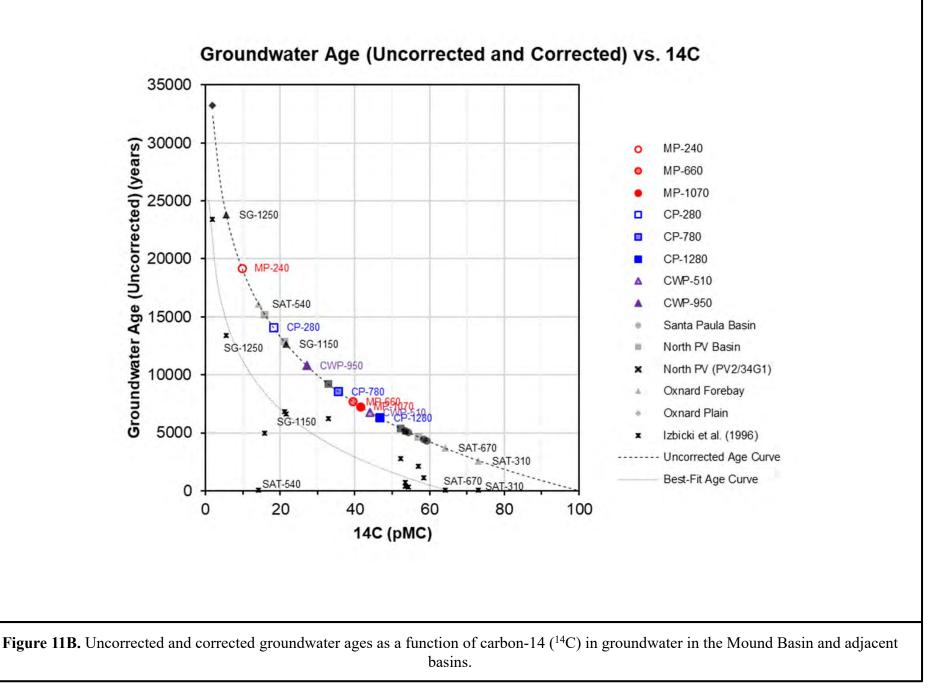


Figure 11A. Uncorrected groundwater ages as a function of carbon-14 (¹⁴C) in groundwater in the Mound Basin and adjacent basins.



TABLES

Table 1. Description of Mound Basin Groundwater Samples and Other Samples Used for Comparison

Location	Well ID	Sample Description	Sample Name ¹	Min Depth (ftbgs)	Max Depth (ftbgs)	Date Sampled ²
Marina Park	02N23W15J03S	Semi-Perched	MP-240	170	240	7/30/2019
Marina Park	02N23W15J03S	Semi-Perched	MP-240	170	240	8/8/2019
Marina Park	02N23W15J02S	Mugu Aquifer	MP-660	480	660	7/30/2019
Marina Park	02N23W15J01S	Hueneme Aquifer	MP-1070	970	1070	7/30/2019
Marina Park	02N23W15J01S	Hueneme Aquifer	MP-1070 (DUP)	970	1070	7/30/2019
Camino Real Park	02N22W07M03S	Semi-Perched	CP-280	210	280	8/8/2019
Camino Real Park	02N22W07M02S	Mugu Aquifer	CP-780	710	780	7/31/2019
Camino Real Park	02N22W07M01S	Hueneme Aquifer	CP-1280	1200	1280	8/1/2019
Kimball Park	02N22W09L04S	Hueneme Aquifer	CWP-510	480	510	7/29/2019
Kimball Park	02N22W09L03S	Hueneme Aquifer	CWP-950	890	950	7/29/2019
Kimball Park	02N22W09L03S	Hueneme Aquifer	CWP-950	890	950	8/8/2019
Santa Paula Basin	003N021W16K001S	K1	K1-216	NR	216	8/27/1991
Santa Paula Basin	003N021W16K003S	K3	K3-720	NR	720	6/9/1992
Santa Paula Basin	003N022W36K004S	K4	K4-867	NR	867	6/10/1992
Santa Paula Basin	003N021W15G001S	SP1	SP1-680	660	680	6/14/1994
Santa Paula Basin	003N021W16H005S	SP2	SP2-550	530	550	6/16/1994
Mound Basin	002N022W08L001S	L1	L1-1775	NR	1775	7/23/1991
Pleasant Valley	002N021W34G005S	PV1	PV1-190	170	190	8/19/1993
Pleasant Valley	002N021W34G004S	PV1	PV1-380	360	380	8/18/1993
Pleasant Valley	002N021W34G003S	PV1	PV1-860	800	860	8/17/1993
Pleasant Valley	002N021W34G002S	PV1	PV1-998	938	998	8/17/1993
Pleasant Valley	002N021W34G001S	PV2	PV2-1437	403	1437	8/1/2002
Oxnard Forebay	002N022W23B007S	SG	SG-300	260	300	12/5/1990
Oxnard Forebay	002N022W23B006S	SG	SG-500	460	500	12/5/1990
Oxnard Forebay	002N022W23B005S	SG	SG-870	830	870	12/5/1990
Oxnard Forebay	002N022W23B004S	SG	SG-1150	1110	1150	11/28/1990
Oxnard Forebay	002N022W23B003S	SG	SG-1250	1210	1250	11/28/1990
Oxnard Forebay	002N022W23B003S	SG	SG-1250	1210	1250	11/28/1990
Oxnard Forebay	002N021W07L005S	SAT	SAT-310	270	310	11/27/1990
Oxnard Forebay	002N021W07L004S	SAT	SAT-540	500	540	11/28/1990
Oxnard Forebay	002N021W07L003S	SAT	SAT-670	640	670	11/27/1990
Oxnard Plain	001N023W01C005S	CM3	CM3-145	120	145	12/4/1990
Oxnard Plain	001N023W01C004S	CM3	CM3-695	630	695	12/4/1990
Oxnard Plain	001N023W01C002S	CM3	CM3-1490	1470	1490	12/4/1990
Oxnard Plain	001N021W-6	Produced Water	Produced Water			11/12/1992
Santa Paula Basin	11113500	Santa Paula Creek	Santa Paula Creek			4/28/1992
Santa Paula Basin	11113500	Santa Paula Creek	Santa Paula Creek			9/1/1992
Santa Paula Basin	3.41742E+14	Santa Clara River	Santa Clara River			2/28/1991
Santa Paula Basin	3.41742E+14	Santa Clara River	Santa Clara River			8/31/1992
Other	Seawater	Seawater	Seawater			

Footnotes: 1) MP-1070 (DUP) is a duplicate sample collected for quality control.

Parameter Type	Parameter Data Objective	Parameter
General	Characterize Groundwater	Conductivity
Geochemical	Geochemistry	Dissolved Oxygen
Parameter		ORP
		рН
		Temperature
	Characterize Groundwater Redox	Dissolved Organic Carbon
		Iron
		Manganese
		Sulfide
Major Ion Tracer	Evaluate Sources of TDS	Total Dissolved Solids
		Calcium
		Magnesium
		Potassium
		Sodium
		Alkalinity (TIC) - Total, Bicarbonate, Carbonate
		Sulfate
		Chloride
	Evaluate Sources of Carbonate	Isotopes of Dissolved Inorganic Carbon (DIC) (δ13C)
	Evaluate Sources of Chloride	Barium
		Boron
		Bromide
		lodide
	Evaluate Sources of Sulfate	Isotopes of Sulfate (δ 34S-SO ₄ and δ 18O-SO ₄)
	Evaluate Agricultural Sources	Nitrate-N
		Nitrite-N
Groundwater	Evaluate Recharge Sources	Isotopes of Water (δ 18O and δ D)
Tracer	Estimate Groundwater/ Recharge	Carbon-14
	Age	Tritium

Table 2. Geochemical and Isotopic Testing Objectives and Parameters

					Field Par	ameters		
		Date	Temperature	Cond.	DO	ORP	Turbidity	рН
Location	Sample Name ¹	Sampled ²	degC	uS/cm	mg/L	mV	NTU	s.u.
Marina Park	MP-240	7/30/2019	16.8	3096	0.94	-30	1	6.65
Marina Park	MP-240	8/8/2019	18.6	2330			Clear	6.44
Marina Park	MP-660	7/30/2019	19.1	1180	6	-37.7	3	7.39
Marina Park	MP-1070	7/30/2019	17.3	2207	0.85	-143	1	7.1
Marina Park	MP-1070 (DUP)	7/30/2019						
Camino Real Park	CP-280	8/8/2019	19.93	6003	10.9	90.2	2	6.82
Camino Real Park	CP-780	7/31/2019	19.9	1240	5.3	-30.1	3	7.29
Camino Real Park	CP-1280	8/1/2019	16.9	1924	0.77	-138	5	7.09
Kimball Park	CWP-510	7/29/2019	19.3	6220	4.6	7.1	3	7.1
Kimball Park	CWP-950	7/29/2019	19.4	2153	1.08	-135	2	7.31
Kimball Park	CWP-950	8/8/2019	20.05	1474	7.3	159.3	1	7.5
Santa Paula Basin	K1-216	8/27/1991	19	1490				7.3
Santa Paula Basin	K3-720	6/9/1992	18.5	1300				7.2
Santa Paula Basin	K4-867	6/10/1992	19	1610				7.2
Mound Basin	L1-1775	7/23/1991	19.5	1960				7.4
Pleasant Valley	PV1-190	8/19/1993	21	1720				7.3
Pleasant Valley	PV1-380	8/18/1993	21	921				7.7
Pleasant Valley	PV1-860	8/17/1993	22.5	1630				7.5
Pleasant Valley	PV1-998	8/17/1993	23.5	1880				7.3
Pleasant Valley	PV2-1437	8/1/2002	_	3010				8.2
Oxnard Forebay	SG-300	12/5/1990	18.4	1490				7.4
Oxnard Forebay	SG-500	12/5/1990	17.5	1490				7.6
Oxnard Forebay	SG-870	12/5/1990	17.5	1450				8
Oxnard Forebay	SG-1150	11/28/1990	17.5	1160	0.4			8.1
Oxnard Forebay	SG-1250	11/28/1990	19	945	0.2			7.8
Oxnard Plain	CM3-145	12/4/1990	18	1200	0.7			8.4
Oxnard Plain	CM3-695	12/4/1990	18.5	1210	< 0.2			7.9
Oxnard Plain	CM3-1490	12/4/1990	19	830	< 0.2			8.1
Oxnard Plain	Produced Water	11/12/1992	>50	9000				7.1
Other	Santa Paula Creek	4/28/1992	20.5	693				8.4
Other	Santa Paula Creek	9/1/1992	23	775				8.6
Other	Santa Clara River	2/28/1991	13	1240				8.3
Other	Santa Clara River	8/31/1992	28	1730				
Other	Seawater							8.22

Table 3. Summary of Field Parameters for Groundwater Samples

OtherSeawater--------Footnotes: 1) MP-1070 (DUP) is a duplicate sample collected for quality control.
2) MP-240 (7/30/2019) and CWP-950 (7/29/2019) were resampled; The original July samples are reported for comparison.

Table 4. Summary of Analytical Data for Groundwater and Surface Water Samples

			Ge	neral			Cations		
		Date	рН	TDS	Barium	Calcium	Magnesium	Potassium	Sodium
Location	Sample Name ¹	Sampled ²	s.u.	mg/L	mg/L	mg/L	mg/L	mg/L	mg/L
Marina Park	MP-240	7/30/2019	6.89	3290	0.0131	366	241	18.8	374
Marina Park	MP-240	8/8/2019	7.03	3170	0.0133	336	244	19.4	376
Marina Park	MP-660	7/30/2019	7.66	909	0.0217	139	37.1	5.08	101
Marina Park	MP-1070	7/30/2019	7.59	1260	0.0288	185	45.9	5.46	164
Marina Park	MP-1070 (DUP)	7/30/2019	7.67	1300	0.0281	183	46.6	5.45	166
Camino Real Park	CP-280	8/8/2019	7.22	4950	0.0117	646	257	28	510
Camino Real Park	CP-780	7/31/2019	7.53	980	0.0239	129	44.8	5.31	121
Camino Real Park	CP-1280	8/1/2019	7.63	1070	0.0228	153	46	4.58	156
Kimball Park	CWP-510	7/29/2019	7.53	6230	0.0083	542	249	13.7	1080
Kimball Park	CWP-950	7/29/2019	7.93	1010					
Kimball Park	CWP-950	8/8/2019	7.68	1160	0.0236	131	33.5	5.24	145
Santa Paula Basin	K1-216	8/27/1991	7.5	1240	0.02	180	54	3.8	120
Santa Paula Basin	K3-720	6/9/1992	7.4	946	0.017	150	40	4.2	89
Santa Paula Basin	K4-867	6/10/1992	7.4	1200	0.029	210	48	3.9	80
Mound Basin	L1-1775	7/23/1991	7.7	1510	0.023	200	62	6	190
Pleasant Valley	PV1-190	8/19/1993	7.8	1180	0.035	200	50	4.4	120
Pleasant Valley	PV1-380	8/18/1993	8	613	0.029	86	27	3.7	76
Pleasant Valley	PV1-860	8/17/1993	8	1150	0.024	130	40	4.9	180
Pleasant Valley	PV1-998	8/17/1993	7.4	1440	0.04	210	57	5.1	140
Pleasant Valley	PV2-1437	8/1/2002		1780	0.31	14	23	16	640
Oxnard Forebay	SG-300	12/5/1990	7.7	1070	0.023	140	48	4.9	110
Oxnard Forebay	SG-500	12/5/1990	7.7	1110	0.02	140	50	4.9	130
Oxnard Forebay	SG-870	12/5/1990	8	1090	0.026	140	38	4.7	120
Oxnard Forebay	SG-1150	11/28/1990	8	786	0.036	97	29	5.6	130
Oxnard Forebay	SG-1250	11/28/1990	7.9	563	0.061	42	14	4.4	150
Oxnard Plain	CM3-145	12/4/1990	8.1	806	0.038	92	24	5.8	130
Oxnard Plain	CM3-695	12/4/1990	7.9	818	0.021	93	29	4.9	120
Oxnard Plain	CM3-1490	12/4/1990	8	519	0.047	48	9.9	3.6	120
Oxnard Plain	Produced Water	11/12/1992		5370	2.8	180	35	74	1900
Other	Santa Paula Creek	4/28/1992		491	0.044	95	22	1.2	28
Other	Santa Paula Creek	9/1/1992		521	0.045	97	24	1.6	39
Other	Santa Clara River	2/28/1991		873	0.052	110	34	9.3	100
Other	Santa Clara River	8/31/1992		1230	0.049	170	60	6.9	130
Other	Seawater			35000	0.015	411	1290	399	10760

Footnotes: 1) MP-1070 (DUP) is a duplicate sample collected for quality control. 2) MP-240 (7/30/2019) and CWP-950 (7/29/2019) were resampled; The original July samples are reported for comparison.

Table 4. Summary of Analytical Data for Groundwater and Surface Water Samples

				Anions		Tracers				
		Date	Alkalinity	Chloride	Sulfate	Boron	Bromide	lodide		
Location	Sample Name ¹	Sampled ²	mg/L CaCO3	mg/L	mg/L	mg/L	mg/L	mg/L		
Marina Park	MP-240	7/30/2019	1010	96.8	1530	2.47	1.59			
Marina Park	MP-240	8/8/2019	1030	98.7	1430	2.31	1.45	<0.25		
Marina Park	MP-660	7/30/2019	244	43.3	400	0.48	0.38	<0.25		
Marina Park	MP-1070	7/30/2019	323	86.2	531	0.709	1.12	<0.25		
Marina Park	MP-1070 (DUP)	7/30/2019	319	86.1	532	0.656	1.12			
Camino Real Park	CP-280	8/8/2019	450	607	2320	1.09	3.9	<0.25		
Camino Real Park	CP-780	7/31/2019	326	49.8	302	0.642	0.61	<0.25		
Camino Real Park	CP-1280	8/1/2019	304	69.8	427	0.611	0.91	<0.25		
Kimball Park	CWP-510	7/29/2019	385	178	4470	1.1	0.87	<0.25		
Kimball Park	CWP-950	7/29/2019	218	65.2	486		0.63			
Kimball Park	CWP-950	8/8/2019	220	64.4	474	0.489	0.63	<0.25		
Santa Paula Basin	K1-216	8/27/1991	290	56	630	0.81	0.31	0.023		
Santa Paula Basin	K3-720	6/9/1992	220	42	400	0.59	0.24	0.038		
Santa Paula Basin	K4-867	6/10/1992	290	68	520	0.43	0.74	0.16		
Mound Basin	L1-1775	7/23/1991	290	90	710	0.66	0.57	0.11		
Pleasant Valley	PV1-190	8/19/1993	180	130	530	0.46	0.62	0.005		
Pleasant Valley	PV1-380	8/18/1993	190	50	220	0.25	0.21	0.052		
Pleasant Valley	PV1-860	8/17/1993	220	120	490	0.7	0.26	0.038		
Pleasant Valley	PV1-998	8/17/1993	200	130	690	0.54	0.54	0.039		
Pleasant Valley	PV2-1437	8/1/2002	669	500	100	2	2.6	0.79		
Oxnard Forebay	SG-300	12/5/1990	220	55	480	0.68	0.4	0.013		
Oxnard Forebay	SG-500	12/5/1990	250	45	500	0.73	0.6	0.016		
Oxnard Forebay	SG-870	12/5/1990	230	49	480	0.54	0.38	0.064		
Oxnard Forebay	SG-1150	11/28/1990	220	64	350	0.52	0.1	0.15		
Oxnard Forebay	SG-1250	11/28/1990	280	100	68	0.69	0.68	0.23		
Oxnard Plain	CM3-145	12/4/1990	210	45	310	0.61	0.2	0.047		
Oxnard Plain	CM3-695	12/4/1990	200	37	340	0.6	0.21	0.033		
Oxnard Plain	CM3-1490	12/4/1990	220	38	110	0.43	0.26	0.063		
Oxnard Plain	Produced Water	11/12/1992	1410	2200	47	13	11	4.8		
Other	Santa Paula Creek	4/28/1992	175	21	200	0.11	0.1	0.009		
Other	Santa Paula Creek	9/1/1992	188	17	210	0.16	0.16	0.018		
Other	Santa Clara River	2/28/1991	131	59	460	0.8	0.16	0.038		
Other	Santa Clara River	8/31/1992	221	79	610	0.84	0.26	0.033		
Other	Seawater		116	19350	2710	4.7	69.7			

Footnotes: 1) MP-1070 (DUP) is a duplicate sample collected for quality control. 2) MP-240 (7/30/2019) and CWP-950 (7/29/2019) were resampled; The original July samples are reported for comparison.

							Saturati	on Index ³				
		Date					Pyro-		Rhodo-			
Location	Sample Name ¹	Sampled ²	CO2(g)	Calcite	Gypsum	Barite	lusite	Bixbyite	chrosite	Fe(OH)3	Goethite	Siderite
Marina Park	MP-240	7/30/2019	-0.5	0.1	-0.4	0.3	-15.7	-16.7	-0.2	-0.4	2.4	-1.3
Marina Park	MP-240	8/8/2019										
Marina Park	MP-660	7/30/2019	-2.0	0.3	-1.0	0.4	-13.3	-13.4	-0.9	3.0	5.8	-0.3
Marina Park	MP-1070	7/30/2019	-1.6	0.2	-0.8	0.6	-17.8	-18.2	-0.6	0.4	3.1	-0.4
Marina Park	MP-1070 (DUP)	7/30/2019										
Camino Real Park	CP-280	8/8/2019	-1.2	0.4	0.0	0.4	-10.1	-10.4	-0.3			
Camino Real Park	CP-780	7/31/2019	-1.8	0.3	-1.1	0.2	-12.9	-12.7	-0.4	2.9	5.7	-0.2
Camino Real Park	CP-1280	8/1/2019	-1.6	0.1	-0.9	0.4	-17.9	-18.4	-0.8	0.5	3.1	-0.4
Kimball Park	CWP-510	7/29/2019	-1.6	0.4	0.1	0.5	-12.6	-13.1	-0.8	-100.0	-100.0	-100.0
Kimball Park	CWP-950	7/29/2019										
Kimball Park	CWP-950	8/8/2019	-2.1	0.4	-0.9	0.4	-5.8	-5.6	-0.7	4.5	7.3	-2.4
Santa Paula Basin	K1-216	8/27/1991	-1.8	0.4	-0.7	0.4	-11.4	-11.9	-1.1			
Santa Paula Basin	K3-720	6/9/1992	-1.8	0.1	-0.9	0.2	-11.4	-11.6	-0.8	1.3	4.0	-2.9
Santa Paula Basin	K4-867	6/10/1992	-1.7	0.3	-0.7	0.5	-11.5	-11.8	-0.9	3.6	6.4	-0.4
Mound Basin	L1-1775	7/23/1991	-1.9	0.5	-0.7	0.5	-10.2	-9.8	-0.3	3.9	6.7	-0.5
Pleasant Valley	PV1-190	8/19/1993	-2.0	0.2	-0.8	0.6	-12.7	-14.7	-2.9			
Pleasant Valley	PV1-380	8/18/1993	-2.4	0.4	-1.3	0.3	-9.8	-9.7	-1.1			
Pleasant Valley	PV1-860	8/17/1993	-2.1	0.4	-0.9	0.4	-10.1	-10.1	-1.0	3.6	6.5	-1.1
Pleasant Valley	PV1-998	8/17/1993	-2.0	0.3	-0.7	0.7	-10.9	-11.4	-1.3			
Pleasant Valley	PV2-1437	8/1/2002	-2.4	0.5	-2.6	0.8	-8.2	-7.6	-0.7			
Oxnard Forebay	SG-300	12/5/1990	-1.6	0.7	-0.9	0.4	-12.3	-13.8	-1.8	1.8	4.6	-2.2
Oxnard Forebay	SG-500	12/5/1990	-2.2	0.5	-0.9	0.4	-11.5	-12.5	-2.0	2.5	5.2	-2.4
Oxnard Forebay	SG-870	12/5/1990	-2.6	0.9	-0.9	0.5	-8.6	-7.5	-0.3	4.1	6.8	-1.6
Oxnard Forebay	SG-1150	11/28/1990	-2.8	0.8	-1.1	0.6	-8.4	-7.2	-0.4	2.9	5.6	-3.0
Oxnard Forebay	SG-1250	11/28/1990	-2.3	0.4	-2.1	0.2	-9.7	-9.4	-0.9	3.3	6.0	-2.0
Oxnard Plain	CM3-145	12/4/1990	-3.0	1.1	-1.2	0.6	-7.1	-5.4	0.0	2.7	5.4	-3.8
Oxnard Plain	CM3-695	12/4/1990	-2.5	0.6	-1.2	0.3	-9.0	-8.2	-0.5	4.0	6.7	-1.5
Oxnard Plain	CM3-1490	12/4/1990	-2.7	0.6	-1.8	0.3	-8.3	-7.2	-0.5	3.9	6.6	-2.0
Oxnard Plain	Produced Water	11/12/1992	-1.0	0.8	-2.1	1.0	-10.8	-10.9	-0.1	2.2	5.2	-0.9
Other	Santa Paula Creek	4/28/1992	-3.2	1.1	-1.3	0.4	-7.7	-6.8	-1.1	2.7	5.5	-4.0
Other	Santa Paula Creek	9/1/1992	-3.3	1.3	-1.3	0.4	-6.9	-5.8	-1.2	2.4	5.3	-4.7
Other	Santa Clara River	2/28/1991	-3.2	0.7	-1.0	0.9	-8.5	-7.4	-0.7	3.2	5.8	-3.4
Other	Santa Clara River	8/31/1992	-2.9	1.3	-0.8	0.7	-7.0	-5.9	-1.0	2.3	5.4	-4.0
Other	Seawater		-3.5	0.7	-0.8	-0.3	-1.0	-2.4	-3.8	2.1	5.1	-9.1

Footnotes: 1) MP-1070 (DUP) is a duplicate sample collected for quality control.

2) MP-240 (7/30/2019) and CWP-950 (7/29/2019) were resampled; The original July samples are reported for comparison.

3) "--" indicates incomplete data to calculate saturation index. For example, MP-240 (8/8/2019) is missing dissolved oxygen.

					Redox In	dicator		
		Date	DOC	Iron	Manganese	Nitrate	Nitrite	Sulfide
Location	Sample Name ¹	Sampled ²	mg/L	mg/L	mg/L	mg/L as N	mg/L as N	mg/L
Marina Park	MP-240	7/30/2019	4.86	0.725	2.22	<0.1	<0.1	<0.05
Marina Park	MP-240	8/8/2019	5.31	0.688	2.22	<0.1	<0.1	<0.05
Marina Park	MP-660	7/30/2019	<0.5	1.15	0.108	<0.1	<0.1	<0.05
Marina Park	MP-1070	7/30/2019	1.24	1.61	0.354	<0.1	<0.1	<0.05
Marina Park	MP-1070 (DUP)	7/30/2019	1.13	1.59	0.354	<0.1	<0.1	<0.05
Camino Real Park	CP-280	8/8/2019	4.91	<0.021	1.72	53.4	0.6	<0.05
Camino Real Park	CP-780	7/31/2019	1.29	1.47	0.307	<0.1	<0.1	<0.05
Camino Real Park	CP-1280	8/1/2019	0.72	1.63	0.248	<0.1	<0.1	<0.05
Kimball Park	CWP-510	7/29/2019	2.47	<0.021	0.45	25.6	<0.1	<0.05
Kimball Park	CWP-950	7/29/2019				<0.1	<0.1	<0.05
Kimball Park	CWP-950	8/8/2019	0.85	0.538	0.163	<0.1	<0.1	<0.05
Santa Paula Basin	K1-216	8/27/1991		< 0.003	0.086	0.74	< 0.010	
Santa Paula Basin	K3-720	6/9/1992		0.005	0.23	1	< 0.010	
Santa Paula Basin	K4-867	6/10/1992		1.3	0.18	< 0.050	< 0.010	
Mound Basin	L1-1775	7/23/1991		0.78	0.47	2.98	0.02	
Pleasant Valley	PV1-190	8/19/1993		<0.003	0.002	15	< 0.010	
Pleasant Valley	PV1-380	8/18/1993		<0.003	0.035		0.01	
Pleasant Valley	PV1-860	8/17/1993		0.18	0.082	< 0.050	< 0.010	
Pleasant Valley	PV1-998	8/17/1993		<0.003	0.064	0.78	0.13	
Pleasant Valley	PV2-1437	8/1/2002	7.9	<0.03	<0.005	<0.05		4
Oxnard Forebay	SG-300	12/5/1990		0.011	0.006	3.1	< 0.010	
Oxnard Forebay	SG-500	12/5/1990		0.01	0.007	4.28	0.02	
Oxnard Forebay	SG-870	12/5/1990		0.15	0.17	< 0.100	< 0.010	
Oxnard Forebay	SG-1150	11/28/1990		0.009	0.11	< 0.100	< 0.010	
Oxnard Forebay	SG-1250	11/28/1990		0.028	0.039	< 0.100	< 0.010	
Oxnard Plain	CM3-145	12/4/1990		0.008	0.13	< 0.100	< 0.010	
Oxnard Plain	CM3-695	12/4/1990		0.13	0.1	< 0.090	0.01	
Oxnard Plain	CM3-1490	12/4/1990		0.085	0.071	< 0.100	< 0.010	
Oxnard Plain	Produced Water	11/12/1992		0.28	0.37	<0.05		
Other	Santa Paula Creek	4/28/1992		0.007	0.012	0.5		
Other	Santa Paula Creek	9/1/1992		0.005	0.007	0.13		
Other	Santa Clara River	2/28/1991		0.023	0.065	2.8		
Other	Santa Clara River	8/31/1992		0.003	0.018	3.1		
Other	Seawater			0.002	0.0002	0.001 - 0.45		

Table 6. Summary of Redox-Sensitive Analyte Concentrations in Groundwater and Surface Water Samples

Footnotes: 1) MP-1070 (DUP) is a duplicate sample collected for quality control.

Table 7. Summary of Ion and Isotope Ratios in Groundwater and Surface Water Samples

				Ion Tracers			St	able Isoto	pes	
								d 18O		
		Date	Boron	Bromide	lodide	d180 H2O	dD H2O	SO42-	d 34S SO42	d13C DIC
Location	Sample Name ¹	Sampled ²	mg/L	mg/L	mg/L	‰	‰	‰	‰	‰
Marina Park	MP-240	7/30/2019	2.47	1.59						
Marina Park	MP-240	8/8/2019	2.31	1.45	<0.25	-6.25	-40.4	0.8	-10.3	-18.6
Marina Park	MP-660	7/30/2019	0.48	0.38	<0.25	-7.29	-48.8	9.9	-7.4	-13
Marina Park	MP-1070	7/30/2019	0.709	1.12	<0.25	-6.7	-43.6	7.7	-7.1	-12.3
Marina Park	MP-1070 (DUP)	7/30/2019	0.656	1.12						
Camino Real Park	CP-280	8/8/2019	1.09	3.9	<0.25	-5.63	-36.9	-0.8	-10.7	-17.6
Camino Real Park	CP-780	7/31/2019	0.642	0.61	<0.25	-7.02	-45.4	9.1	-4.9	-14
Camino Real Park	CP-1280	8/1/2019	0.611	0.91	<0.25	-6.87	-44.6	6.4	-7.3	-12.2
Kimball Park	CWP-510	7/29/2019	1.1	0.87	<0.25	-6.05	-39.8	0.3	-11.1	-14.2
Kimball Park	CWP-950	7/29/2019		0.63						
Kimball Park	CWP-950	8/8/2019	0.489	0.63	<0.25	-7.26	-49.3	10.3	-8	-13.9
Santa Paula Basin	K1-216	8/27/1991	0.81	0.31	0.023	-7.2	-50			
Santa Paula Basin	K3-720	6/9/1992	0.59	0.24	0.038	-7.7	-52.5			-12.6
Santa Paula Basin	K4-867	6/10/1992	0.43	0.74	0.16	-7.1	-44.5			-12.8
Mound Basin	L1-1775	7/23/1991	0.66	0.57	0.11	-6.85	-44			
Pleasant Valley	PV1-190	8/19/1993	0.46	0.62	0.005	-6.26	-40.9			-14.3
Pleasant Valley	PV1-380	8/18/1993	0.25	0.21	0.052	-6.66	-42.4			-12
Pleasant Valley	PV1-860	8/17/1993	0.7	0.26	0.038	-6.6	-41.5			-14.1
Pleasant Valley	PV1-998	8/17/1993	0.54	0.54	0.039	-6.33	-40.3			-14.6
Pleasant Valley	PV2-1437	8/1/2002	2	2.6	0.79	-7.2	-48		1.7	-21
Oxnard Forebay	SG-300	12/5/1990	0.68	0.4	0.013	-7.2	-49			
Oxnard Forebay	SG-500	12/5/1990	0.73	0.6	0.016	-7.25	-49			
Oxnard Forebay	SG-870	12/5/1990	0.54	0.38	0.064	-7.45	-49			-13.1
Oxnard Forebay	SG-1150	11/28/1990	0.52	0.1	0.15	-7.9	-54			-15
Oxnard Forebay	SG-1250	11/28/1990	0.69	0.68	0.23	-8.45	-57			-31.1
Oxnard Plain	CM3-145	12/4/1990	0.61	0.2	0.047	-7.65	-52.5			
Oxnard Plain	CM3-695	12/4/1990	0.6	0.21	0.033	-7.75	-53			-11.1
Oxnard Plain	CM3-1490	12/4/1990	0.43	0.26	0.063	-8.85	-62.5			-15.9
Oxnard Plain	Produced Water	11/12/1992	13	11	4.8	-5.8	-36		11.9	-17.7
Other	Santa Paula Creek	4/28/1992	0.11	0.1	0.009	-7.9	-50			
Other	Santa Paula Creek	9/1/1992	0.16	0.16	0.018	-7.6	-46.5			
Other	Santa Clara River	2/28/1991	0.8	0.16	0.038	-13.6	-98.5			
Other	Santa Clara River	8/31/1992	0.84	0.26	0.033	-7.1	-49			
Other	Seawater		4.7	69.7		0.5	14	9.5	21	1E-12

Footnotes: 1) MP-1070 (DUP) is a duplicate sample collected for quality control.

			Stab	le and Radi	ogenic Isote	opes	Estimat	ted Groundwat	er Ages
								Corrected Age	
					14C Std.		Uncorrected	(Izbicki et al.	Corrected Age
		Date	d13C DIC	14C DIC	Dev.	Tritium	Age	1996)	(This Study)
Location	Sample Name ¹	Sampled ²	‰	рМС	рМС	TU	years	years	years
Marina Park	MP-240	7/30/2019							
Marina Park	MP-240	8/8/2019	-18.6	9.8	0.1	-0.25	19202		1111
Marina Park	MP-660	7/30/2019	-13	39.5	0.1	0.03	7679		3037
Marina Park	MP-1070	7/30/2019	-12.3	41.6	0.2	-0.05	7251		2727
Marina Park	MP-1070 (DUP)	7/30/2019							
Camino Real Park	CP-280	8/8/2019	-17.6	18.2	0.1	-0.12	14085		5367
Camino Real Park	CP-780	7/31/2019	-14	35.5	0.1	-0.04	8562		3677
Camino Real Park	CP-1280	8/1/2019	-12.2	46.7	0.2	-0.03	6295		2035
Kimball Park	CWP-510	7/29/2019	-14.2	44.1	0.2	0.04	6768		2378
Kimball Park	CWP-950	7/29/2019							
Kimball Park	CWP-950	8/8/2019	-13.9	27.1	0.1	0.01	10794		5293
Santa Paula Basin	K3-720	6/9/1992	-12.6	59.3		0.9	4320		
Santa Paula Basin	K4-867	6/10/1992	-12.8	58.4			4446	1100	
Santa Paula Basin	SP1-680	6/14/1994	-13.4	54.3			5048	300	
Santa Paula Basin	SP2-550	6/16/1994	-13.1	53.4			5186	400	
Pleasant Valley	PV1-190	8/19/1993	-14.3	56.9			4662	2100	
Pleasant Valley	PV1-436	8/19/1993	-14.5	15.9			15202	5000	
Pleasant Valley	PV1-380	8/18/1993	-12	21.1			12863	6800	
Pleasant Valley	PV1-860	8/17/1993	-14.1	52.3			5358	2800	
Pleasant Valley	PV1-998	8/17/1993	-14.6	32.9			9190	6200	
Oxnard Forebay	SG-870	12/5/1990	-13.1	53.5			5171	700	
Oxnard Forebay	SG-1150	11/28/1990	-15	21.6		0.1	12669	6600	
Oxnard Forebay	SG-1250	11/28/1990	-31.1	5.6		0.2	23829	13400	
Oxnard Forebay	SAT-310	11/27/1990	-13.3	73.1		5.6	2590	<50	
Oxnard Forebay	SAT-540	11/28/1990	-14.4	14.2		8.1	16137	<50	
Oxnard Forebay	SAT-670	11/27/1990	-11.1	64.1		6	3677	<50	
Oxnard Plain	CM3-1490	12/4/1990	-15.9	1.8		0.1	33212	23400	

Footnotes: 1) MP-1070 (DUP) is a duplicate sample collected for quality control.

Appendix A

Field Sampling Forms

al Maria Maria Salara

										ECTION F		18	100		
LOCATION	Project N	umber:					tion ID:				Date: 07	131/19	17		
	Project N	ame: Unite	6 mound	Basn		LUCA		P-780			Recorded				
EQUIPMENT	SUCCESSION STREET		1 Geoslope												Sector State
EQUIPIVIENT	PID:		1 Osnorabe				Equipment いっン	:				nt Decon:			and a part of a subscript
		14				102 (I-102					Hots	1	Shed Weakling and same set of		
	Casing ID	(in) 2_			AND INTERNET OF CONTRACT, AND	Water Co	lumn (ft):			TAmbiont	PID (ppm):				
WELL INFO: 50	Unit Casir	ng Volume (gal/lin ft)	11.2		Well Volu					PID (ppm): PID (ppm	1.			
	Initial Dep	oth to Wate	r (ft): 182.4	68		Screen Int	terval (ft TO	C): -1	<u>م</u>		ondition of				
	l otal Wel	l Depth (ft):	~780			Pump De	oth (ft TOC)	: 745'		Remarks:		wen.			
	I Cardina JD	1. A								<u>T</u>					Upper contractor in
CASING INFO	Casing ID		1.011		1	1.5	2	3	4	5	6	8	10	12	10
		ig Volume (gal/lin ft):		0.09	0.09	0.16	0.37	0.65	1.02	1.47	2.6	4.08	5.87	16 10.44
	1	<u> </u>	T T		in the second								1		
DATE	Time (24 hr)	Water Level (ft TOC)	t Drawdown (ft)	Volume Removed (gal)	Pump Rate (gpm)	рН	Conductiv ity (mS/cm)	Redox Potential	Turbidity (NTU)	DO (%)	Temp C)	(Salinity	Remark	s (odor, cla	rity, etc)
07/31/19	1331	183.00	0.12	5.5	5 0	7.29	1.27	360	6	9.6	20.6	0.64			
	1404	183.04	0.16	11.2		7.31	1.25	•25. . 8	6	6.9	200	0.62	Clear		
	1407	183.04		11.6		7.30	1.24	-26.2	4	6.9	20.0	0.62	(50	Jeen Vol)	
	1410	183.01	-	12.0		7.29	1.2.4	-28.3	3	63					
	1413	183.01	-	D					1		19,9	0.62			
¥	<u> </u>	100,04	<u> </u>	12.4		7.29	1.2.4	-30.)	3	6.3	19.9	0.62			
······		<u> </u>													
															•
														···	
	L	L	L			<u> </u>									
SAMPLE IN	#(s) / Time	(c)	N1 1-									·····	L		
		\ ³ /	Number	of Contain	ers/ Volum	ne/ Type	Pres	serv.	Filter	(Y/N)	Pump o	or Bailer	Р	arameter(s)
CP-780C	1415			······											
										·····					
													·		
												,			

LOCATION	Project Nu Project Na		1007	ATER		Locat	tion ID: 📿	P-17	20		Date: 9-1-19					
		r	<u>IEV n</u> Novano	BASI			<u></u>		-00	nilan martinita in cur anna an anna a	Recorded	By: TR				
EQUIPMENT	Water Lev PID:	el: Dre	HAM		<u>N</u>	Sampling	Equipment:	STIL	~~ ~~		Equipmen	it Decon: H	0752	~		
Sceeon Well INFO:	Initial Dep	(in) ∯ Volume (£ th to Water Depth (ft):	· (ft):	12.8 75.45		Pump-Dep	me (gal): erval (ft TO oth (ft TOC):			Well Head	ID (ppm): PID (ppm) ondition of	<u>~</u>				
CASING INFO	Casing ID (Unit Casing	in) g Volume (g	gal/lin ft):		1 0.09	1.5 0.09	€ 2 0.16	3 0.37	4	5	6 1.47	8 2.6	10 4.08	12	16	
					1					1 1.02	<u> </u>		4.08	5.87	10.44	
DATE	Time (24 hr)	Water Level (ft TOC)	(#)	Removed	Pump Rate (gpm) p		Conductiv ity (mS/cm)	Redox Potential	Turbidity (NTU)	DO (%)	Temp (C)	Salinity	Remark	s (odor, cla	rity, etc)	
	- 6	eg,	NF	reg	6	2 0	735	2	40	0 ml	[m]	2				
0325		175.87	0.22	- 5	400	7.14	1.955	120	5	1.59	16.9	1.00	Non	~		
5915		175,87		10	400	7.10	1938		4	1	16.9	5.99	~~~	<i>.</i>		
2940			9.22	. –		7.16	1929		Ý	0.79	16.9	0,99	······			
2943		17.5.37			6	7.9	10725	-137	4	シフフ	16,9	1.00				
0946		175.9-	0.22	13.1	~	7.007	1924	-138	5	0.77	16.9	1.00				
<i>۴</i>								` 								
											·					

SAMPLE ID#(s) / Time(s)	Number of Containers/ Volume/ Type	Preserv.	Filter (Y/N)	Pump or Bailer	Parameter(s)
0947					
0947					

LO	CATION	Project Nu Project Na						Locat	tion ID:	1D-510			Date: 07						
		<u></u>	<u></u>					<u>I</u>	<u></u>	M-210			Recorded By: AntwoPhyn						
EQI	UIPMENT	Water Lev PID:	rel: Durham	Geoslope.	1537-118				Equipment: STいつン				Equipmer Hot-s	nt Decon:					
		<u>.</u>						<u> </u>	<u> </u>				1 7073	<u> </u>					
WE	ELL INFO:	Initial Dep	g Volume (g	gal/lin ft) r (ft): 191.2	<u>4.8 -{5crc.</u> 9	~ Uol	5						PID (ppm): I PID (ppm ondition of						
		T- · ·																	
CAS	ING INFO	Casing ID Unit Casin	(in) g Volume (g	gal/lin ft):		1 0.0		1.5 0.09	2 0.16	3 0.37	4 0.65	5 1.02	6 1.47	8	10 4.08	12 5.87	16 10.44		
														1 2:0	1 4.00	0/	10.44		
	DATE	Time (24 hr)	Water Level (ft TOC)	Drawdown (ft)	Volume Removed (gal)	Pum Rat (gpn	e	рН	Conductiv ity (mS/cm)	Redox Potential	Turbidity (NTU)	DO (%)	Temp C)	(Salinity	Remark	s (odor, cla	urity, etc)		
076	9/19	7101	191.54	0.25	1.8	400		ר', וס	6.36	R1.5	41	7.3	19.1	3.48	Earcer Vol	L- Clev-			
		CEGI	191.54		5.1	1		7.10	630	182.0	6	L.L	19.2	3.45					
		EZCI	191.54	-	5.4			7.09	6.29	182.4	6	4.0	19.2	3.44					
J		1056	191.54		5.7	1		7.10	6.22	1826	3	4.6	19.3	3,42					
												······································							
															L		•		
														1		,			
														1			••••••••••••••••••••••••••••••••••••••		
			1	1				L,			L		L						

SAMPLE ID#(s) / Time(s)	Number of Containers/ Volume/ Type	Preserv.	Filter (Y/N)	Pump or Bailer	Parameter(s)
CWP-510 C 1105		· · · · · · · · · · · · · · · · · · ·			
					·
				••	
			· ·		

.

	LOCATION	Project Nu					<u> </u>					Date: 7	1-29-1	<u>a</u>			
ļ		Project Na	me i/w/ 7	ED - P	ronno	BASIN	Locat	ion ID: U	NP-	950)		By: n	-)			
	EQUIPMENT	Water Lev PID:		2HAM				Equipment:		1102		Equipment Decon:					
100									5.07.00 - 1.00.00 5.07.00			HOTSY					
	WELL INFO:	Initial Dep	(in) 24 g Volume (g th to Water Depth (ft):	·(ft): 20	plila	ALS						Head PID (ppm): Head PID (ppm): nd Condition of Well: G 000					
ľ											T						
	CASING INFO	Casing ID (1	1.5	2	3	4	5	6	8	10	12	16	
_		JUNIT Casin	g Volume (g	gal/lin ft):	THE REPORT OF THE	0.09	0.09	0.16	0.37	0.65	1.02	1.47	2.6	4.08	5.87	10.44	
	DATE 7-29-19	Time (24 hr)	Water Level (ft TOC)	(ft)	Volume Removed (gal)	Pump Rate (grain)	рн	Conductiv ity (mS/cm)	Redox Potential	Turbidity (NTU)	00 (%)	Temp (C)	Salinity PPT	Remark	s (odor, cla	rity, etc)	
		BC	31N	Pr	267	Ø	09:	5		40	Sonl	1mit	\sim				
ļ	1045		20115		5	400	7:26	2.115	-122	2	1,38	19.3	0.68	Nor	ME		
	1135		231.15	205	10		7.30	2.150	-134	2	1.12	19.3	1.10	,			
	1138		201.15	0.05	10.3			2.157				19:4			<u></u>		
ļ	11241		201.15	005	10.6	•		2153			1,08		1.10				
╞																	
ŀ																	

SAMPLE ID#(s) / Time(s)	Number of Containers/ Volume/ Type	Preserv.	Filter (Y/N)	Pump or Bailer	Parameter(s)
(0, 1) 22 $(0, 91, 02)$					
02N22N09103S				-	
1142					

LOCATION	Project Nu					Location ID: MP-240						Date: 7-30-19							
	Project Na	me:1/1/17	ED-M	OWND	BASI	Locat	ion ID: P	1P-7	240		Becorded	BV:	9						
	A. A. A. A. A. A.	a de la serie d		A State State							Recorded By:								
EQUIPMENT	Water Leve PID:	el: A.C	TESIF	2~~		Sampling I	Equipment:				Equipment Decon:								
			Carlos Protection								legislare screeninger	ana ang ang ang ang ang ang ang ang ang	(California and California and Californi						
SCPEEN WELL INFO:	Initial Dept	g Volume (g th to Water	gal/lin ft) (ft): AP	11-2 TES/A	· ~	Well Volume (gal): Well Screen Interval (ft TOC): 170 - 240 Group						Ambient PID (ppm):							
	Casing ID (in)			-				r T										
CASING INFO		g Volume (g	al/lin ft);		0.09	1.5 0.09	2	3	4	5	6	8	10	12	16				
		<u>s rolaine (</u>	<u>, any any any any a</u>		0.03	0.09	0.16	0.37	0.65	1.02	1.47	2.6	4.08	5.87	10.44				
							in and a second s		1	1	1999 (1997) T								
DATE 7-30-19	Time (24 hr)	Water Level (ft TOC)	(ft)	Volume Removed (gal)	Pump Rate	рн _/м	Conductiv ity (mS/cm)	Redox Potential	Turbidity (NTU)	DO (%)	Temp (C)	Salinity	Remark	s (odor, cla	rity, etc)				
	beg	IN P	rea	E (20	BYL	1	- 4	00	mi	mi	U		. <u></u>					
0934		NA	N/A	5	400	674	3.109	-61	2	1.06	17:2	1.43	Non	Ē					
\$02Y		1		10		6.71	3008	-52	2	0.90	18.6	1.90		,					
1049				125		6.67	3.014	-3J	2	0.99	16.8	1.62							
1052				12.8		6.65	3.095	-31	1	0,97	15.8	1.62							
1055		6	4	13.1	Ø			<u> </u>											
						6.65	3.09%	-SD	1	3.94	16.8	1.62			•				
						-													
	-																		
						L									<u>с</u>				
SAMPLEID	H(a) / Time - /	-1									·····								

SAMPLE ID#(s) / Time(s)	Number of Containers/ Volume/ Type	Preserv.	Filter (Y/N)	Pump or Bailer	Parameter(s)
MP-240 01115					
	· · · · · · · · · · · · · · · · · · ·				

LOCATION	Project Nu					Location ID: MP-660					Start (), ()811 Date: 07/30/19						
	IFIOJECT Na	ime: United	mound Bur		and the second second second		MF	-660	versioned and the state of the		Recorded By: Ap						
EQUIPMENT	Water Lev PID:	el: Qr				Sampling	Equipment: Stl102_				Equipment Decon:						
WELL INFO:	Casing ID Unit Casin Initial Dep Total Well	g Volume (g th to Water	gal/lin ft) r (ft): 21.69 S79 (+/	,				Ambient PID (ppm): Well Head PID (ppm): OC): Ground Condition of Well:									
CASING INFO	Casing ID (Unit Casin	(in) g Volume (į	gal/lin ft):		1 0.09	1.5 0.09	2 0.16	3 0.37	4	5 1.02	6 1.47	8	10 4.08	12 5.87	16 10.44		
DATE	Time (24 hr)	Water Level (ft TOC) ₍ †		Volume Removed (gal)	Pump Rate ©(gpm)	рН	Conductiv ity (mS/cm)	Redox Potential	Turbidity (NTU)	DO (%)	Temp C)	(Salinity		s (odor, cla			
01/30/19	0926	14.734	-	8	400	7.39	1.17	-39.1	Б	7.8	18.8	0.59	Clear	<u></u>			
	1011	14.80	70.0	16		7.38	1.18	-રૂન,બ	6	6.0	19.2	0.59	Screen Ud.)			
	1017	H.79	-	16.3		7.41	1.18	-36.6	4	5.8	19.1	0.59		J			
	1047	17'81	0.09	16.G		7.40	1.18	-37.0	ч	5.લ	19.1	0.54					
	1055	H.81	008	16.9		7.39	1.18	-37.7	3	6.0	19.1	0.59					
		to Water	level flue	waters -	might be	a slyht	leak for	w prop	when di	scharoly	air						

SAMPLE ID#(s) / Time(s)	Number of Containers/ Volume/ Type	Preserv.	Filter (Y/N)	Pump or Bailer	Parameter(s)
MP-660 C1055					

Г

LOCATION	Project N	umber:					·										
	Project Na	ame: UN	TED -	MOUN	0 BAG	Loca	ition ID: 🍟	MP-	1070	`	Date: 7-30-19						
		1		Contraction (According		STATISTICS AND	A MARK STATISTICS	Charles the second states and the	and share the second		Recorded By: m						
EQUIPMENT	Water Lev	rel: DV	ettam			Sampling	Equipment	STIL	and the second								
	PID: _				······	-	-quipment	STIL	02		Equipment Decon:						
	<u> </u>				and the second						HOTSY						
Screen	Casing ID	(in) 2″				Water Co	lumn (ft):			Amhient	PID (ppm):						
SCREEN WELL INFO:	Unit Casin	g Volume (gal/lin ft)	160	SALS	Well Volu	me (gal):	······································		Well Hear	DID Inne	۱.			41		
						Screen In	terval (ft TC	DC): 970	- 1071	Ground C	ondition of	Woll: 6					
		Depth (ft):	213	70		Pump De	oth (ft TOC)	:	······	Remarks:		went G	000		<u></u>		
	Casing ID	(in)			T										New Adaption		
CASING INFO		g Volume (gal/lin ft)		1	1.5	\square	3	4	5	6	8	10	12	16		
	a second a		<u>5ai/iiii it).</u>		0.09	0.09	0.16	0.37	0.65	1.02	1.47	2.6	4.08	5.87	10.44		
			1	I	T	T.	Constanting of the second s	1	<u>,</u>								
DATE	Time	Water	Drawdown	Volume	Pump		Conductiv										
	(24 hr)	Level (ft TOC)	(ft)	Removed	Rate	рН	ity	Redox Potential	Turbidity	DO (%)	Temp (Salinity	Remark	s (odor, cla	situ ata)		
7-30-19		100,		(gal)	(gpm) a	K	(mS/cm)	Fotentia	(NTU)		C)	PPT		5 (0001, Cia	ity, etc)		
·	Bre	BIN	P	r-6t	FO	27-			140								
						073			40	OM	-1m	N			ĺ		
0825		21,89	0.08	5	400	7.02	2151	-121	3	1.30	11						
0915		21.88	0.09	10		1		· · ·			16.4		NOT	5			
							the second se	-139	3	0-97	17:0	1.12					
1005		21,80	2.00	15		7.09	2.191	-147-	2	0.30							
1015		21,82	0.02	16			1				17.2	1.13			·.		
1018						1.09	2.705	-143	/	0,86	17.3	1.14					
		21.82		16.3		7.10	2.203	-143	1	2.01	17.3	1.14					
1021		21, 82	0.02	16:6	÷		_										
							2.207	-143	/	0.35	17:3	1.14					
										_							
											·				•		

	÷ `		Teni
MONITORING WELL WATER SAMPLE COLLECTIO	N F	OR	М

4,

SAMPLE ID#(s) / Time(s)	Number of Containers/ Volume/ Type	Draaawa	1	1	
	in the second se	Preserv.	Filter (Y/N)	Pump or Bailer	Parameter(s)
02N23W151015		······································			
					• • ·
(MS MSD)					
Calman					
	- 3				

TEST EQUIPMENT CALIBRATION LOG

PROJECT NAM	ИЕ			PROJECT NUMBER 190729-140								
EQUIPMENT NAME	EQUIPMENT NUMBER	DATE/TIME OF TEST	STANDARDS USED	EQUIPMENT READING	CALIBRATED TO: OR WITHIN 10%:	TEMP.	INITIALS					
YSL AD Plus	18K102301	07/29/19	60.0 2400 CO.7 0.0 0.0 140 CO.5 4.00 240 240 CO.5	6લપ ૩વક્રડ ૧.૪૫ ૧.ઽ૫ ઉ.૪૧ ટર્ડા.૫	1.1	231°C	A					
L		57/28/14		7.03 3911 9.98 10.08 4.06 241.3	L L 4 L 1 L	20.2' C	AP					
L	Ŀ	07/31/19	J	6.	L I 5 I 1	18.4°c	M					

TEST EQUIPMENT CALIBRATION LOG

PROJECT NAI	ME MITED	warter		PROJECT NUI	MBER 19072	1-TK	
EQUIPMENT NAME	EQUIPMENT NUMBER	DATE/TIME OF TEST	STANDARDS USED	EQUIPMENT READING	CALIBRATED TO: OR WITHIN 10%:	TEMP.	INITIALS
YSI PRO T	176101533	2955	DIA ig	7.03	BYL	24'	72
		p	FX 3900	3913	DIL	24%	TR
		4	D.0 - ORP 240	1027	or or	24'a	X
451 FRO +	176101533	2635 7.30.19	pH 10	7-05 10:03 3:98	7.00	19'c	TK
			EC 3900		OK	19'e	TR
		ł	0.0- ORP 245	101.6% 240.7	er er	19'e	TR
YSI BRO +	179101533	0620 7-31-19	PH 10	7.02	or	10%	7R
			EC 3900	3909	or	18'2	TR
		Ą	5.3 - on P246	238.9	or 240.0	18'c	-72 -72
YSI FRO T	179101533	0635 8-1-19	PH 4	7.03 10.05 4.04	OIL	19'0	TR
		ł	EC 3900 D.0	3898 99.8% 240.4	TH TH TH TH	26'2	TR

÷.

WELL GAUGING DATA

Project # 190909-1414/ Date 08/08-119 Client United Water Site Ventures CA

		1	T	T	· 1	Thielmose	Volume of	1	1	Survey	<u> </u>
			Well		Depth to	of	Immiscibles	1		Point:	
			Size	Sheen /		Immiscible			Donth to wall		
	Well ID	Time	(in.)	Odor	Liquid (ft.)		(ml)	Depth to water		TOB or	Natas
		1	1	Odor	Liquia (II.)	Liquia (ii.)	(m)	(ft.)	bottom (ft.)		Notes
	: <i>p.28</i> 6 wp.950	0838	2					201,43 201,49	280,00		
Ī		<u>e</u>	1	· · ·	····					11/	
đ	wP-950	1223	2					201,49	950.00	\mathbb{V}	
ł	. <u> </u>										
ļ								· · · · · · · · · · · · · · · · · · ·			
ſ	<u>, , , , , , , , , , , , , , , , , , , </u>							·			
╞											
┢											
ļ											
				· · ·							
ŀ											
╞											
F											
F											
\vdash											
		±1									

۰.

	LOCATION	Project Number: Project Name:		Locati	on ID: Cl	0-280			Date: (Recorded I	08/08 3v: 4 H	119		
	EQUIPMENT	Water Level: /337/27 PID:		Sampling E	a district and	Section and the	lader	Rimp		de la composition de la compos	guinax +	Steem	Pressure Uash
	WELL INFO:	Casing ID (in) Unit Casing Volume (gal/lin ft)Screen Vol = Initial Depth to Water (ft): 20, 43 Total Well Depth (ft): 280	-11,2ga	Water Colu Well Volun Screen Inte Pump Dep	ne (gal): erval (ft TOC	:): 70 245			ID (ppm): PID (ppm): pndition of V				
¥	CASING INFO	Casing ID (in) 2 Unit Casing Volume (gal/lin ft):	1 0.09	1.5 0.09	2 0.16	3 0.37	4	5 1.02	6 1.47	8 2.6	10 4.08	12 5.87	16 10.44
	DATE	Time Water (24 hr) Level (ft Drawdown (ft) TOC) (ft) (gal).	Pump Rate (gpm) M Jimm	рН	Conductiv ity (mS/cm)	Redox Potential	Turbidity (NTU)	DO (%)	Temp (C)	Salinity	Remark	s (odor, cla	rity, etc)
	08/08/19	0930 - Stant Puge - 1010 20.60 0,17 2000 1048 20.68 0.25 39000		6,77 6,801	6.016		12 334			3,29 3,27	Clear Schen	- iolrem	aved
		1051 20,69 0,26 40500 1054 20,69 0,26 42000 1057 20,69 0,26 43500	500	6,81	01003 01002 01003	97.5	333	11,6 11,4 11,2	19,8 B	3,28 3,26			
-		1100 20:69 0.26 45000 1103 20:69 0.26 46500 1106 20:69 0:26 48000	500	6.81	61004 01002		222	11.] 10:9	19,85 19,90 19,93	3,R7 3,R7			
			·										

SAMPLE ID#(s) / Time(s)	Number of Containers/ Volume/ Type	Preserv.	Filter (Y/N)	Pump or Bailer	Parameter(s)
02NZZW07M035-1113					

۰.

1

	LOCATION	Project Nu	mber:				Ι					Date:	26	tectie		
ļ		Project Na	me:				Locat	ion ID: い	wp.9	50		Recorded	BV: HA	05/17		
ſ		T						a service in the				<u>Inderded</u>	<u> µn</u>			
	EQUIPMENT	Water Leve	el: 1357	121			Sampling I	quipment:	GEDI	Bloade	er-	Equipmen	t Decon: 🖌	-itanin ax	+ Star	m Price
1		PID:				and the second second second second			pin	2				wach	1-1-0	in Prostok
ſ		Casing ID (in) 🔿				<u></u>									
				gal/lin ft)	man Val -		Water Col				Ambient F					
	WELL INFO:	Initial Dept	th to Water	(ft): 201.	$\frac{\omega n vol}{\omega a}$		Well Volur	ne (gai): erval (ft TO(PID (ppm)				
		Total Well	Depth (ft):	950				th (ft TOC):			Remarks:	ondition of	Well:			
1.000 A		la.					<u>1. amp pep</u>	<u>un (nº 100).</u>	_120					100 A		Contraction and the second
<	CASING INFO	Casing ID (1	1.5	2	3	4	5	6	8	10	12	16
. Ļ		Unit Casin _t	g Volume (g	gal/lin ft):		0.09	0.09	0.16	0.37	0.65	1.02	1.47	2.6	4.08	5.87	10.44
ľ		1														
		Time	Water	Drawdown	Volume	Pump		Conductiv								Construction of the Property of the Property of the
	DATE	(24 hr)	Level (ft	(ft)	Removed	Rate	рН	ity	Redox Potential	Turbidity	DO (%)	Temp (Salinity	Remarks	; (odor, cla	ritv. etc)
		1340	TOC)		(gal)	n/1/min		(mS/cm)	rotential	(NTU)		C)				
	Nelsella	12201	-Sta	nt por	90 -											
	1	1415	001-11				200	142-	1							
-		1915	201.54	0.05	17500		7.52	1.422	06,6	3	15.5	20,40	0.74	deco	-	
		1453	211.56	0.67	36500	500	7.51	1.477	146,2	1	7,7	1		Screen V		/
		1456	201.57	6 60	3800	500		1460	1-12				0.70	Dereen V	ul Key	NOVE
		111		0100	2/000		7.51	1,480	1510		111	20.07	0.74			
	<u> </u>		201,57	0.08	39500		7,50	1,475	155.6		7.5	20.10	1.74			
	N/	1502	201.57	0,08	4inn/1	500	7,50	1 474	150 3	1	7, 3		074			
ľ				prov.	11000	200	1. 10				μ	20.05	DIT			
1																
ŀ								: 6								
L							1. S.	- 3 -								
														·		d

(

SAMPLE ID#(s) / Time(s)	Number of Containers/ Volume/ Type	Preserv.	Filter (Y/N)	Pump or Bailer	Parameter(s)
-1505					

WELLHEAD INSPECTION CHECKLIST

Page _____ of _____

	Client/ Site Address Job Number	nitel	Water					Date	081	108/19	
	Site Address	1/ent	ever Co	A							<u></u>
	Job Number	1908	08-HI	4/		<u>.,</u>	Tech	nician	<u> </u>		
	Well ID	Well Inspected - No Corrective Action Required	WELL IS SECURABLE BY DESIGN (12"or less)	WELL IS CLEARLY MARKED WITH THE WORDS "MONITORING WELL" (12"or less)	Water Bailed From Wellbox	Wellbox Components Cleaned	Cap Replaced	Lock Replaced	Other Action Taken (explain below)	Well Not Inspected (explain below)	Repair Order Submitted
	CP-280		X	× (1/2 /2	Its mis	sing-	1/2 tak	es stry	pal	X
it t	WP-950-	\rightarrow	-6-	× ((rr tandpî	û.cke	PVC	Casiv	19)			
	(JUP-950	×		tandpi	ne)						
			(-						
		-									
				· <u>·····</u> ······························							
				•							
							·				
		-									
						· · ·					
	-										
										┨	
						<u> </u>		<u> </u>	<u> </u>		L

NOTES:

TEST EQUIPMENT CALIBRATION LOG

PROJECT NA	ME United U	Untra Ven	tora	PROJECT NUI	MBER /90808-1	441	
EQUIPMENT NAME	EQUIPMENT NUMBER	DATE/TIME OF TEST	STANDARDS USED	EQUIPMENT READING	CALIBRATED TO: OR WITHIN 10%:		INITIALS
YSI556	OBE 1362AT	08108/19 0830	410 PH	4,20 7,11 9,75	UiG 700	23,11'C	
<u>.</u>			Cond 3400	4303	3900	23,60°C	
			0KP 240 D.8.	213.6	240	23,542	HH
<u> </u>	V		1001.	119.61.	100.5%	23.01°C	H4
			-				

Well Nam	e:	P-2	40 #	<u>.</u>	S	WN			
Date: <u></u>				Sampier	(s) <u></u>	2			
Diameter in	liew ebie	(in.)	2		Voi. per l	inear ft. in c	asing		
Total depth			240		Inside Dia.(i	n.) Vo	i. Per ft	(gal)	
Depth to W			-20.	21	2.0		0.163		\sim 1 \sim 1
Ht. water c		well (ft.)	260.	21	3.0		0.367		51min
Vol. of wat			Ha.	41	4.0		0.653		
Subtract wate			water colum	n. –	6		1.469		
Multiply ht. w					8		2.611		
volume or us	equation:				10		4.08		
Volume(gi	ai)= 0.0408	X Dia2 (in)	X Height(ft)		12		5.875		
			-		14	فالدان سيتنسب	8		
3 X Vol	· =12	1.24	hr.	min.	16_		10.44		
			2.5gpr	fof purge	20		16.32	*	
							:	Caculated Tem	ip in F
Well produ	iction mea	asurement						C X 1.8 +32 =	F for this sample
			Sec	onds per_	1/2 ga	The second s	dor		F for this sample
Well produ	GPM	Temp C	sec EC	onds per_ pH	1/2 ga Turbidity C	The second s	dor	C X 1.8 +32 = Notes	F for this sample
Time 5:36			Sec	onds per_	1/2 ga Turbidity C מנפע	The second s	dor		F for this sample
Time - 5:36 - 9:97			sec EC	onds per_ pH 6.52 6.43	1/2 ga Turbidity C Clear Clear	The second s	dor		F for this sample
Time 5:36 0:07 0:07		Temp C 66.72 65.48 65.48	EC 2.2325 3.26m5 2.2425	onds per_ pH 6.52 6.43 6.45	1/2 ga Turbidity C C(Ca 4 C(Ca 4 C(Ca 4 C(Ca 4)	The second s	dor		F for this sample
Time 5:36 0:07 0:09 10:13		Temp C 66:72 65:46 65:48 65:48	<u>ес</u> 2.2325 3.26m5 2.2425 2.2425	onds per_ pH 6.52 6.43 6.45	1/2 ga Turbidity C Clear Clear	The second s	dor		F for this sample
Time 5:36 0:07 0:07		Temp C 66.72 65.48 65.48	<u>ес</u> 2.2325 3.26m5 2.2425 2.2425	onds per_ pH 6.52 6.43 6.45	1/2 ga Turbidity C C(Ca 4 C(Ca 4 C(Ca 4 C(Ca 4)	The second s	dor		F for this sample
Time 5:36 0:07 0:09 10:13		Temp C 66:72 65:46 65:48 65:48	<u>ес</u> 2.2325 3.26m5 2.2425 2.2425	onds per_ pH 6.52 6.43 6.45	1/2 ga Turbidity C C(Ca 4 C(Ca 4 C(Ca 4 C(Ca 4)	The second s	dor		F for this sample
Time 5:36 0:07 0:09 10:13		Temp C 66:72 65:46 65:48 65:48	<u>ес</u> 2.2325 3.26m5 2.2425 2.2425	onds per_ pH 6.52 6.43 6.45	1/2 ga Turbidity C C(Ca 4 C(Ca 4 C(Ca 4 C(Ca 4)		dor		F for this sample
Time 5:36 0:07 0:09 10:13		Temp C 66:72 65:46 65:48 65:48	<u>ес</u> 2.2325 3.26m5 2.2425 2.2425	onds per_ pH 6.52 6.43 6.45	1/2 ga Turbidity C C(Ca 4 C(Ca 4 C(Ca 4 C(Ca 4)		dor		F for this sample
Time 5:36 0:07 0:09 10:13		Temp C 66:72 65:46 65:48 65:48	<u>ес</u> 2.2325 3.26m5 2.2425 2.2425	onds per_ pH 6.52 6.43 6.45	1/2 ga Turbidity C C(Ca 4 C(Ca 4 C(Ca 4 C(Ca 4)		dor		F for this sample
Time 5:36 0:07 0:09 10:13		Temp C 66:72 65:46 65:48 65:48	<u>ес</u> 2.2325 3.26m5 2.2425 2.2425	onds per_ pH 6.52 6.43 6.45	1/2 ga Turbidity C C(Ca 4 C(Ca 4 C(Ca 4 C(Ca 4)		dor		F for this sample
Time 5:36 0:07 0:09 10:13		Temp C 66:72 65:46 65:48 65:48	<u>ес</u> 2.2325 3.26m5 2.2425 2.2425	onds per_ pH 6.52 6.43 6.45	1/2 ga Turbidity C C(Ca 4 C(Ca 4 C(Ca 4 C(Ca 4)		dor		F for this sample
Time 5:36 0:07 0:09 10:13		Temp C 66:72 65:46 65:48 65:48	<u>ес</u> 2.2325 3.26m5 2.2425 2.2425	onds per_ pH 6.52 6.43 6.45	1/2 ga Turbidity C C(Ca 4 C(Ca 4 C(Ca 4 C(Ca 4)		dor		F for this sample
Time 5:36 0:07 0:09 10:13		Temp C 66:72 65:46 65:48 65:48	<u>ес</u> 2.2325 3.26m5 2.2425 2.2425	onds per_ pH 6.52 6.43 6.45	1/2 ga Turbidity C C(Ca 4 C(Ca 4 C(Ca 4 C(Ca 4)		dor		F for this sample

Meter Model and last calibration:_

Purge method:

Sampling method:

Analysis: General Mineral

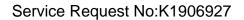
Abrev. Gen. Min.____ (EC, TDS, CI, SO4, NO3) EC, CI, TDS____

Air lift____ Redi flo 2____ Artesian____ Bailer____ Air lift____ Redi flo 2____ Artesian____ Baller____

Notes- Access, well maintenance, sampling anomalies, etc.

Appendix B

ALS Environmental Laboratory Analytical Reports





Brad Bessinger S.S. Papadopulos & Associates, Inc. 416 NE Dallas St., Suite 201 Camas, WA 98607

Laboratory Results for: Isotope Sampling

Dear Brad,

Enclosed are the results of the sample(s) submitted to our laboratory July 30, 2019 For your reference, these analyses have been assigned our service request number **K1906927**.

Analyses were performed according to our laboratory's NELAP-approved quality assurance program. The test results meet requirements of the current NELAP standards, where applicable, and except as noted in the laboratory case narrative provided. For a specific list of NELAP-accredited analytes, refer to the certifications section at www.alsglobal.com. All results are intended to be considered in their entirety, and ALS Group USA Corp. dba ALS Environmental (ALS) is not responsible for use of less than the complete report. Results apply only to the items submitted to the laboratory for analysis and individual items (samples) analyzed, as listed in the report.

Please contact me if you have any questions. My extension is 3356. You may also contact me via email at Kurt.Clarkson@alsglobal.com.

Respectfully submitted,

ALS Group USA, Corp. dba ALS Environmental

Kunt Clauson

Kurt Clarkson Sr. Project Manager

> ADDRESS 1317 S. 13th Avenue, Kelso, WA 98626 PHONE +1 360 577 7222 | FAX +1 360 636 1068 ALS Group USA, Corp. dba ALS Environmental



Narrative Documents

ALS Environmental—Kelso Laboratory 1317 South 13th Avenue, Kelso, WA 98626 Phone (360) 577-7222 Fax (360) 425-9096 www.alsglobal.com

RIGHT SOLUTIONS | RIGHT PARTNER

Page 2 of 39



Client: S.S. Papadopulos & Associates, Inc.

Project: Isotope Sampling

Service Request: K1906927 Date Received: 07/30/2019

Sample Matrix: Water

CASE NARRATIVE

All analyses were performed consistent with the quality assurance program of ALS Environmental. This report contains analytical results for samples for the Tier II level requested by the client.

Sample Receipt:

Two water samples were received for analysis at ALS Environmental on 07/30/2019. Any discrepancies upon initial sample inspection are annotated on the sample receipt and preservation form included within this report. The samples were stored at minimum in accordance with the analytical method requirements.

Metals:

No significant anomalies were noted with this analysis.

General Chemistry:

No significant anomalies were noted with this analysis.

Kunt Clauson

Approved by

Date

08/19/2019



SAMPLE DETECTION SUMMARY

CLIENT ID: 02N22W09L03S						
Analyte	Results	Flag	MDL	MRL	Units	Method
Solids, Total Dissolved	1010			5.0	mg/L	SM 2540 C
Alkalinity as CaCO3, Total	218			15	mg/L	SM 2320 B
Bromide	0.63			0.10	mg/L	300.0
Chloride	65.2			1.0	mg/L	300.0
pН	7.93				pH Units	SM 4500-H+ B
Sulfate	486			20	mg/L	300.0

CLIENT ID: 02N22W09L04S		Lab	D: K1906	927-002		
Analyte	Results	Flag	MDL	MRL	Units	Method
Carbon, Dissolved Organic (DOC)	2.47			0.50	mg/L	SM 5310 C
Solids, Total Dissolved	6230			5.0	mg/L	SM 2540 C
Alkalinity as CaCO3, Total	385			15	mg/L	SM 2320 B
Bromide	0.87			0.10	mg/L	300.0
Chloride	178			5.0	mg/L	300.0
Nitrate as Nitrogen	25.6			1.0	mg/L	300.0
рН	7.53				pH Units	SM 4500-H+ B
Sulfate	4470			400	mg/L	300.0
Barium	8.3			4.2	ug/L	6010C
Boron	1100			21	ug/L	6010C
Calcium	542000			21	ug/L	6010C
Magnesium	249000			5.3	ug/L	6010C
Manganese	450			1.1	ug/L	6010C
Potassium	13700			420	ug/L	6010C
Sodium	1080000			2100	ug/L	6010C



Sample Receipt Information

ALS Environmental—Kelso Laboratory 1317 South 13th Avenue, Kelso, WA 98626 Phone (360) 577-7222 Fax (360) 425-9096 www.alsglobal.com

RIGHT SOLUTIONS | RIGHT PARTNER

Page 5 of 39

Client:S.S. Papadopulos & Associates, Inc.Project:Isotope Sampling

SAMPLE CROSS-REFERENCE

SAMPLE #	CLIENT SAMPLE ID	DATE	TIME
K1906927-001	02N22W09L03S	7/29/2019	1142
K1906927-002	02N22W09L04S	7/29/2019	1105

	-								1	0	оғ с 11	16	63	3									 COC Setof COC#
(ALS) Enuir				7 Sout	h 13th	Ave, ł	(eiso, l	WA 9			e (360) aisgiol			/ 800-(595-72	222 / F/	4X (3	60) 63	36-10	68			Page 1 of
Project Name SOTOPE Scimpli			м		н	110	Ę	Ę	כ	14D		Ĺ	707		180D	1					Ţ]
Project Manager Brad Bes	isinge	< <u> </u>		6	Ľ		†		_	÷		č	Ň		1 8				r	-	4		
Company Mound Basin (<u> SA – s</u>	s Papadop ulos	5+	CONTAINERS					F	-					Í.								K1906927
1 TIG NE UANA	5 St. 50		ASS.	NTA	Т		ĺ		Sulfide	2011)													1927
Phone # 360 - 566 - 711 9 Sampler Signature	email X	Printed Name	18607	OF CC	Hq/8			2DS	€/Q-	307(2		ide	6		ts T								1,1,000
Aure.		, Ph		BER (1 1 2	N02	NO3	10 C/	0-S2	20 B-1	ä	Chior	SO4	0 C /	/ Meta								
TRAZ	TR	AN'S RAY M	\mathcal{A}	NUMBER	SM 4500-H+	300.0 / NO2	300.0 / NO3	SM 2540 C / TDS	SM 4500-S2- D / Sulfide	SM 2320 B-1997(2011)	300.0 / Br	300.0 / Chioride	300.0 / SO4	SM 5310 C / TOC	010C / Metals			Ì			Remar		
		SAMPLING	Matrix		- v	-	-	°.	°.	<i>"</i>	ĕ	- ĕ	3	Ø	ŏ	-	₽	-	4	<u>ь</u>	Remai	KS	4
1. OZN 22W09L035	LABID	Date Time		<u>, , , , , , , , , , , , , , , , , , , </u>					_														1
2. 02 N 22 W09604S		7/29/19		5	·~	4	-+		~	-	\leq	~	<u> </u>	~	~	_	\downarrow	_					
3.		7/29/19		2	~	-	-	-	-	-	뇌	~	<u>_/</u>	-	4			-+					
4.						-+											-+						
5.							_										-+						
					_			-+									+						
6. 7.					+			+			-+			-+			+		-				
8.						-+			+	+		-		\dashv	-+		+	-					
8. 9.					-	-	+	+		+		-+	+			_	╈	+	-+				
10.								+	+					+		+	+		-				
Report Requirements		oice Information			- -			I		I .		<u> </u>		I		irclo wit	l Jich m		L		nalyzed		••••• · · · · · · · · · · · · · · · · ·
 I. Routine Report: Method Blank, Surrogate, as required II. Report Dup., MS, MSD 	P.O.# Bill To: 	mound Basin	-												Cd (Co Ci	r Cı	ı Fe	e Pt) Mg	j Mn Mo Ni		Na Se Sr TI Sn V Zn Hg Ng Na Se Sr TI Sn V Zn Hg
as required		·	- Sp	ecial																			WI Northwest Other (Circle One)
III. CLP Like Summary (no raw data)		hr48 hr.	s										1				<u></u>	uroe	5410	0.11	roocdure. Ai		
IV. Data Validation Report	5 C X_Sta	indard																					
V. EDD		Requested Report Date																					
Relinquished By:	R	eceived By:		Reli	nqui	she	d By	/:		2		2 R	eei	ved	By:					Re	linquished	By:	Received By:
Signature / Katuleen Kuepper	Signature	T R	Signati	ure	••••					Sigi	natu	re L.	6	つ 入かっ		e g		Si	gnat	ure	····		Signature
Printed Name United Water	Printed Nar		Printed	l Nam	1e	<u></u> .				Prin	nted I	Nam		·····				Pri	intec	d Na	me		Printed Name
Firm 7/29/19 2:17	Firm 7 29	*	Firm							Firm 7	n /	20/1	9	Ċ	g l	40		Fir	m				Firm
Date/Time	Date/Time		Date/T	ime						Date	é/Tin	ne/						Da	ite/T	ime			Date/Time

										rc_	1	
				Cooler	Receipt and	Preservati	ion For	m	alann	L	·	
ient	Mour	d Bas	in Gi	<u>5A-5</u> ,	SPA	Service I	Request 1	K19	0072 -	ſ		
eceived:	7/30/1	9	Opened:	7 30 19	By:	4	Unloa	ided: 7/3	<i>0/19</i> В	y: Ce	<u>5_</u>	
G 1	· /· · ·				TIDE	מי זיזיס	V C					
-	les were reco		USPS	(Fed Ex'		DHL PD.		urier Ha	and Delivered	3.7	•	
-	les were reci		· ~	Cooler NA (Y		velope	Other		EL	N	A	
	custody sea			NA CI	~ - ·	If yes, how n		where?	•		D	N
	sent, were ci					Cooler/Co			Tracking Nun			
Raw cooler Temp	Corrected. Cooler Temp		Corrected Temp Blank	Corr. Factor	Thermometer ID	·	NA				NA	File
.3	1.3	5.9	5.9	0.0	386	10116	3	7887	<u>6699 0</u>	181_		
	+		 	·		<u> </u>				<u> </u>		
												
					 .							
Packi	ng material:	Inserts (Baggies	Bubble Wi	rap Gel Pack	Wet Ice	Drv Ice	Sleeves				<u>. </u>
	custody pa				· · · · · · · · · · · · · · · · · · ·		j			NA C	Ð	N
			-		ure, unbroken)'	? Indicate in	the table	below.		NA (Ð	N
	··· r	-		• -	s were received			ally Thawed		(
Were	all sample la	abels compl	ete (i.e anal	leverie remeane				-				
. Did al			010 (110 шна	lysis, presei	rvation, etc.)?			*			¥	Ν
	ll sample lat	oels and tags		• • •	rvation, etc.)? apers? Indicate	major discre	pancies in	n the table of			Ŷ Ŷ	N N
	-	_	s agree with	custody pa			-	n the table of	n page 2.		\sim	N N
Were	appropriate	e bottles/con	s agree with tainers and	custody pa volumes re	apers? Indicate	ests indicated	1?		n page 2.	NA (Ŷ	N N
. Were 0. Were	e appropriate e the pH-pre	e bottles/con eserved bott	s agree with stainers and les (<i>see SMC</i>	custody pa volumes re <i>O GEN SOP</i>)	apers? Indicate acceived for the t	ests indicated appropriate j	1?		n page 2.	NA (NA (Y Y Y	N N
. Were 0. Were 1. Were	e appropriate e the pH-pre	e bottles/con eserved bottl s received w	s agree with stainers and les (<i>see SMC</i>	custody pa volumes re <i>O GEN SOP</i>)	apers? <i>Indicate</i> ecceived for the t received at the	ests indicated appropriate j	1?		n page 2.	NA (NA (NA	Ŷ Ŷ Y	N N
. Were 0. Were 1. Were	e appropriate e the pH-pre e VOA vials C12/Res ne	e bottles/con eserved bottl s received w egative?	s agree with stainers and les (<i>see SMC</i>	custody pa volumes re O GEN SOP) space? Ind	apers? Indicate exceived for the t received at the licate in the tab	ests indicated appropriate p le below.	1?		n page 2. ible below	NA (NA (NA	Y Y Y Y	N N N N
Were 0. Were 1. Were	e appropriate e the pH-pre e VOA vials	e bottles/con eserved bottl s received w egative?	s agree with stainers and les (<i>see SMC</i>	custody pa volumes re O GEN SOP) space? Ind	apers? <i>Indicate</i> ecceived for the t received at the	ests indicated appropriate p le below.	1?		n page 2.	NA (NA (NA	Y Y Y Y	N N N N
Were). Were 1. Were	e appropriate e the pH-pre e VOA vials C12/Res ne	e bottles/con eserved bottl s received w egative?	s agree with stainers and les (<i>see SMC</i>	custody pa volumes re O GEN SOP) space? Ind	apers? Indicate exceived for the t received at the licate in the tab	ests indicated appropriate p le below.	1?		n page 2. ible below	NA (NA (NA	Y Y Y Y	N N N N
Were 0. Were 1. Were	e appropriate e the pH-pre e VOA vials C12/Res ne	e bottles/con eserved bottl s received w egative?	s agree with stainers and les (<i>see SMC</i>	custody pa volumes re O GEN SOP) space? Ind	apers? Indicate exceived for the t received at the licate in the tab	ests indicated appropriate p le below.	1?		n page 2. ible below	NA (NA (NA	Y Y Y Y	N N N N
. Were 0. Were 1. Were	e appropriate e the pH-pre e VOA vials C12/Res ne	e bottles/con eserved bottl s received w egative?	s agree with itainers and les (<i>see SMC</i> rithout head	custody pa volumes re O GEN SOP) space? Ind	apers? Indicate exceived for the t received at the licate in the tab	ests indicated appropriate p le below.	1?	cate in the ta	n page 2.	NA (NA (NA (NA	Y Y Y Y	N N N N
Were 0. Were 1. Were 2. Was	e appropriate e the pH-pre e VOA vials C12/Res ne Sample ID	e bottles/con eserved bottl s received w egative? on Bottle	s agree with tainers and les (<i>see SMC</i> rithout head	custody pa volumes re O GEN SOP) space? Ind	apers? Indicate exceived for the t received at the licate in the tab Sample ID on C	ests indicated appropriate p le below.	1?	cate in the ta	n page 2. ible below	NA (NA (NA (NA	Ŷ Ŷ Y Y	N N N N
Were D. Were L. Were Were Were	e appropriate e the pH-pre e VOA vials C12/Res ne	e bottles/con eserved bottl s received w egative? on Bottle	s agree with tainers and les (<i>see SMC</i> rithout head	custody pa volumes re O GEN SOP) space? Ind	apers? Indicate exceived for the t received at the licate in the tab	ests indicated appropriate p le below. DC	PH? Indic	cate in the ta	n page 2. ble below Identified by: Reagent Lot	NA (NA (NA (NA	Ŷ Ŷ Y Y I	N N N N
Were 0. Were 1. Were 2. Was	e appropriate e the pH-pre e VOA vials C12/Res ne Sample ID	e bottles/con eserved bottl s received w egative? on Bottle	s agree with tainers and les (<i>see SMC</i> rithout head Bottle Bottle	custody pa volumes re O GEN SOP) space? Ind	apers? Indicate exceived for the t received at the licate in the tab Sample ID on C	ests indicated appropriate p le below. DC	l? pH? Indic	volume	n page 2. ble below Identified by: Reagent Lot	NA (NA (NA NA NA NA	Ŷ Ŷ Y Y I	N N N N
Were 0. Were 1. Were 2. Was	e appropriate e the pH-pre e VOA vials C12/Res ne Sample ID	e bottles/con eserved bottl s received w egative? on Bottle	s agree with tainers and les (<i>see SMC</i> rithout head Bottle Bottle	custody pa volumes re O GEN SOP) space? Ind	apers? Indicate exceived for the t received at the licate in the tab Sample ID on C	ests indicated appropriate p le below. DC	l? pH? Indic	volume	n page 2. ble below Identified by: Reagent Lot	NA (NA (NA NA NA NA	Ŷ Ŷ Y Y I	N N N N
Were 0. Were 1. Were 2. Was	e appropriate e the pH-pre e VOA vials C12/Res ne Sample ID	e bottles/con eserved bottl s received w egative? on Bottle	s agree with tainers and les (<i>see SMC</i> rithout head Bottle Bottle	custody pa volumes re O GEN SOP) space? Ind	apers? Indicate exceived for the t received at the licate in the tab Sample ID on C	ests indicated appropriate p le below. DC	l? pH? Indic	volume	n page 2. ble below Identified by: Reagent Lot	NA (NA (NA NA NA NA	Ŷ Ŷ Y Y I	N N N N
Were 0. Were 1. Were 2. Was	e appropriate e the pH-pre e VOA vials C12/Res ne Sample ID	e bottles/con eserved bottl s received w egative? on Bottle	s agree with tainers and les (<i>see SMC</i> rithout head Bottle Bottle	custody pa volumes re O GEN SOP) space? Ind	apers? Indicate exceived for the t received at the licate in the tab Sample ID on C	ests indicated appropriate p le below. DC	l? pH? Indic	volume	n page 2. ble below Identified by: Reagent Lot	NA (NA (NA NA NA NA	Ŷ Ŷ Y Y I	N N N N

Page____of____



Miscellaneous Forms

ALS Environmental—Kelso Laboratory 1317 South 13th Avenue, Kelso, WA 98626 Phone (360) 577-7222 Fax (360) 425-9096 www.alsglobal.com

RIGHT SOLUTIONS | RIGHT PARTNER

Page 9 of 39

Inorganic Data Qualifiers

- * The result is an outlier. See case narrative.
- # The control limit criteria is not applicable. See case narrative.
- B The analyte was found in the associated method blank at a level that is significant relative to the sample result as defined by the DOD or NELAC standards.
- E The result is an estimate amount because the value exceeded the instrument calibration range.
- J The result is an estimated value.
- U The analyte was analyzed for, but was not detected ("Non-detect") at or above the MRL/MDL. DOD-QSM 4.2 definition : Analyte was not detected and is reported as less than the LOD or as defined by the project. The detection limit is adjusted for dilution.
- i The MRL/MDL or LOQ/LOD is elevated due to a matrix interference.
- X See case narrative.
- Q See case narrative. One or more quality control criteria was outside the limits.
- H The holding time for this test is immediately following sample collection. The samples were analyzed as soon as possible after receipt by the laboratory.

Metals Data Qualifiers

- # The control limit criteria is not applicable. See case narrative.
- J The result is an estimated value.
- E The percent difference for the serial dilution was greater than 10%, indicating a possible matrix interference in the sample.
- M The duplicate injection precision was not met.
- N The Matrix Spike sample recovery is not within control limits. See case narrative.
- S The reported value was determined by the Method of Standard Additions (MSA).
- U The analyte was analyzed for, but was not detected ("Non-detect") at or above the MRL/MDL.
- DOD-QSM 4.2 definition : Analyte was not detected and is reported as less than the LOD or as defined by the project. The detection limit is adjusted for dilution.
- W The post-digestion spike for furnace AA analysis is out of control limits, while sample absorbance is less than 50% of spike absorbance.
- $i \,$ $\,$ The MRL/MDL or LOQ/LOD is elevated due to a matrix interference.
- X See case narrative.
- + The correlation coefficient for the MSA is less than 0.995.
- Q See case narrative. One or more quality control criteria was outside the limits.

Organic Data Qualifiers

- * The result is an outlier. See case narrative.
- # The control limit criteria is not applicable. See case narrative.
- A A tentatively identified compound, a suspected aldol-condensation product.
- B The analyte was found in the associated method blank at a level that is significant relative to the sample result as defined by the DOD or NELAC standards.
- C The analyte was qualitatively confirmed using GC/MS techniques, pattern recognition, or by comparing to historical data.
- D The reported result is from a dilution.
- E The result is an estimated value.
- J The result is an estimated value.
- N The result is presumptive. The analyte was tentatively identified, but a confirmation analysis was not performed.
- P The GC or HPLC confirmation criteria was exceeded. The relative percent difference is greater than 40% between the two analytical results.
- U The analyte was analyzed for, but was not detected ("Non-detect") at or above the MRL/MDL.
 DOD-QSM 4.2 definition : Analyte was not detected and is reported as less than the LOD or as defined by the project. The detection limit is adjusted for dilution.
- i The MRL/MDL or LOQ/LOD is elevated due to a chromatographic interference.
- X See case narrative.
- Q See case narrative. One or more quality control criteria was outside the limits.

Additional Petroleum Hydrocarbon Specific Qualifiers

- ${f F}$ The chromatographic fingerprint of the sample matches the elution pattern of the calibration standard.
- L The chromatographic fingerprint of the sample resembles a petroleum product, but the elution pattern indicates the presence of a greater amount of lighter molecular weight constituents than the calibration standard.
- H The chromatographic fingerprint of the sample resembles a petroleum product, but the elution pattern indicates the presence of a greater amount of heavier molecular weight constituents than the calibration standard.
- O The chromatographic fingerprint of the sample resembles an oil, but does not match the calibration standard.
- Y The chromatographic fingerprint of the sample resembles a petroleum product eluting in approximately the correct carbon range, but the elution pattern does not match the calibration standard.
- Z The chromatographic fingerprint does not resemble a petroleum product.

Page 10 of 39

ALS Group USA Corp. dba ALS Environmental (ALS) - Kelso State Certifications, Accreditations, and Licenses

Agency	Web Site	Number
Alaska DEH	http://dec.alaska.gov/eh/lab/cs/csapproval.htm	UST-040
Arizona DHS	http://www.azdhs.gov/lab/license/env.htm	AZ0339
Arkansas - DEQ	http://www.adeq.state.ar.us/techsvs/labcert.htm	88-0637
California DHS (ELAP)	http://www.cdph.ca.gov/certlic/labs/Pages/ELAP.aspx	2795
DOD ELAP	http://www.denix.osd.mil/edqw/Accreditation/AccreditedLabs.cfm	L16-58-R4
Florida DOH	http://www.doh.state.fl.us/lab/EnvLabCert/WaterCert.htm	E87412
Hawaii DOH	http://health.hawaii.gov/	-
ISO 17025	http://www.pjlabs.com/	L16-57
Louisiana DEQ	http://www.deq.louisiana.gov/page/la-lab-accreditation	03016
Maine DHS	http://www.maine.gov/dhhs/	WA01276
Minnesota DOH	http://www.health.state.mn.us/accreditation	053-999-457
Nevada DEP	http://ndep.nv.gov/bsdw/labservice.htm	WA01276
New Jersey DEP	http://www.nj.gov/dep/enforcement/oqa.html	WA005
New York - DOH	https://www.wadsworth.org/regulatory/elap	12060
North Carolina DEQ	https://deq.nc.gov/about/divisions/water-resources/water-resources- data/water-sciences-home-page/laboratory-certification-branch/non-field-lab- certification	605
Oklahoma DEQ	http://www.deq.state.ok.us/CSDnew/labcert.htm	9801
Oregon – DEQ (NELAP)	http://public.health.oregon.gov/LaboratoryServices/EnvironmentalLaborator yAccreditation/Pages/index.aspx	WA100010
South Carolina DHEC	http://www.scdhec.gov/environment/EnvironmentalLabCertification/	61002
Texas CEQ	http://www.tceq.texas.gov/field/qa/env_lab_accreditation.html	T104704427
Washington DOE	http://www.ecy.wa.gov/programs/eap/labs/lab-accreditation.html	C544
Wyoming (EPA Region 8)	https://www.epa.gov/region8-waterops/epa-region-8-certified-drinking-water-	-
Kelso Laboratory Website	www.alsglobal.com to our laboratory's NELAP-approved quality assurance program. A complete	NA

Analyses were performed according to our laboratory's NELAP-approved quality assurance program. A complete listing of specific NELAP-certified analytes, can be found in the certification section at www.ALSGlobal.com or at the accreditation bodies web site.

Please refer to the certification and/or accreditation body's web site if samples are submitted for compliance purposes. The states highlighted above, require the analysis be listed on the state certification if used for compliance purposes and if the method/anlayte is offered by that state.

Acronyms

ASTM	American Society for Testing and Materials
A2LA	American Association for Laboratory Accreditation
CARB	California Air Resources Board
CAS Number	Chemical Abstract Service registry Number
CFC	Chlorofluorocarbon
CFU	Colony-Forming Unit
DEC	Department of Environmental Conservation
DEQ	Department of Environmental Quality
DHS	Department of Health Services
DOE	Department of Ecology
DOH	Department of Health
EPA	U. S. Environmental Protection Agency
ELAP	Environmental Laboratory Accreditation Program
GC	Gas Chromatography
GC/MS	Gas Chromatography/Mass Spectrometry
LOD	Limit of Detection
LOQ	Limit of Quantitation
LUFT	Leaking Underground Fuel Tank
M MCL	Modified Maximum Contaminant Level is the highest permissible concentration of a substance allowed in drinking water as established by the USEPA.
MDL	Method Detection Limit
MPN	Most Probable Number
MRL	Method Reporting Limit
NA	Not Applicable
NC	Not Calculated
NCASI	National Council of the Paper Industry for Air and Stream Improvement
ND	Not Detected
NIOSH	National Institute for Occupational Safety and Health
PQL	Practical Quantitation Limit
RCRA	Resource Conservation and Recovery Act
SIM	Selected Ion Monitoring
TPH tr	Total Petroleum Hydrocarbons Trace level is the concentration of an analyte that is less than the PQL but greater than or equal to the MDL.

Analyst Summary report

Client:	S.S. Papadopulos & Associates, Inc.	Service Request: K1906927
Project:	Isotope Sampling/	

Sample Name:	02N22W09L03S	Date Collected:	07/29/19
Lab Code:	K1906927-001	Date Received:	07/30/19
Sample Matrix:	Water		

Analysis Method		Extracted/Digested By	Analyzed By
300.0			MRODRIGUEZ
6010C		YZOOK	AMCKORNEY
SM 2320 B			DBRADBURY
SM 2540 C			JMADISON
SM 4500-H+ B			ACHEATLEY
SM 4500-S2- D			BDITZLER
SM 5310 C			BDITZLER
Sample Name:	02N22W09L03S		Date Collected: 07/29/19
Lab Code:	K1906927-001.R01		Date Received: 07/30/19
Sample Matrix:	Water		
Analysis Method		Extracted/Digested By	Analyzed By
6010C		YZOOK	EMCALLISTER
00100		TLOOK	LMCALLISTER
Sample Name:	02N22W09L04S		Date Collected: 07/29/19
Lab Code:	K1906927-002		Date Received: 07/30/19
Sample Matrix:	Water		
-			
Analysis Method		Extracted/Digested By	Analyzed By
300.0			MRODRIGUEZ
6010C		YZOOK	AMCKORNEY
SM 2320 B			DBRADBURY
SM 2540 C			JMADISON
SM 4500-H+ B			ACHEATLEY
SM 4500-S2- D			BDITZLER
SM 5310 C			BDITZLER

Analyst Summary report

Client:	S.S. Papadopulos & Associates, Inc.
Project:	Isotope Sampling/

Service Request: K1906927

Sample Name:02N22W09L04SLab Code:K1906927-002.R01Sample Matrix:Water

Date Collected: 07/29/19 **Date Received:** 07/30/19

Analysis Method 6010C

Extracted/Digested By YZOOK **Analyzed By** EMCALLISTER



Sample Results

ALS Environmental—Kelso Laboratory 1317 South 13th Avenue, Kelso, WA 98626 Phone (360) 577-7222 Fax (360) 425-9096 www.alsglobal.com

RIGHT SOLUTIONS | RIGHT PARTNER

Page 15 of 39



Metals

ALS Environmental—Kelso Laboratory 1317 South 13th Avenue, Kelso, WA 98626 Phone (360) 577-7222 Fax (360) 425-9096 www.alsglobal.com

RIGHT SOLUTIONS | RIGHT PARTNER

Page 16 of 39

Analytical Report

Client:	S.S. Papadopulos & Associates, Inc.	Service Request:	K1906927
Project:	Isotope Sampling	Date Collected:	07/29/19 11:05
Sample Matrix:	Water	Date Received:	07/30/19 09:40
Sample Name: Lab Code:	02N22W09L04S K1906927-002	Basis:	NA

Total Metals

	Analysis							
Analyte Name	Method	Result	Units	MRL	Dil.	Date Analyzed	Date Extracted	Q
Barium	6010C	8.3	ug/L	4.2	1	08/02/19 14:48	08/01/19	
Boron	6010C	1100	ug/L	21	1	08/02/19 14:48	08/01/19	
Calcium	6010C	542000	ug/L	21	1	08/02/19 14:48	08/01/19	
Iron	6010C	ND U	ug/L	21	1	08/02/19 14:48	08/01/19	
Magnesium	6010C	249000	ug/L	5.3	1	08/02/19 14:48	08/01/19	
Manganese	6010C	450	ug/L	1.1	1	08/02/19 14:48	08/01/19	
Potassium	6010C	13700	ug/L	420	1	08/02/19 14:48	08/01/19	
Sodium	6010C	1080000	ug/L	2100	10	08/05/19 14:48	08/01/19	



General Chemistry

ALS Environmental—Kelso Laboratory 1317 South 13th Avenue, Kelso, WA 98626 Phone (360) 577-7222 Fax (360) 425-9096 www.alsglobal.com

RIGHT SOLUTIONS | RIGHT PARTNER

Page 18 of 39

Analytical Report

Client:	S.S. Papadopulos & Associates, Inc.	Service Request:	K1906927
Project:	Isotope Sampling	Date Collected:	07/29/19 11:42
Sample Matrix:	Water	Date Received:	07/30/19 09:40
Sample Name: Lab Code:	02N22W09L03S K1906927-001	Basis:	NA

Analyte Name	Analysis Method	Result	Units	MRL	Dil.	Date Analyzed	Q
Alkalinity as CaCO3, Total	SM 2320 B	218	mg/L	15	1	08/06/19 17:14	
Bromide	300.0	0.63	mg/L	0.10	2	07/30/19 12:10	
Chloride	300.0	65.2	mg/L	1.0	10	07/30/19 14:12	
Nitrate as Nitrogen	300.0	ND U	mg/L	0.10	2	07/30/19 12:10	
Nitrite as Nitrogen	300.0	ND U	mg/L	0.10	2	07/30/19 12:10	
pH	SM 4500-H+ B	7.93	pH Units	-	1	07/30/19 13:15	Н
Sulfate	300.0	486	mg/L	20	100	07/30/19 14:22	
Total Sulfide	SM 4500-S2- D	ND U	mg/L	0.050	1	08/02/19 13:12	

Analytical Report

Client:	S.S. Papadopulos & Associates, Inc.	Service Request: K1906927
Project:	Isotope Sampling	Date Collected: 07/29/19 11:42
Sample Matrix:	Water	Date Received: 07/30/19 09:40
Sample Name: Lab Code:	02N22W09L03S K1906927-001	Basis: NA

Analyte Name	Analysis Method	Result	Units	MRL	Dil.	Date Analyzed	Q
Solids, Total Dissolved	SM 2540 C	1010	mg/L	5.0	1	07/31/19 00:00	

Analytical Report

Client:	S.S. Papadopulos & Associates, Inc.	Service Request: K1906927
Project:	Isotope Sampling	Date Collected: 07/29/19 11:05
Sample Matrix:	Water	Date Received: 07/30/19 09:40
Sample Name: Lab Code:	02N22W09L04S K1906927-002	Basis: NA

Analyte Name	Analysis Method	Result	Units	MRL	Dil.	Date Analyzed	Q
Alkalinity as CaCO3, Total	SM 2320 B	385	mg/L	15	1	08/06/19 17:14	
Bromide	300.0	0.87	mg/L	0.10	2	07/30/19 13:01	
Chloride	300.0	178	mg/L	5.0	50	07/30/19 14:52	
Nitrate as Nitrogen	300.0	25.6	mg/L	1.0	20	07/30/19 14:42	
Nitrite as Nitrogen	300.0	ND U	mg/L	0.10	2	07/30/19 13:01	
pH	SM 4500-H+ B	7.53	pH Units	-	1	07/30/19 13:22	Η
Sulfate	300.0	4470	mg/L	400	2000	07/30/19 15:02	
Total Sulfide	SM 4500-S2- D	ND U	mg/L	0.050	1	08/02/19 13:12	

Analytical Report

Client:	S.S. Papadopulos & Associates, Inc.	Service Request: K1906927
Project:	Isotope Sampling	Date Collected: 07/29/19 11:05
Sample Matrix:	Water	Date Received: 07/30/19 09:40
Sample Name: Lab Code:	02N22W09L04S K1906927-002	Basis: NA

Analyte Name	Analysis Method	Result	Units	MRL	Dil.	Date Analyzed	Q
Carbon, Dissolved Organic (DOC)	SM 5310 C	2.47	mg/L	0.50	1	08/02/19 16:20	
Solids, Total Dissolved	SM 2540 C	6230	mg/L	5.0	1	07/31/19 00:00	



QC Summary Forms

ALS Environmental—Kelso Laboratory 1317 South 13th Avenue, Kelso, WA 98626 Phone (360) 577-7222 Fax (360) 425-9096 www.alsglobal.com

RIGHT SOLUTIONS | RIGHT PARTNER

Page 23 of 39



Metals

ALS Environmental—Kelso Laboratory 1317 South 13th Avenue, Kelso, WA 98626 Phone (360) 577-7222 Fax (360) 425-9096 www.alsglobal.com

RIGHT SOLUTIONS | RIGHT PARTNER

Page 24 of 39

Analytical Report

Client:	S.S. Papadopulos & Associates, Inc.	Service Request:	K1906927
Project:	Isotope Sampling	Date Collected:	NA
Sample Matrix:	Water	Date Received:	NA
Sample Name: Lab Code:	Method Blank KQ1910752-07	Basis:	NA

Total Metals

	Analysis							
Analyte Name	Method	Result	Units	MRL	Dil.	Date Analyzed	Date Extracted	Q
Barium	6010C	ND U	ug/L	4.2	1	08/02/19 14:26	08/01/19	
Boron	6010C	ND U	ug/L	21	1	08/02/19 14:26	08/01/19	
Calcium	6010C	37	ug/L	21	1	08/02/19 14:26	08/01/19	
Iron	6010C	ND U	ug/L	21	1	08/02/19 14:26	08/01/19	
Magnesium	6010C	ND U	ug/L	5.3	1	08/02/19 14:26	08/01/19	
Manganese	6010C	ND U	ug/L	1.1	1	08/02/19 14:26	08/01/19	
Potassium	6010C	ND U	ug/L	420	1	08/02/19 14:26	08/01/19	
Sodium	6010C	ND U	ug/L	210	1	08/05/19 14:26	08/01/19	

QA/QC Report

Client:	S.S. Papadopulos & Associates, Inc.
Project:	Isotope Sampling
Sample Matrix:	Water

Service Request: K1906927 Date Analyzed: 08/02/19 - 08/05/19

Lab Control Sample Summary Total Metals

Units:ug/L Basis:NA

Lab Control Sample KQ1910752-08

Analyte Name	Analytical Method	Result	Spike Amount	% Rec	% Rec Limits
Barium	6010C	5300	5000	106	80-120
Boron	6010C	529	500	106	80-120
Calcium	6010C	13200	12500	105	80-120
Iron	6010C	2620	2500	105	80-120
Magnesium	6010C	12000	12500	96	80-120
Manganese	6010C	1200	1250	96	80-120
Potassium	6010C	13900	12500	111	80-120
Sodium	6010C	12300	12500	99	80-120



General Chemistry

ALS Environmental—Kelso Laboratory 1317 South 13th Avenue, Kelso, WA 98626 Phone (360) 577-7222 Fax (360) 425-9096 www.alsglobal.com

RIGHT SOLUTIONS | RIGHT PARTNER

Page 27 of 39

Analytical Report

Client:	S.S. Papadopulos & Associates, Inc.	Service Request:	K1906927
Project:	Isotope Sampling	Date Collected:	NA
Sample Matrix:	Water	Date Received:	NA
Sample Name: Lab Code:	Method Blank K1906927-MB1	Basis:	NA

Analyte Name	Analysis Method	Result	Units	MRL	Dil.	Date Analyzed	Q
Alkalinity as CaCO3, Total	SM 2320 B	ND U	mg/L	15	1	08/06/19 17:14	
Bromide	300.0	ND U	mg/L	0.050	1	07/30/19 12:00	
Chloride	300.0	ND U	mg/L	0.10	1	07/30/19 12:00	
Nitrate as Nitrogen	300.0	ND U	mg/L	0.050	1	07/30/19 12:00	
Nitrite as Nitrogen	300.0	ND U	mg/L	0.050	1	07/30/19 12:00	
Sulfate	300.0	ND U	mg/L	0.20	1	07/30/19 12:00	
Total Sulfide	SM 4500-S2- D	ND U	mg/L	0.050	1	08/02/19 13:12	

Analytical Report

Client:	S.S. Papadopulos & Associates, Inc.	Service Request: K1906927
Project:	Isotope Sampling	Date Collected: NA
Sample Matrix:	Water	Date Received: NA
Sample Name: Lab Code:	Method Blank K1906927-MB1	Basis: NA

Analyte Name	Analysis Method	Result	Units	MRL	Dil.	Date Analyzed	Q
Carbon, Dissolved Organic (DOC)	SM 5310 C	ND U	mg/L	0.50	1	08/02/19 14:42	
Solids, Total Dissolved	SM 2540 C	ND U	mg/L	5.0	1	07/31/19 00:00	

Analytical Report

Client:	S.S. Papadopulos & Associates, Inc.	Service Request:	K1906927
Project:	Isotope Sampling	Date Collected:	NA
Sample Matrix:	Water	Date Received:	NA
Sample Name: Lab Code:	Method Blank K1906927-MB2	Basis:	NA

Analyte Name	Analysis Method	Result	Units	MRL	Dil.	Date Analyzed	Q
Solids, Total Dissolved	SM 2540 C	ND U	mg/L	5.0	1	07/31/19 00:00	

QA/QC Report

Client:	S.S. Papadopulos & Associates, Inc.	Service Request:K1906927
Project:	Isotope Sampling	Date Collected:07/29/19
Sample Matrix:	Water	Date Received: 07/30/19
		Date Analyzed:7/30/19

Duplicate Matrix Spike Summary General Chemistry Parameters

Sample Name: Lab Code:	02N22W0 K190692								J nits: mg/L Basis:NA	,	
				Matrix Spike K1906927-001MS		Duplicate Matrix Spike K1906927-001DMS					
		Sample		Spike			Spike		% Rec		RPD
Analyte Name	Method	Result	Result	Amount	% Rec	Result	Amount	% Rec	Limits	RPD	Limit
Bromide	300.0	0.63	8.54	8.00	99	8.62	8.00	100	90-110	<1	20
Nitrate as Nitrogen	300.0	ND U	7.65	8.00	96	7.70	8.00	96	90-110	<1	20
Nitrite as Nitrogen	300.0	ND U	7.87	8.00	98	7.92	8.00	99	90-110	<1	20

Results flagged with an asterisk (*) indicate values outside control criteria.

Results flagged with a pound (#) indicate the control criteria is not applicable.

Percent recoveries and relative percent differences (RPD) are determined by the software using values in the calculation which have not been rounded.

QA/QC Report

Client:	S.S. Papadopulos & Associa	ates, Inc.			Service Request:	K1906	5927	
Project	Isotope Sampling				Date Collected:	07/29/	19	
Sample Matrix:	Water				Date Received:	07/30/	19	
					Date Analyzed:	07/30/	19 - 07/31/19	
		Replica	te Sample Sun	nmary				
		General	Chemistry Par	ameters				
Sample Name:	02N22W09L03S				Units: mg/L			
Lab Code:	K1906927-001				Basis	NA:		
			Sample	Duplicate Sample K1906927- 001DUP				
Analyte Name	Analysis Method	MRL	Result	Result	Average	RPD	RPD Limit	
Bromide	300.0	0.10	0.63	0.61	0.622	3	20	
Nitrate as Nitrogen	300.0	0.10	ND U	ND U	NC	NC	20	
Solids, Total Dissolved	SM 2540 C	5.0	1010	1000	1010	<1	5	
Nitrite as Nitrogen	300.0	0.10	ND U	ND U	NC	NC	20	

Results flagged with an asterisk (*) indicate values outside control criteria.

Results flagged with a pound (#) indicate the control criteria is not applicable.

Client: Project	S.S. Papadopulos & Associa Isotope Sampling	ntes, Inc.			Service Reque Date Collecte		
Sample Matrix:	Water				Date Receive		-
					Date Analyze	d: 07/30/	19
		-	te Sample Sun	•			
		General	Chemistry Para	ameters			
Sample Name:	02N22W09L03S				Uni	ts: pH U	nits
Lab Code:	K1906927-001				Bas	is: NA	
			Sample	Duplicate Sample K1906927- 001DUP			
Analyte Name	Analysis Method	MRL	Result	Result	Average	RPD	RPD Limit
pН	SM 4500-H+ B	-	7.93	8.06	8.00	2	20

Results flagged with an asterisk (*) indicate values outside control criteria.

Results flagged with a pound (#) indicate the control criteria is not applicable.

QA/QC Report

Client: Project Sample Matrix:	S.S. Papadopulos Isotope Sampling Water		Inc.			Service Request: Date Collected: Date Received: Date Analyzed:	07/29/1 07/30/1	9 9
			-	ample Summa nistry Paramo	·	2	0110111	, oo, o <u>o</u> , i j
Sample Name: Lab Code:	02N22W09L04S K1906927-002	Analysis		Sample	Duplicate Sample K1906927- 002DUP	Units: Basis:	mg/L NA	
Analyte Name Carbon, Dissolved Organic (DOC) Solids, Total Dissolved		Method SM 5310 C SM 2540 C	MRL 0.50 5.0	Result 2.47 6230	Result 2.43 6390	Average 2.45 6310	RPD 2 2	RPD Limit 10 5

Results flagged with an asterisk (*) indicate values outside control criteria.

Results flagged with a pound (#) indicate the control criteria is not applicable.

Client: Project	S.S. Papadopulos & Associates, Inc. Isotope Sampling				Service Requ Date Collect		927	
Sample Matrix:	Water				Date Receiv	ed: NA	10	
Date Analyzed: 08/06/19 Replicate Sample Summary General Chemistry Parameters								
Sample Name: Lab Code:	Batch QC K1907038-001					nits: mg/L nsis: NA		
Analyte Name	Analysis Method	MRL	Sample Result	Duplicate Sample K1907038- 001DUP Result	Average	RPD	RPD Limit	
Alkalinity as CaCO3, To	•	15	145	143	144	1	20	

Results flagged with an asterisk (*) indicate values outside control criteria.

Results flagged with a pound (#) indicate the control criteria is not applicable.

Client: Project	S.S. Papadopulos & Associates, Inc. Isotope Sampling				Service Requ Date Collec		927	
Sample Matrix:	Water				Date Receiv			
					Date Analy	zed: 08/06/1	19	
Replicate Sample Summary								
General Chemistry Parameters								
Sample Name:	Batch QC				Units: mg/L			
Lab Code:	K1907038-012				Basis: NA			
Analyte Name	Analysis Method	MRL	Sample Result	Duplicate Sample K1907038- 012DUP Result	Average	RPD	RPD Limit	
Alkalinity as CaCO3, To	l l	15	118	117	118	<1	20	

Results flagged with an asterisk (*) indicate values outside control criteria.

Results flagged with a pound (#) indicate the control criteria is not applicable.

QA/QC Report

Client:	S.S. Papadopulos & Associates, Inc.
Project:	Isotope Sampling
Sample Matrix:	Water

Lab Control Sample Summary General Chemistry Parameters

Service Request: K1906927 Date Analyzed: 07/30/19 - 08/06/19

> Units:mg/L Basis:NA

Lab Control Sample K1906927-LCS1

Analyte Name	Analytical Method	Result	Spike Amount	% Rec	% Rec Limits
Alkalinity as CaCO3, Total	SM 2320 B	163	163	100	90-110
Bromide	300.0	2.49	2.50	100	90-110
Carbon, Dissolved Organic (DOC)	SM 5310 C	24.8	25.0	99	83-117
Chloride	300.0	4.76	5.00	95	90-110
Nitrate as Nitrogen	300.0	2.43	2.50	97	90-110
Nitrite as Nitrogen	300.0	2.49	2.50	99	90-110
Solids, Total Dissolved	SM 2540 C	893	922	97	85-115
Sulfate	300.0	4.94	5.00	99	90-110
Total Sulfide	SM 4500-S2- D	0.190	0.193	98	85-106

QA/QC Report

Client:	S.S. Papadopulos & Associates, Inc.
Project:	Isotope Sampling
Sample Matrix:	Water

Service Request: K1906927 **Date Analyzed:** 07/30/19

Lab Control Sample Summary General Chemistry Parameters

Units:pH Units Basis:NA

	K1906927-L	LCS1				
Analyte Name	Analytical Method	Result	Spike Amount	% Rec	% Rec Limits	
pН	SM 4500-H+ B	9.35	9.34	100	85-115	

Lab Control Sample

QA/QC Report

Client: Project: Sample Matrix:	S.S. Papadopulos & Isotope Sampling Water	Associates, Inc.		Service Requ Date Analyz Date Extract	ed:	K190692 08/06/19 NA	7
			ol Sample Summary y as CaCO3, Total				
Analysis Method:	SM 2320 B			Units:		mg/L	
Prep Method:	None			Basis:		NA	
				Analysis Lot	:	646126	
Sample Name	Lab	Code	Result	Spike Amount	% Rec		% Rec Limits
Lab Control Sample	K19	06927-LCS2	164	163	101		90-110





Brad Bessinger S.S. Papadopulos & Associates, Inc. 416 NE Dallas St., Suite 201 Camas, WA 98607

Laboratory Results for: Isotope Sampling

Dear Brad,

Enclosed are the results of the sample(s) submitted to our laboratory July 31, 2019 For your reference, these analyses have been assigned our service request number **K1906970**.

Analyses were performed according to our laboratory's NELAP-approved quality assurance program. The test results meet requirements of the current NELAP standards, where applicable, and except as noted in the laboratory case narrative provided. For a specific list of NELAP-accredited analytes, refer to the certifications section at www.alsglobal.com. All results are intended to be considered in their entirety, and ALS Group USA Corp. dba ALS Environmental (ALS) is not responsible for use of less than the complete report. Results apply only to the items submitted to the laboratory for analysis and individual items (samples) analyzed, as listed in the report.

Please contact me if you have any questions. My extension is 3356. You may also contact me via email at Kurt.Clarkson@alsglobal.com.

Respectfully submitted,

ALS Group USA, Corp. dba ALS Environmental

Kunt Clauson

Kurt Clarkson Sr. Project Manager

> ADDRESS 1317 S. 13th Avenue, Kelso, WA 98626 PHONE +1 360 577 7222 | FAX +1 360 636 1068 ALS Group USA, Corp. dba ALS Environmental



Narrative Documents

ALS Environmental—Kelso Laboratory 1317 South 13th Avenue, Kelso, WA 98626 Phone (360) 577-7222 Fax (360) 425-9096 www.alsglobal.com

RIGHT SOLUTIONS | RIGHT PARTNER

Page 2 of 49



Client: S.S. Papadopulos & Associates, Inc.

Project: Isotope Sampling

Service Request: K1906970 Date Received: 07/31/2019

Sample Matrix: Water

CASE NARRATIVE

All analyses were performed consistent with the quality assurance program of ALS Environmental. This report contains analytical results for samples for the Tier II level requested by the client.

Sample Receipt:

Three water samples were received for analysis at ALS Environmental on 07/31/2019. Any discrepancies upon initial sample inspection are annotated on the sample receipt and preservation form included within this report. The samples were stored at minimum in accordance with the analytical method requirements.

Metals:

No significant anomalies were noted with this analysis.

General Chemistry:

No significant anomalies were noted with this analysis.

Kunt Clauson

Approved by

Date

08/19/2019



SAMPLE DETECTION SUMMARY

LIENT ID: 02N23W15J01S	Lab ID: K1906970-001							
Analyte	Results	Flag	MDL	MRL	Units	Method		
Carbon, Dissolved Organic (DOC)	1.24			0.50	mg/L	SM 5310 C		
Solids, Total Dissolved	1260			5.0	mg/L	SM 2540 C		
Alkalinity as CaCO3, Total	323			15	mg/L	SM 2320 B		
Bromide	1.12			0.10	mg/L	300.0		
Chloride	86.2			1.0	mg/L	300.0		
рН	7.59				pH Units	SM 4500-H+ B		
Sulfate	531			20	mg/L	300.0		
Barium	28.8			4.2	ug/L	6010C		
Boron	709			21	ug/L	6010C		
Calcium	185000			21	ug/L	6010C		
Iron	1610			21	ug/L	6010C		
Magnesium	45900			5.3	ug/L	6010C		
Manganese	354			1.1	ug/L	6010C		
Potassium	5460			420	ug/L	6010C		
Sodium	164000			210	ug/L	6010C		

CLIENT ID: 02N23W15J02S	Lab ID: K1906970-002						
Analyte	Results	Flag	MDL	MRL	Units	Method	
Solids, Total Dissolved	909			5.0	mg/L	SM 2540 C	
Alkalinity as CaCO3, Total	244			15	mg/L	SM 2320 B	
Bromide	0.38			0.10	mg/L	300.0	
Chloride	43.3			1.0	mg/L	300.0	
рН	7.66				pH Units	SM 4500-H+ B	
Sulfate	400			20	mg/L	300.0	
Barium	21.7			4.2	ug/L	6010C	
Boron	480			21	ug/L	6010C	
Calcium	139000			21	ug/L	6010C	
Iron	1150			21	ug/L	6010C	
Magnesium	37100			5.3	ug/L	6010C	
Manganese	108			1.1	ug/L	6010C	
Potassium	5080			420	ug/L	6010C	
Sodium	101000			210	ug/L	6010C	

CLIENT ID: 02N23W15J03S	Lab ID: K1906970-003									
Analyte	Results	Flag	MDL	MRL	Units	Method				
Carbon, Dissolved Organic (DOC)	4.86			0.50	mg/L	SM 5310 C				
Solids, Total Dissolved	3290			5.0	mg/L	SM 2540 C				
Alkalinity as CaCO3, Total	1010			150	mg/L	SM 2320 B				
Bromide	1.59			0.10	mg/L	300.0				
Chloride	96.8			2.0	mg/L	300.0				
рН	6.89				pH Units	SM 4500-H+ B				
Sulfate	1530			100	mg/L	300.0				



SAMPLE DETECTION SUMMARY

CLIENT ID: 02N23W15J03S						
Analyte	Results	Flag	MDL	MRL	Units	Method
Barium	13.1			4.2	ug/L	6010C
Boron	2470			21	ug/L	6010C
Calcium	366000			21	ug/L	6010C
Iron	725			21	ug/L	6010C
Magnesium	241000			5.3	ug/L	6010C
Manganese	2220			1.1	ug/L	6010C
Potassium	18800			420	ug/L	6010C
Sodium	374000			210	ug/L	6010C



Sample Receipt Information

ALS Environmental—Kelso Laboratory 1317 South 13th Avenue, Kelso, WA 98626 Phone (360) 577-7222 Fax (360) 425-9096 www.alsglobal.com

RIGHT SOLUTIONS | RIGHT PARTNER

Page 6 of 49

SAMPLE CROSS-REFERENCE

SAMPLE #	CLIENT SAMPLE ID	DATE	<u>TIME</u>
K1906970-001	02N23W15J01S	7/30/2019	1022
K1906970-002	02N23W15J02S	7/30/2019	1055
K1906970-003	02N23W15J03S	7/30/2019	1115

									С						DY		C	001					sr# <u>K1906970</u>					
										1	0	1′	16	33	3								COC Setof COC#					
(ALS) Enuin	onm	enta	§	131	17 Sout	th 13th	Ave, I	Kelso,	WA 9						/ 800-(39 5-7:	222 / F	FAX (3	60) 63	36-10	68		CC	JC#		 D	- 4 - 5 4	
Project Name isotope sampling						1-	<u> </u>				Y	alsgio					1					[٦			Pag	e 1 of 1	
Designed Management	inger				1	F	3	484		2	140		Ĩ	707		180D												
Company TIDE SS Papa		05 + A3	s.		ERS											[
Address 416 NE Dall	las st	T. suite	201.0	amas	CONTAINERS					Sulfide 1	11)/						ĺ											
Phone # 360-566-711			WA	18607		B / pH			sa	n / Su	97(20		e		0.00	۰۰ در												
Sampler Signature	And	Wis R	han	~.	NUMBER OF	M 4500-H+ I	300.0 / NO2	300.0 / NO3	M 2540 C / TDS	M 4500-S2- D /	M 2320 B-1997(2011)	300.0 / Br	00.0 / Chloride	300.0 / SO4	SM 5310 C / TOC	5010C / Metats						Remarks						
		SAMPL	ING	Matrix			8	~		ω	<u>ی</u> .	ö	<u> </u>	ē	- Ø	ö	-	N	<u>_</u>	4	<u> </u>	Remarks	1					
CLIENT SAMPLE ID	LABID		rime																				4					
1.02N23W15J015 2.02N23W15J025		7/30/19 7/30/19			15 15		とと	~	5	$\frac{1}{2}$	5	~	v	~	7	ر د			_			MS/MSD						
302 N 23 UNIS JOBS			11:15		5	\vdash	レ	ī	レ	-	-		$\dot{}$	7	-	-							-					
4. 02N22WO FM025		7/30/19			5	と	V	10						_														
5.									_	Ť	-+	-	4	-	-	_							T					
6. 7.																												
								-										-	-									
8.												-+		-	-1			+	\neg									
9.										\neg									1									
10.																												
Report Requirements I. Routine Report: Method Blank, Surrogate, as required ii. Report Dup., MS, MSD as required	P.O.#	mound CSA		- L		Dis	solve	ed Me	tals:	AI .	As				B Ca	Cd i i Cd	Co (I Co	Cr Ci Cr	J F€ Cu	e Pl Fe	o Mg Pb I	nalyzed Min Mio Ni K Ag Mig Min Mio Ni K A	Ag Na	Se Sr	TI Sn \	-		
III. CLP Like Summary (no raw data)		hr.	lirement 48 hr.	ts	ecial	Instr	JCTIO	ns/C	omn	nents	5:				"Ind	licate	e Sta	ite Hy	/dro	carb	on P	rocedure: AK CA	WI No	rthwest	Other	(Circle	e One)	
IV. Data Validation Report	🔀 Sta																											
V.EDD		Requested Report D	ate																									
Relinquished By:	R	eceived By			Reli	nqu	ishe	∋d B	y:				R	969	ived	By	:				Re	linquished By:		w	Recei	ved By:		
signatura Katuleen Kuepper	Signature			Signat				Signature Cody Graves			P	Si	igna	ture			Signature	9										
Katuleen Kuepper Printed Name Unifed Water		ne CY		Printe	d Nar	ne						nted	Nafr S	ie					Pr	rinte	d Na	me	- I	Printed N	lame			
Firm 1 /30 /19 14.50 Date/Tirhe		0/19 1	4:50	Firm							Firr	1.0	r/r	9	11	XI	\mathcal{O}			rm				Firm				
Date/ I Imé	Date/Time			Date/T	ime						Dat	e/Tir	nle 🗍	/		0			Da	ate/∖	lime		1	Date/Tim	e			

AIS
$(\mathcal{A} \subset \mathcal{S})$

ALS		PC K	١
Cooler Receipt and Preservation Form		10-1-10	
Client SS Papadopulos/United Water Congervation Service Request K19	16970		
	-//0		
Received: $\frac{7}{3}$ $\frac{1}{19}$ Opened: $\frac{7}{31}$ $\frac{19}{19}$ By: $\frac{12}{19}$ Unloaded:	<u>_//3///1</u> E	By: <u>(7</u>	
1. Samples were received via? USPS Fed Ex UPS DHL PDX Courier	Hand Delivered		
2. Samples were received in: (circle) Cooler Box Envelope Other		NA	
3. Were custody seals on coolers? NA (?) N If yes, how many and where	? (Front	Г	
If present, were custody seals intact? (Y) N If present, were they sign	ed and dated?	Ì	N
Raw Corrected. Raw Corrected Corr. Thermometer Cooler/COC ID	Tracking Nur	mber	
Cooler Temp Cooler Temp Blank Temp Blank Factor ID NA	27 0745	7777N	IA Filed
0.4 0.2 4.8 4.6 -0.2 384 101163 78	21_11_	6263	
	••		
4. Packing material: Inserts (Baggies) Bubble Wrap Gel Packs) Wet Ice Dry Ice Slee	wes		
5. Were custody papers properly filled out (ink, signed, etc.)?		NA (Ŷ)	N
6. Were samples received in good condition (temperature, unbroken)? Indicate in the table below	<i>,</i>	NA (Y)	N
If applicable, tissue samples were received: Frozen Partially The	awed Thawed	\smile	,
7. Were all sample labels complete (i.e analysis, preservation, etc.)?		NA (Y)	N
8. Did all sample labels and tags agree with custody papers? Indicate major discrepancies in the to	ible on page 2.	NA (Y'	N
9. Were appropriate bottles/containers and volumes received for the tests indicated?		NA (Y)	Ν
10. Were the pH-preserved bottles (see SMO GEN SOP) received at the appropriate pH? Indicate in	the table below	NA Y	(N)
11. Were VOA vials received without headspace? Indicate in the table below.	(NA Y	N
12. Was C12/Res negative?	(NA Y	N
Sample ID on Bottle Sample ID on COC	Identified by:	<u> </u>	

Sample ID	Bottle Count Bottle Type		Head- space	Broke	рН	Reagent	Volume added	Reagent Lot Number	Initials	Time
02N 23W15J03S	1-250 mL, P				Х	Naolt	0.5mL	GENP/1-74-E	CG	1020
ىيىغى بانى مى مەنىرىكى خارىپ ب ىرىنىي ت كارىپ خارىپ بار		1	1							
				-			1		<u> </u>	

Votes, Discrepancies, & Resolutions:_____



Miscellaneous Forms

ALS Environmental—Kelso Laboratory 1317 South 13th Avenue, Kelso, WA 98626 Phone (360) 577-7222 Fax (360) 425-9096 www.alsglobal.com

RIGHT SOLUTIONS | RIGHT PARTNER

Page 10 of 49

Inorganic Data Qualifiers

- * The result is an outlier. See case narrative.
- # The control limit criteria is not applicable. See case narrative.
- B The analyte was found in the associated method blank at a level that is significant relative to the sample result as defined by the DOD or NELAC standards.
- E The result is an estimate amount because the value exceeded the instrument calibration range.
- J The result is an estimated value.
- U The analyte was analyzed for, but was not detected ("Non-detect") at or above the MRL/MDL. DOD-QSM 4.2 definition : Analyte was not detected and is reported as less than the LOD or as defined by the project. The detection limit is adjusted for dilution.
- i The MRL/MDL or LOQ/LOD is elevated due to a matrix interference.
- X See case narrative.
- Q See case narrative. One or more quality control criteria was outside the limits.
- H The holding time for this test is immediately following sample collection. The samples were analyzed as soon as possible after receipt by the laboratory.

Metals Data Qualifiers

- # The control limit criteria is not applicable. See case narrative.
- J The result is an estimated value.
- E The percent difference for the serial dilution was greater than 10%, indicating a possible matrix interference in the sample.
- M The duplicate injection precision was not met.
- N The Matrix Spike sample recovery is not within control limits. See case narrative.
- S The reported value was determined by the Method of Standard Additions (MSA).
- U The analyte was analyzed for, but was not detected ("Non-detect") at or above the MRL/MDL.
- DOD-QSM 4.2 definition : Analyte was not detected and is reported as less than the LOD or as defined by the project. The detection limit is adjusted for dilution.
- W The post-digestion spike for furnace AA analysis is out of control limits, while sample absorbance is less than 50% of spike absorbance.
- $i \,$ $\,$ The MRL/MDL or LOQ/LOD is elevated due to a matrix interference.
- X See case narrative.
- + The correlation coefficient for the MSA is less than 0.995.
- Q See case narrative. One or more quality control criteria was outside the limits.

Organic Data Qualifiers

- * The result is an outlier. See case narrative.
- # The control limit criteria is not applicable. See case narrative.
- A A tentatively identified compound, a suspected aldol-condensation product.
- B The analyte was found in the associated method blank at a level that is significant relative to the sample result as defined by the DOD or NELAC standards.
- C The analyte was qualitatively confirmed using GC/MS techniques, pattern recognition, or by comparing to historical data.
- D The reported result is from a dilution.
- E The result is an estimated value.
- J The result is an estimated value.
- N The result is presumptive. The analyte was tentatively identified, but a confirmation analysis was not performed.
- P The GC or HPLC confirmation criteria was exceeded. The relative percent difference is greater than 40% between the two analytical results.
- U The analyte was analyzed for, but was not detected ("Non-detect") at or above the MRL/MDL.
 DOD-QSM 4.2 definition : Analyte was not detected and is reported as less than the LOD or as defined by the project. The detection limit is adjusted for dilution.
- i The MRL/MDL or LOQ/LOD is elevated due to a chromatographic interference.
- X See case narrative.
- Q See case narrative. One or more quality control criteria was outside the limits.

Additional Petroleum Hydrocarbon Specific Qualifiers

- ${f F}$ The chromatographic fingerprint of the sample matches the elution pattern of the calibration standard.
- L The chromatographic fingerprint of the sample resembles a petroleum product, but the elution pattern indicates the presence of a greater amount of lighter molecular weight constituents than the calibration standard.
- H The chromatographic fingerprint of the sample resembles a petroleum product, but the elution pattern indicates the presence of a greater amount of heavier molecular weight constituents than the calibration standard.
- O The chromatographic fingerprint of the sample resembles an oil, but does not match the calibration standard.
- Y The chromatographic fingerprint of the sample resembles a petroleum product eluting in approximately the correct carbon range, but the elution pattern does not match the calibration standard.
- Z The chromatographic fingerprint does not resemble a petroleum product.

Page 11 of 49

ALS Group USA Corp. dba ALS Environmental (ALS) - Kelso State Certifications, Accreditations, and Licenses

Agency	Web Site	Number
Alaska DEH	http://dec.alaska.gov/eh/lab/cs/csapproval.htm	UST-040
Arizona DHS	http://www.azdhs.gov/lab/license/env.htm	AZ0339
Arkansas - DEQ	http://www.adeq.state.ar.us/techsvs/labcert.htm	88-0637
California DHS (ELAP)	http://www.cdph.ca.gov/certlic/labs/Pages/ELAP.aspx	2795
DOD ELAP	http://www.denix.osd.mil/edqw/Accreditation/AccreditedLabs.cfm	L16-58-R4
Florida DOH	http://www.doh.state.fl.us/lab/EnvLabCert/WaterCert.htm	E87412
Hawaii DOH	http://health.hawaii.gov/	-
ISO 17025	http://www.pjlabs.com/	L16-57
Louisiana DEQ	http://www.deq.louisiana.gov/page/la-lab-accreditation	03016
Maine DHS	http://www.maine.gov/dhhs/	WA01276
Minnesota DOH	http://www.health.state.mn.us/accreditation	053-999-457
Nevada DEP	http://ndep.nv.gov/bsdw/labservice.htm	WA01276
New Jersey DEP	http://www.nj.gov/dep/enforcement/oqa.html	WA005
New York - DOH	https://www.wadsworth.org/regulatory/elap	12060
North Carolina DEQ	https://deq.nc.gov/about/divisions/water-resources/water-resources- data/water-sciences-home-page/laboratory-certification-branch/non-field-lab- certification	605
Oklahoma DEQ	http://www.deq.state.ok.us/CSDnew/labcert.htm	9801
Oregon – DEQ (NELAP)	http://public.health.oregon.gov/LaboratoryServices/EnvironmentalLaborator yAccreditation/Pages/index.aspx	WA100010
South Carolina DHEC	http://www.scdhec.gov/environment/EnvironmentalLabCertification/	61002
Texas CEQ	http://www.tceq.texas.gov/field/qa/env_lab_accreditation.html	T104704427
Washington DOE	http://www.ecy.wa.gov/programs/eap/labs/lab-accreditation.html	C544
Wyoming (EPA Region 8)	https://www.epa.gov/region8-waterops/epa-region-8-certified-drinking-water-	-
Kelso Laboratory Website	www.alsglobal.com to our laboratory's NFLAP-approved quality assurance program A complete	NA

Analyses were performed according to our laboratory's NELAP-approved quality assurance program. A complete listing of specific NELAP-certified analytes, can be found in the certification section at www.ALSGlobal.com or at the accreditation bodies web site.

Please refer to the certification and/or accreditation body's web site if samples are submitted for compliance purposes. The states highlighted above, require the analysis be listed on the state certification if used for compliance purposes and if the method/anlayte is offered by that state.

Acronyms

ASTM	American Society for Testing and Materials
A2LA	American Association for Laboratory Accreditation
CARB	California Air Resources Board
CAS Number	Chemical Abstract Service registry Number
CFC	Chlorofluorocarbon
CFU	Colony-Forming Unit
DEC	Department of Environmental Conservation
DEQ	Department of Environmental Quality
DHS	Department of Health Services
DOE	Department of Ecology
DOH	Department of Health
EPA	U. S. Environmental Protection Agency
ELAP	Environmental Laboratory Accreditation Program
GC	Gas Chromatography
GC/MS	Gas Chromatography/Mass Spectrometry
LOD	Limit of Detection
LOQ	Limit of Quantitation
LUFT	Leaking Underground Fuel Tank
M MCL	Modified Maximum Contaminant Level is the highest permissible concentration of a substance allowed in drinking water as established by the USEPA.
MDL	Method Detection Limit
MPN	Most Probable Number
MRL	Method Reporting Limit
NA	Not Applicable
NC	Not Calculated
NCASI	National Council of the Paper Industry for Air and Stream Improvement
ND	Not Detected
NIOSH	National Institute for Occupational Safety and Health
PQL	Practical Quantitation Limit
RCRA	Resource Conservation and Recovery Act
SIM	Selected Ion Monitoring
TPH tr	Total Petroleum Hydrocarbons Trace level is the concentration of an analyte that is less than the PQL but greater than or equal to the MDL.

Analyst Summary report

Client:	S.S. Papadopulos & Associates, Inc.	Service Request: K1906970
Project:	Isotope Sampling/	

Sample Name:	02N23W15J01S	Date Collected:	07/30/19
Lab Code:	K1906970-001	Date Received:	07/31/19
Sample Matrix:	Water		

Analysis Method		Extracted/Digested By	Analyzed By
300.0			MRODRIGUEZ
6010C		YZOOK	AMCKORNEY
SM 2320 B			DBRADBURY
SM 2540 C			JMADISON
SM 4500-H+ B			ACHEATLEY
SM 4500-S2- D			BDITZLER
SM 5310 C			BDITZLER
Sample Name:	02N23W15J01S		Date Collected: 07/30/19
Lab Code:	K1906970-001.R01		Date Received: 07/31/19
Sample Matrix:	Water		
Analysis Method		Extracted/Digested By	Analyzed By
6010C		YZOOK	EMCALLISTER
Sample Name:	02N23W15J02S		Date Collected: 07/30/19
Lab Code:	K1906970-002		Date Received: 07/31/19
Sample Matrix:	Water		
L.			
Analysis Method		Extracted/Digested By	Analyzed By
300.0		- •	MRODRIGUEZ
6010C		YZOOK	AMCKORNEY
SM 2320 B			DBRADBURY
SM 2540 C			JMADISON
SM 4500-H+ B			ACHEATLEY
SM 4500-S2- D			BDITZLER
SM 5310 C			BDITZLER

Analyst Summary report

Client: Project:	S.S. Papadopulos & Associates, Inc. Isotope Sampling/		Service Request: K1906970
Sample Name: Lab Code: Sample Matrix:	02N23W15J02S K1906970-002.R01 Water		Date Collected: 07/30/19 Date Received: 07/31/19
Analysis Method 6010C		Extracted/Digested By YZOOK	Analyzed By EMCALLISTER
Sample Name: Lab Code: Sample Matrix:	02N23W15J03S K1906970-003 Water		Date Collected: 07/30/19 Date Received: 07/31/19
Analysis Method		Extracted/Digested By	Analyzed By
300.0 6010C SM 2320 B SM 2540 C SM 4500-H+ B		YZOOK	MRODRIGUEZ AMCKORNEY DBRADBURY JMADISON ACHEATLEY
SM 4500-S2- D SM 5310 C			BDITZLER BDITZLER
Sample Name: Lab Code: Sample Matrix:	02N23W15J03S K1906970-003.R01 Water		Date Collected: 07/30/19 Date Received: 07/31/19
Analysis Method 6010C		Extracted/Digested By YZOOK	Analyzed By EMCALLISTER



Sample Results

ALS Environmental—Kelso Laboratory 1317 South 13th Avenue, Kelso, WA 98626 Phone (360) 577-7222 Fax (360) 425-9096 www.alsglobal.com

RIGHT SOLUTIONS | RIGHT PARTNER

Page 16 of 49



Metals

ALS Environmental—Kelso Laboratory 1317 South 13th Avenue, Kelso, WA 98626 Phone (360) 577-7222 Fax (360) 425-9096 www.alsglobal.com

RIGHT SOLUTIONS | RIGHT PARTNER

Page 17 of 49

Analytical Report

Client:	S.S. Papadopulos & Associates, Inc.	Service Request:	K1906970
Project:	Isotope Sampling	Date Collected:	07/30/19 10:22
Sample Matrix:	Water	Date Received:	07/31/19 10:00
Sample Name: Lab Code:	02N23W15J01S K1906970-001	Basis:	NA

	Analysis							
Analyte Name	Method	Result	Units	MRL	Dil.	Date Analyzed	Date Extracted	Q
Barium	6010C	28.8	ug/L	4.2	1	08/02/19 14:30	08/01/19	
Boron	6010C	709	ug/L	21	1	08/02/19 14:30	08/01/19	
Calcium	6010C	185000	ug/L	21	1	08/02/19 14:30	08/01/19	
Iron	6010C	1610	ug/L	21	1	08/02/19 14:30	08/01/19	
Magnesium	6010C	45900	ug/L	5.3	1	08/05/19 14:31	08/01/19	
Manganese	6010C	354	ug/L	1.1	1	08/02/19 14:30	08/01/19	
Potassium	6010C	5460	ug/L	420	1	08/02/19 14:30	08/01/19	
Sodium	6010C	164000	ug/L	210	1	08/05/19 14:31	08/01/19	

Analytical Report

Client:	S.S. Papadopulos & Associates, Inc.	Service Request:	K1906970
Project:	Isotope Sampling	Date Collected:	07/30/19 10:55
Sample Matrix:	Water	Date Received:	07/31/19 10:00
Sample Name: Lab Code:	02N23W15J02S K1906970-002	Basis:	NA

	Analysis							
Analyte Name	Method	Result	Units	MRL	Dil.	Date Analyzed	Date Extracted	Q
Barium	6010C	21.7	ug/L	4.2	1	08/02/19 14:40	08/01/19	
Boron	6010C	480	ug/L	21	1	08/02/19 14:40	08/01/19	
Calcium	6010C	139000	ug/L	21	1	08/02/19 14:40	08/01/19	
Iron	6010C	1150	ug/L	21	1	08/02/19 14:40	08/01/19	
Magnesium	6010C	37100	ug/L	5.3	1	08/05/19 14:40	08/01/19	
Manganese	6010C	108	ug/L	1.1	1	08/02/19 14:40	08/01/19	
Potassium	6010C	5080	ug/L	420	1	08/02/19 14:40	08/01/19	
Sodium	6010C	101000	ug/L	210	1	08/05/19 14:40	08/01/19	

Analytical Report

Client:	S.S. Papadopulos & Associates, Inc.	Service Request:	K1906970
Project:	Isotope Sampling	Date Collected:	07/30/19 11:15
Sample Matrix:	Water	Date Received:	07/31/19 10:00
Sample Name: Lab Code:	02N23W15J03S K1906970-003	Basis:	NA

	Analysis							
Analyte Name	Method	Result	Units	MRL	Dil.	Date Analyzed	Date Extracted	Q
Barium	6010C	13.1	ug/L	4.2	1	08/02/19 14:43	08/01/19	
Boron	6010C	2470	ug/L	21	1	08/02/19 14:43	08/01/19	
Calcium	6010C	366000	ug/L	21	1	08/02/19 14:43	08/01/19	
Iron	6010C	725	ug/L	21	1	08/02/19 14:43	08/01/19	
Magnesium	6010C	241000	ug/L	5.3	1	08/02/19 14:43	08/01/19	
Manganese	6010C	2220	ug/L	1.1	1	08/02/19 14:43	08/01/19	
Potassium	6010C	18800	ug/L	420	1	08/02/19 14:43	08/01/19	
Sodium	6010C	374000	ug/L	210	1	08/05/19 14:43	08/01/19	



General Chemistry

ALS Environmental—Kelso Laboratory 1317 South 13th Avenue, Kelso, WA 98626 Phone (360) 577-7222 Fax (360) 425-9096 www.alsglobal.com

RIGHT SOLUTIONS | RIGHT PARTNER

Page 21 of 49

Analytical Report

Client:	S.S. Papadopulos & Associates, Inc.	Service Request: K1906970
Project:	Isotope Sampling	Date Collected: 07/30/19 10:22
Sample Matrix:	Water	Date Received: 07/31/19 10:00
Sample Name: Lab Code:	02N23W15J01S K1906970-001	Basis: NA

Analyte Name	Analysis Method	Result	Units	MRL	Dil.	Date Analyzed Q	2
Alkalinity as CaCO3, Total	SM 2320 B	323	mg/L	15	1	08/06/19 20:42	
Bromide	300.0	1.12	mg/L	0.10	2	07/31/19 12:24	
Chloride	300.0	86.2	mg/L	1.0	10	07/31/19 11:28	
Nitrate as Nitrogen	300.0	ND U	mg/L	0.10	2	07/31/19 12:24	
Nitrite as Nitrogen	300.0	ND U	mg/L	0.10	2	07/31/19 12:24	
pH	SM 4500-H+ B	7.59	pH Units	-	1	07/31/19 11:56 H	
Sulfate	300.0	531	mg/L	20	100	07/31/19 13:35	
Total Sulfide	SM 4500-S2- D	ND U	mg/L	0.050	1	08/02/19 13:12	

Analytical Report

Client:	S.S. Papadopulos & Associates, Inc.	Service Request: K1906970
Project:	Isotope Sampling	Date Collected: 07/30/19 10:22
Sample Matrix:	Water	Date Received: 07/31/19 10:00
Sample Name: Lab Code:	02N23W15J01S K1906970-001	Basis: NA

Analyte Name	Analysis Method	Result	Units	MRL	Dil.	Date Analyzed	Q
Carbon, Dissolved Organic (DOC)	SM 5310 C	1.24	mg/L	0.50	1	08/02/19 12:28	
Solids, Total Dissolved	SM 2540 C	1260	mg/L	5.0	1	08/05/19 07:10	

Analytical Report

Client:	S.S. Papadopulos & Associates, Inc.	Service Request: K1906970	
Project:	Isotope Sampling	Date Collected: 07/30/19 10:5:	5
Sample Matrix:	Water	Date Received: 07/31/19 10:00	0
Sample Name: Lab Code:	02N23W15J02S K1906970-002	Basis: NA	

Analyte Name	Analysis Method	Result	Units	MRL	Dil.	Date Analyzed Q
Alkalinity as CaCO3, Total	SM 2320 B	244	mg/L	15	1	08/06/19 20:42
Bromide	300.0	0.38	mg/L	0.10	2	07/31/19 14:16
Chloride	300.0	43.3	mg/L	1.0	10	07/31/19 20:36
Nitrate as Nitrogen	300.0	ND U	mg/L	0.10	2	07/31/19 14:16
Nitrite as Nitrogen	300.0	ND U	mg/L	0.10	2	07/31/19 14:16
pH	SM 4500-H+ B	7.66	pH Units	-	1	07/31/19 11:58 H
Sulfate	300.0	400	mg/L	20	100	07/31/19 20:46
Total Sulfide	SM 4500-S2- D	ND U	mg/L	0.050	1	08/02/19 13:12

Analytical Report

Client:	S.S. Papadopulos & Associates, Inc.	Service Request:	K1906970
Project:	Isotope Sampling	Date Collected:	07/30/19 10:55
Sample Matrix:	Water	Date Received:	07/31/19 10:00
Sample Name: Lab Code:	02N23W15J02S K1906970-002	Basis:	NA

Analyte Name	Analysis Method	Result	Units	MRL	Dil.	Date Analyzed	Q
Carbon, Dissolved Organic (DOC)	SM 5310 C	ND U	mg/L	0.50	1	08/02/19 13:34	
Solids, Total Dissolved	SM 2540 C	909	mg/L	5.0	1	08/05/19 07:10	

Analytical Report

Client:	S.S. Papadopulos & Associates, Inc.	Service Request: K1906970
Project:	Isotope Sampling	Date Collected: 07/30/19 11:15
Sample Matrix:	Water	Date Received: 07/31/19 10:00
Sample Name: Lab Code:	02N23W15J03S K1906970-003	Basis: NA

Analyte Name	Analysis Method	Result	Units	MRL	Dil.	Date Analyzed Q
Alkalinity as CaCO3, Total	SM 2320 B	1010	mg/L	150	10	08/08/19 05:14
Bromide	300.0	1.59	mg/L	0.10	2	07/31/19 14:26
Chloride	300.0	96.8	mg/L	2.0	20	07/31/19 20:56
Nitrate as Nitrogen	300.0	ND U	mg/L	0.10	2	07/31/19 14:26
Nitrite as Nitrogen	300.0	ND U	mg/L	0.10	2	07/31/19 14:26
рН	SM 4500-H+ B	6.89	pH Units	-	1	07/31/19 11:59 H
Sulfate	300.0	1530	mg/L	100	500	07/31/19 21:06
Total Sulfide	SM 4500-S2- D	ND U	mg/L	0.050	1	08/02/19 13:12

Analytical Report

Client:	S.S. Papadopulos & Associates, Inc.	Service Request: K1906970
Project:	Isotope Sampling	Date Collected: 07/30/19 11:15
Sample Matrix:	Water	Date Received: 07/31/19 10:00
Sample Name: Lab Code:	02N23W15J03S K1906970-003	Basis: NA

Analyte Name	Analysis Method	Result	Units	MRL	Dil.	Date Analyzed	Q
Carbon, Dissolved Organic (DOC)	SM 5310 C	4.86	mg/L	0.50	1	08/02/19 15:15	
Solids, Total Dissolved	SM 2540 C	3290	mg/L	5.0	1	08/05/19 07:10	



QC Summary Forms

ALS Environmental—Kelso Laboratory 1317 South 13th Avenue, Kelso, WA 98626 Phone (360) 577-7222 Fax (360) 425-9096 www.alsglobal.com

RIGHT SOLUTIONS | RIGHT PARTNER

Page 28 of 49



Metals

ALS Environmental—Kelso Laboratory 1317 South 13th Avenue, Kelso, WA 98626 Phone (360) 577-7222 Fax (360) 425-9096 www.alsglobal.com

RIGHT SOLUTIONS | RIGHT PARTNER

Page 29 of 49

Analytical Report

Client:	S.S. Papadopulos & Associates, Inc.	Service Request:	K1906970
Project:	Isotope Sampling	Date Collected:	NA
Sample Matrix:	Water	Date Received:	NA
Sample Name: Lab Code:	Method Blank KQ1910752-07	Basis:	NA

	Analysis							
Analyte Name	Method	Result	Units	MRL	Dil.	Date Analyzed	Date Extracted	Q
Barium	6010C	ND U	ug/L	4.2	1	08/02/19 14:26	08/01/19	
Boron	6010C	ND U	ug/L	21	1	08/02/19 14:26	08/01/19	
Calcium	6010C	37	ug/L	21	1	08/02/19 14:26	08/01/19	
Iron	6010C	ND U	ug/L	21	1	08/02/19 14:26	08/01/19	
Magnesium	6010C	ND U	ug/L	5.3	1	08/02/19 14:26	08/01/19	
Manganese	6010C	ND U	ug/L	1.1	1	08/02/19 14:26	08/01/19	
Potassium	6010C	ND U	ug/L	420	1	08/02/19 14:26	08/01/19	
Sodium	6010C	ND U	ug/L	210	1	08/05/19 14:26	08/01/19	

QA/QC Report

Client:	S.S. Papadopulos & Associates, Inc.	Service Request:	K1906970
Project:	Isotope Sampling	Date Collected:	07/30/19
Sample Matrix:	Water	Date Received:	07/31/19
		Date Analyzed:	08/02/19 - 08/05/19
		Date Extracted:	08/1/19
	Matrix Spike Summary		
	Total Metals		
Sample Name:	02N23W15J01S	Units:	ug/L
Lab Code:	K1906970-001	Basis:	NA
Analysis Method:	6010C		
Prep Method:	EPA CLP ILM04.0		

Matrix Spike KQ1910752-10

Analyte Name	Sample Result	Result	Spike Amount	% Rec	% Rec Limits
Barium	28.8	1090	1000	106	75-125
Boron	709	1170	500	92	75-125
Calcium	185000	192000	10000	71 #	75-125
Iron	1610	2620	1000	102	75-125
Magnesium	45900	55000	10000	90 #	75-125
Manganese	354	819	500	93	75-125
Potassium	5460	15600	10000	102	75-125
Sodium	164000	171000	10000	70 #	75-125

Results flagged with an asterisk (*) indicate values outside control criteria.

Results flagged with a pound (#) indicate the control criteria is not applicable.

Percent recoveries and relative percent differences (RPD) are determined by the software using values in the calculation which have not been rounded.

QA/QC Report

Client:	S.S. Papadopulos & Associates, Inc.	Service Request:	K1906970
Project	Isotope Sampling	Date Collected:	07/30/19
Sample Matrix:	Water	Date Received:	07/31/19
		Date Analyzed:	08/02/19 - 08/05/19

Replicate Sample Summary Total Metals

Sample Name:	02N23W15J01S					Units: ug/L	
Lab Code:	K1906970-001					Basis: NA	
Analyte Name	Analysis Method	MRL	Sample Result	Duplicate Sample KQ1910752-09 Result	Average	RPD	RPD Limit
Barium	6010C	4.2	28.8	28.1	28.5	2	20
Boron	6010C	21	709	656	683	8	20
Calcium	6010C	21	185000	183000	184000	1	20
Iron	6010C	21	1610	1590	1600	1	20
Magnesium	6010C	5.3	45900	46600	46300	2	20
Manganese	6010C	1.1	354	354	354	<1	20
Potassium	6010C	420	5460	5450	5460	<1	20
Sodium	6010C	210	164000	166000	165000	1	20

Results flagged with an asterisk (*) indicate values outside control criteria.

Results flagged with a pound (#) indicate the control criteria is not applicable.

Percent recoveries and relative percent differences (RPD) are determined by the software using values in the calculation which have not been rounded.

QA/QC Report

Client:	S.S. Papadopulos & Associates, Inc.
Project:	Isotope Sampling
Sample Matrix:	Water

Service Request: K1906970 Date Analyzed: 08/02/19 - 08/05/19

Lab Control Sample Summary Total Metals

Units:ug/L Basis:NA

Lab Control Sample KQ1910752-08

Analyte Name	Analytical Method	Result	Spike Amount	% Rec	% Rec Limits
Barium	6010C	5300	5000	106	80-120
Boron	6010C	529	500	106	80-120
Calcium	6010C	13200	12500	105	80-120
Iron	6010C	2620	2500	105	80-120
Magnesium	6010C	12000	12500	96	80-120
Manganese	6010C	1200	1250	96	80-120
Potassium	6010C	13900	12500	111	80-120
Sodium	6010C	12300	12500	99	80-120



General Chemistry

ALS Environmental—Kelso Laboratory 1317 South 13th Avenue, Kelso, WA 98626 Phone (360) 577-7222 Fax (360) 425-9096 www.alsglobal.com

RIGHT SOLUTIONS | RIGHT PARTNER

Page 34 of 49

Analytical Report

Client:	S.S. Papadopulos & Associates, Inc.	Service Request:	K1906970
Project:	Isotope Sampling	Date Collected:	NA
Sample Matrix:	Water	Date Received:	NA
Sample Name: Lab Code:	Method Blank K1906970-MB1	Basis:	NA

Analyte Name	Analysis Method	Result	Units	MRL	Dil.	Date Analyzed	Q
Alkalinity as CaCO3, Total	SM 2320 B	ND U	mg/L	15	1	08/06/19 20:42	
Bromide	300.0	ND U	mg/L	0.050	1	07/31/19 11:18	
Chloride	300.0	ND U	mg/L	0.10	1	07/31/19 11:18	
Nitrate as Nitrogen	300.0	ND U	mg/L	0.050	1	07/31/19 11:18	
Nitrite as Nitrogen	300.0	ND U	mg/L	0.050	1	07/31/19 11:18	
Sulfate	300.0	ND U	mg/L	0.20	1	07/31/19 11:18	
Total Sulfide	SM 4500-S2- D	ND U	mg/L	0.050	1	08/02/19 13:12	

Analytical Report

Client:	S.S. Papadopulos & Associates, Inc.	Service Request:	K1906970
Project:	Isotope Sampling	Date Collected:	NA
Sample Matrix:	Water	Date Received:	NA
Sample Name: Lab Code:	Method Blank K1906970-MB1	Basis:	NA

Analyte Name	Analysis Method	Result	Units	MRL	Dil.	Date Analyzed	Q
Carbon, Dissolved Organic (DOC)	SM 5310 C	ND U	mg/L	0.50	1	08/02/19 14:42	
Solids, Total Dissolved	SM 2540 C	ND U	mg/L	5.0	1	08/05/19 07:10	

Analytical Report

Client:	S.S. Papadopulos & Associates, Inc.	Service Request: K1906970
Project:	Isotope Sampling	Date Collected: NA
Sample Matrix:	Water	Date Received: NA
Sample Name: Lab Code:	Method Blank K1906970-MB2	Basis: NA

	Analysis						
Analyte Name	Method	Result	Units	MRL	Dil.	Date Analyzed	Q
Alkalinity as CaCO3, Total	SM 2320 B	ND U	mg/L	15	1	08/08/19 05:14	

Analytical Report

Client:	S.S. Papadopulos & Associates, Inc.	Service Request: K1906970
Project:	Isotope Sampling	Date Collected: NA
Sample Matrix:	Water	Date Received: NA
Sample Name: Lab Code:	Method Blank K1906970-MB2	Basis: NA

	Analysis						
Analyte Name	Method	Result	Units	MRL	Dil.	Date Analyzed	Q
Solids, Total Dissolved	SM 2540 C	ND U	mg/L	5.0	1	08/05/19 07:10	

QA/QC Report

Client:	S.S. Papadopulos & Associates, Inc.	Service Request:K1906970
Project:	Isotope Sampling	Date Collected:07/30/19
Sample Matrix:	Water	Date Received: 07/31/19
		Date Analyzed:8/2/19
	Matrix Spike Summary	
	General Chemistry Parameters	
Sample Name:	02N23W15J01S	Units:mg/L
Lab Code:	K1906970-001	Basis:NA

Matrix Spike K1906970-001MS

Analyte Name	Method	Sample Result	Result	Spike Amount	% Rec	% Rec Limits
Carbon, Dissolved Organic (DOC)	SM 5310 C	1.24	26.5	25.0	101	83-117

Results flagged with an asterisk (\ast) indicate values outside control criteria.

Results flagged with a pound (#) indicate the control criteria is not applicable.

Percent recoveries and relative percent differences (RPD) are determined by the software using values in the calculation which have not been rounded.

QA/QC Report

Client:	S.S. Papadopulos & Associates, Inc.
Project:	Isotope Sampling
Sample Matrix:	Water

Duplicate Matrix Spike Summary General Chemistry Parameters

Sample Name:	02N23W15J01S		Units:mg/L
Lab Code:	K1906970-001		Basis:NA
		Matrix Spike	Duplicate Matrix Spike
		K1906970-001MS	K1906970-001DMS

Analvte Name	Method	Sample Result	Result	Spike Amount	% Rec	Result	Spike Amount	% Rec	% Rec Limits	RPD	RPD Limit
Total Sulfide	SM 4500-S2- D	ND U	0.186	0.193	96	0.180	0.193	93	69-123	3	20
Chloride	300.0	86.2	125	40.0	96	124	40.0	96	90-110	<1	20
Bromide	300.0	1.12	9.15	8.00	100	9.23	8.00	101	90-110	<1	20
Nitrate as Nitrogen	300.0	ND U	7.78	8.00	97	7.88	8.00	99	90-110	1	20
Sulfate	300.0	531	932	400	100	929	400	99	90-110	<1	20
Nitrite as Nitrogen	300.0	ND U	7.98	8.00	100	8.07	8.00	101	90-110	1	20

Results flagged with an asterisk (*) indicate values outside control criteria.

Results flagged with a pound (#) indicate the control criteria is not applicable.

Percent recoveries and relative percent differences (RPD) are determined by the software using values in the calculation which have not been rounded.

Service Request:K1906970 Date Collected:07/30/19 Date Received:07/31/19

Date Analyzed:07/31/19 - 08/02/19

QA/QC Report

Client:	S.S. Papadopulos & Associates, Inc.	Service Request:	K1906970
Project	Isotope Sampling	Date Collected:	07/30/19
Sample Matrix:	Water	Date Received:	07/31/19
		Date Analyzed:	07/31/19 - 08/06/19

Replicate Sample Summary General Chemistry Parameters

Sample Name:	02N23W15J01	S				Unit	s: mg/L	
Lab Code:	K1906970-001					Basi	s: NA	
Angleta Nomo		Analysis Method	MRL	Sample Result	Duplicate Sample K1906970- 001DUP Result	A	RPD	RPD Limit
Analyte Name Bromide		300.0	0.10	1.12	1.12	Average 1.12	<1 <1	20
Carbon, Dissolved Organi	c (DOC)	SM 5310 C	0.50	1.12	1.12	1.12	9	10
Chloride	- ()	300.0	1.0	86.2	86.1	86.2	<1	20
Nitrate as Nitrogen		300.0	0.10	ND U	ND U	NC	NC	20
Solids, Total Dissolved		SM 2540 C	5.0	1260	1300	1280	3	5
Sulfate		300.0	20	531	532	532	<1	20
Total Sulfide		SM 4500-S2- D	0.050	ND U	ND U	NC	NC	20
Alkalinity as CaCO3, Tota	al	SM 2320 B	15	323	319	321	1	20
Nitrite as Nitrogen		300.0	0.10	ND U	ND U	NC	NC	20

Results flagged with an asterisk (*) indicate values outside control criteria.

Results flagged with a pound (#) indicate the control criteria is not applicable.

Client: Project Sample Matrix:	S.S. Papadopulos & Associ Isotope Sampling Water	ates, Inc.		S	Service Request: Date Collected: Date Received: Date Analyzed:	07/30/19 07/31/19)
		-	ple Summary				
		General Chemis	stry Parameter	S			
Sample Name:	02N23W15J01S				Units:	pH Uni	ts
Lab Code:	K1906970-001				Basis:	NA	
			Sample	Duplicate Sample K1906970- 001DUP			
Analyte Name	Analysis N	Method MRL	Result	Result	Average	RPD	RPD Limit
pH	SM 4500	-H+B -	7.59	7.67	7.63	1	20

Results flagged with an asterisk (*) indicate values outside control criteria.

Results flagged with a pound (#) indicate the control criteria is not applicable.

QA/QC Report

Client: Project Sample Matrix:	S.S. Papadopulos Isotope Sampling Water		Inc.			Service Request: Date Collected: Date Received:	07/30/1	9
						Date Analyzed:	08/02/1	9 - 08/05/19
			Replicate Sa	ample Summa	ary			
		G	eneral Cher	nistry Param	eters			
Sample Name:	02N23W15J02S					Units	mg/L	
Lab Code:	K1906970-002					Basis	NA	
					Duplicate Sample K1906970-			
		Analysis		Sample	002DUP			
Analyte Name		Method	MRL	Result	Result	Average	RPD	RPD Limit
Carbon, Dissolved Organ	ic (DOC)	SM 5310 C	0.50	ND U	ND U	NC	NC	10
Solids, Total Dissolved	1	SM 2540 C	5.0	909	906	907	<1	5

Results flagged with an asterisk (*) indicate values outside control criteria.

Results flagged with a pound (#) indicate the control criteria is not applicable.

QA/QC Report

Client: Project Sample Matrix:	S.S. Papadopulos Isotope Sampling Water		Inc.			Service Request: Date Collected: Date Received: Date Analyzed:	07/30/19 07/31/19	9
			-	ample Summa mistry Parame	·	2		
Sample Name: Lab Code:	02N23W15J03S K1906970-003				Duplicate Sample	Units: Basis:	mg/L NA	
Analyte Name Carbon, Dissolved Organ	ic (DOC)	Analysis Method SM 5310 C	MRL 0.50	Sample Result 4.86	K1906970- 003DUP Result 4.80	Average 4.83	RPD	RPD Limit 10

Results flagged with an asterisk (*) indicate values outside control criteria.

Results flagged with a pound (#) indicate the control criteria is not applicable.

QA/QC Report

Client:	S.S. Papadopulos & Associates, Inc.
Project:	Isotope Sampling
Sample Matrix:	Water

Lab Control Sample Summary General Chemistry Parameters

Service Request: K1906970 Date Analyzed: 07/31/19 - 08/06/19

> Units:mg/L Basis:NA

Lab Control Sample K1906970-LCS1

Analyte Name	Analytical Method	Result	Spike Amount	% Rec	% Rec Limits
Alkalinity as CaCO3, Total	SM 2320 B	164	163	101	90-110
Bromide	300.0	2.49	2.50	100	90-110
Carbon, Dissolved Organic (DOC)	SM 5310 C	24.8	25.0	99	83-117
Chloride	300.0	4.76	5.00	95	90-110
Nitrate as Nitrogen	300.0	2.43	2.50	97	90-110
Nitrite as Nitrogen	300.0	2.48	2.50	99	90-110
Solids, Total Dissolved	SM 2540 C	899	922	97	85-115
Sulfate	300.0	4.94	5.00	99	90-110
Total Sulfide	SM 4500-S2- D	0.190	0.193	98	85-106

QA/QC Report

Client:	S.S. Papadopulos & Associates, Inc.
Project:	Isotope Sampling
Sample Matrix:	Water

Service Request: K1906970 **Date Analyzed:** 07/31/19

Lab Control Sample Summary General Chemistry Parameters

Units:pH Units Basis:NA

	K1906970-L	LCS1				
Analyte Name	Analytical Method	Result	Spike Amount	% Rec	% Rec Limits	
pН	SM 4500-H+ B	9.26	9.34	99	85-115	

Lab Control Sample

QA/QC Report

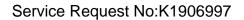
Client: Project: Sample Matrix:	S.S. Papadopulos & Associates, Inc. Isotope Sampling Water		Service Requ Date Analyze Date Extract	ed: 08/06/	
		Control Sample Summary calinity as CaCO3, Total			
Analysis Method: Prep Method:	SM 2320 B None		Units: Basis: Analysis Lot	mg/L NA 64612	9
Sample Name Lab Control Sample	Lab Code K1906970-LCS2	Result 162	Spike Amount 163	% Rec 99	% Rec Limits 90-110

QA/QC Report

Client: Project: Sample Matrix:	S.S. Papadopulos & Associates, Inc Isotope Sampling Water		Service Requ Date Analyze Date Extract	ed: 08/08/19	
		Control Sample Summary kalinity as CaCO3, Total			
Analysis Method: Prep Method:	SM 2320 B None		Units: Basis: Analysis Lot:	mg/L NA 646535	
Sample Name Lab Control Sample	Lab Code K1906970-LCS3	Result 161	Spike Amount 163	% Rec 99	% Rec Limits 90-110

QA/QC Report

Client: Project: Sample Matrix:	S.S. Papadopulos & Asso Isotope Sampling Water	ciates, Inc.		Service Req Date Analyz Date Extrac	zed:	K190697 08/08/19 NA	
			Sample Summary as CaCO3, Total				
Analysis Method:	SM 2320 B			Units:		mg/L	
Prep Method:	None			Basis:		NA	
				Analysis Lo	t:	646535	
Sample Name	Lab Code		Result	Spike Amount	% Rec	2	% Rec Limits
Lab Control Sample	K1906970)-LCS4	163	163	100		90-110





Brad Bessinger S.S. Papadopulos & Associates, Inc. 416 NE Dallas St., Suite 201 Camas, WA 98607

Laboratory Results for: Isotope Sampling

Dear Brad,

Enclosed are the results of the sample(s) submitted to our laboratory August 01, 2019 For your reference, these analyses have been assigned our service request number **K1906997**.

Analyses were performed according to our laboratory's NELAP-approved quality assurance program. The test results meet requirements of the current NELAP standards, where applicable, and except as noted in the laboratory case narrative provided. For a specific list of NELAP-accredited analytes, refer to the certifications section at www.alsglobal.com. All results are intended to be considered in their entirety, and ALS Group USA Corp. dba ALS Environmental (ALS) is not responsible for use of less than the complete report. Results apply only to the items submitted to the laboratory for analysis and individual items (samples) analyzed, as listed in the report.

Please contact me if you have any questions. My extension is 3356. You may also contact me via email at Kurt.Clarkson@alsglobal.com.

Respectfully submitted,

ALS Group USA, Corp. dba ALS Environmental

Kunt Clauson

Kurt Clarkson Sr. Project Manager

> ADDRESS 1317 S. 13th Avenue, Kelso, WA 98626 PHONE +1 360 577 7222 | FAX +1 360 636 1068 ALS Group USA, Corp. dba ALS Environmental



Narrative Documents

ALS Environmental—Kelso Laboratory 1317 South 13th Avenue, Kelso, WA 98626 Phone (360) 577-7222 Fax (360) 425-9096 www.alsglobal.com

RIGHT SOLUTIONS | RIGHT PARTNER

Page 2 of 37



Client: S.S. Papadopulos & Associates, Inc.

Project: Isotope Sampling

Service Request: K1906997 Date Received: 08/01/2019

Sample Matrix: Water

CASE NARRATIVE

All analyses were performed consistent with the quality assurance program of ALS Environmental. This report contains analytical results for samples for the Tier II level requested by the client.

Sample Receipt:

One water sample was received for analysis at ALS Environmental on 08/01/2019. Any discrepancies upon initial sample inspection are annotated on the sample receipt and preservation form included within this report. The samples were stored at minimum in accordance with the analytical method requirements.

Metals:

No significant anomalies were noted with this analysis.

General Chemistry:

No significant anomalies were noted with this analysis.

Kunt Clauson

Approved by

Date

08/20/2019

Page 3 of 37



SAMPLE DETECTION SUMMARY

CLIENT ID: 02N22W07M025		Lab	ID: K1906	997-001		
Analyte	Results	Flag	MDL	MRL	Units	Method
Carbon, Dissolved Organic (DOC)	1.29			0.50	mg/L	SM 5310 C
Solids, Total Dissolved	980			5.0	mg/L	SM 2540 C
Alkalinity as CaCO3, Total	326			15	mg/L	SM 2320 B
Bromide	0.61			0.10	mg/L	300.0
Chloride	49.8			1.0	mg/L	300.0
рН	7.53				pH Units	SM 4500-H+ B
Sulfate	302			20	mg/L	300.0
Barium	23.9			4.2	ug/L	6010C
Boron	642			21	ug/L	6010C
Calcium	129000			42	ug/L	6010C
Iron	1470			21	ug/L	6010C
Magnesium	44800			5.3	ug/L	6010C
Manganese	307			1.1	ug/L	6010C
Potassium	5310			420	ug/L	6010C
Sodium	121000			210	ug/L	6010C



Sample Receipt Information

ALS Environmental—Kelso Laboratory 1317 South 13th Avenue, Kelso, WA 98626 Phone (360) 577-7222 Fax (360) 425-9096 www.alsglobal.com

RIGHT SOLUTIONS | RIGHT PARTNER

Page 5 of 37

Client:S.S. Papadopulos & Associates, Inc.Project:Isotope Sampling

SAMPLE CROSS-REFERENCE

<u>SAMPLE #</u>	CLIENT SAMPLE ID	DATE	TIME
K1906997-001	02N22W07M025	7/31/2019	1415

		I I						С	HAI	IN C	OF C	CUS	то	DY		001					SR#
									1	0	11	16	33	}							COC Setof
(ALS) Enuir		· · · · · · · · · · · · · · · · · · · ·	13	17 Sout	h 13th	Ave, H	Keiso,	WA 9		-	-				695-722	2 / FAX	(360)	636-10			COC#
Project Name PEISOTOPE SAW		umber:		1	1	<u> </u>		<u> </u>		· · · ·	aisglot									1	Page 1 of
Project Manager Brad Bess				-	F		40H	6	,	14D		100			180D						1
Company Month SS Papa	n don ul	Ins + Ars		RS.							Т							Τ	Т		, 99 t
Address			2607	TAINE	ĺ				Sulfide T	È											1 haden
Phone # Phone	email	essinger Ossoa.	COM	S	B/pH			so	INS / O	97(20				D D D	-			1			
916 NE Dallas St. S Phone# <u>310 NE Dattas</u> V Sampler Signature 310-566-7	19 Sampler F	Printed Name		ROF	± ±	8	ß	C/T	S2- E	B-195		horide	5	C/T	detais			1			
	(\	ndtew Ph	~~~	NUMBER OF CONTAINERS	SM 4500-H+	300.0 / NO2	300.0 / NO3	SM 2540 C / TDS	SM 4500-S2- D /	SM 2320 B-1997(2011).	300.0 / Br	300.0 / Chłoride	300.0 / SO4	SM 5310 C / TOC	5010C / Metals T					Remarks	
CLIENT SAMPLE ID	LABID	SAMPLING Date Time	Matrix									.67			<u> </u>				<u>v</u>	Komano	
1. 02N22WOTINOIS		7131/m		5	2		~~	~	-		\leq	∻	6		~		-				
2.02 N 22WO7MO2S		7/31/19 14:15		5	600m	5	レ	~	~	4	~	~	~	~	~						
3.02 NIZZWOTMOSS		7-13:/19		5		<u> </u>				~	-		- Line	6			~~~~~		سدىمىتىرم	and a second	
4. 5.									_									I			
5. 6.									_			_	_								
7.						-+		-+					-+				<u> </u>	<u> </u>			
8.						\rightarrow		-+	-		-+	_		_				 			
9.					-+		-		-+	+		\rightarrow				_					
10.							+	+	-+	_		+				+					
Report Requirements	Invo	ice Information		Ł	. 1					1											
I. Routine Report: Method	P.O.#				-				_											nalyzed	
Blank, Surrogate, as required	GSA GSA	Mound Basin																			Na Se Sr TI Sn V Zn Hg
II. Report Dup., MS, MSD as required		······									Sb E	Ba E									g Na Se Sr Ti Sn V Zn Hg
III. CLP Like Summary		und Requiremen	ts Sp	ecial	Instri	uctio	ns/C	omm	ents				L	*Indi	icate	State	Hydr	ocart	on F	Procedure: AK CA V	VI Northwest Other (Circle One)
(no raw data)	24 5 D)ay																			
IV. Data Validation Report	-X Sta	andard																			
V. EDD	F	Requested Report Date																			
Relinquished By:		eceived By:	1	Reli	nqu	ishe	d B	y:				Re	ecei	ved	By:		-	••	Re	linquished By:	Received By:
Signature //	Signature		Signa								natur			Gr	^ai	Jes	, [t	Signa	ture		Signature
Kuthleen Kuepper Printed Name United Water Firm 7/31/19 Date/Time	Printed Nar	ne E×	Printe	d Nan	ne						ited N			5				rinte	d Na	me	Printed Name
+1m +131/19	Firm <u> 구/31/1</u> Date/Time	19 唐15:15	Firm							Firm	81		9	0	94	5	F	irm			Firm
Date/ Lime	Date/Time		Date/1	ime						Date	e/Tim	ne'	,				0	ate/	Time		Date/Time

A	LS			Cooler	Rece	int an	nd Pro	eserva	ation I	Form			P	c_{(~
a	Panadal	Marc		COORT	ILUUU	.pt us					, Ć	699-	7		
Client _	1 8/1/1	9(Opened:	8/1/1	9	By		$\frac{1}{6}$	e Reque	est KI S nloaded		1/19	By:(G	
2. Sam	ples were rece ples were rece e <u>custody seal</u>	eived in: (cire	· · ·	Fed Ex Cooler	Box	/ PS : . N	DH Envelo If y	ре	PDX Othe w many		er Han ere?1	nd Delivered Front	1	NA	
	esent, were cu	_		Ø)	N					igned and			Ø	N
Raw Cocler Tel	Corrected.	Raw	Corrected Temp Blank	Corr. Factor	The	rmome ID			/COC ID	NA		Tracking N	lumber	NA	Filed
1.9	2-1	5.5	5.7	+0.2	3	94		1011	63	5	3597	8710	7870	, 	ļ
·		<u> </u>	·.	- <u></u>	<u> </u>								. <u> </u>		
		┟┼			┨							· · · · · · · · · · · · · · · · · · ·			
					<u> </u>										+
4. Pacl	king material:	Inserts i	Baggies	Bubble W	rad	Gel Pa	cks	Wet Ic	è Drv	Ice S	leeves				4
	e custody pap												ŇA	Ð	 N
	e samples rec						m)? <i>I</i>	ndicate	in the t	able bei	low.		NA)	N
	o ballipies xoo	-	licable, tis	• •	,	-		Froze			Thawed	Thawed	112 1	S	
7. Wer	e all sample la	abels comple	te (i.e anal	ysis, prese	rvatio	n, etc.)'	?			#			NA	(Y)	N
8. Did	all sample lab	els and tags	agree with	custody pa	apers?	Indice	ate maj	ior disc	crepanci	ies in th	e table on	page 2.	NA	Ø,	Ν
9. We	re appropriate	bottles/cont	ainers and	volumes re	eceive	d for th	ie tests	indica	ted?				NA	C/	Ν
10. We	ere the pH-pre	served bottle	es (see SMC	GEN SOP)) recei	ved at 1	the app	ropriat	te pH?	Indicate	in the tal	ble below	NA	Ì	N
11. We	ere VOA vials	received wi	thout head	space? Ind	dicate	in the t	able be	elow.					NA	/ Y	Ν
12. Wa	is C12/Res ne	gative?											NA	Y	N
	Sample ID	on Bottle			Samp	le ID or	COC					Identified by	: <u> </u>		
[······	· · · · · · · · · · · · · · · · · · ·													
	Sample I	D		e Count e Type	Out of Temp	Head- space	Broke	рH	Rea	gent	Volume added	Reagent L Number		nitials T	ime
 		·						ļ	 		ļ				
								 	 	- <u>u</u>	 				
	······································								 		<u> </u>	 			
 		· · · · · · · · · · · · · · · · · · ·	_			ļ		 			<u> </u>				
{						ł									

Notes, Discrepancies, & Resolutions:

.



Miscellaneous Forms

ALS Environmental—Kelso Laboratory 1317 South 13th Avenue, Kelso, WA 98626 Phone (360) 577-7222 Fax (360) 425-9096 www.alsglobal.com

RIGHT SOLUTIONS | RIGHT PARTNER

Page 9 of 37

Inorganic Data Qualifiers

- * The result is an outlier. See case narrative.
- # The control limit criteria is not applicable. See case narrative.
- B The analyte was found in the associated method blank at a level that is significant relative to the sample result as defined by the DOD or NELAC standards.
- E The result is an estimate amount because the value exceeded the instrument calibration range.
- J The result is an estimated value.
- U The analyte was analyzed for, but was not detected ("Non-detect") at or above the MRL/MDL. DOD-QSM 4.2 definition : Analyte was not detected and is reported as less than the LOD or as defined by the project. The detection limit is adjusted for dilution.
- i The MRL/MDL or LOQ/LOD is elevated due to a matrix interference.
- X See case narrative.
- Q See case narrative. One or more quality control criteria was outside the limits.
- H The holding time for this test is immediately following sample collection. The samples were analyzed as soon as possible after receipt by the laboratory.

Metals Data Qualifiers

- # The control limit criteria is not applicable. See case narrative.
- J The result is an estimated value.
- E The percent difference for the serial dilution was greater than 10%, indicating a possible matrix interference in the sample.
- M The duplicate injection precision was not met.
- N The Matrix Spike sample recovery is not within control limits. See case narrative.
- S The reported value was determined by the Method of Standard Additions (MSA).
- U The analyte was analyzed for, but was not detected ("Non-detect") at or above the MRL/MDL.
- DOD-QSM 4.2 definition : Analyte was not detected and is reported as less than the LOD or as defined by the project. The detection limit is adjusted for dilution.
- W The post-digestion spike for furnace AA analysis is out of control limits, while sample absorbance is less than 50% of spike absorbance.
- $i \,$ $\,$ The MRL/MDL or LOQ/LOD is elevated due to a matrix interference.
- X See case narrative.
- + The correlation coefficient for the MSA is less than 0.995.
- Q See case narrative. One or more quality control criteria was outside the limits.

Organic Data Qualifiers

- * The result is an outlier. See case narrative.
- # The control limit criteria is not applicable. See case narrative.
- A A tentatively identified compound, a suspected aldol-condensation product.
- B The analyte was found in the associated method blank at a level that is significant relative to the sample result as defined by the DOD or NELAC standards.
- C The analyte was qualitatively confirmed using GC/MS techniques, pattern recognition, or by comparing to historical data.
- D The reported result is from a dilution.
- E The result is an estimated value.
- J The result is an estimated value.
- N The result is presumptive. The analyte was tentatively identified, but a confirmation analysis was not performed.
- P The GC or HPLC confirmation criteria was exceeded. The relative percent difference is greater than 40% between the two analytical results.
- U The analyte was analyzed for, but was not detected ("Non-detect") at or above the MRL/MDL.
 DOD-QSM 4.2 definition : Analyte was not detected and is reported as less than the LOD or as defined by the project. The detection limit is adjusted for dilution.
- i The MRL/MDL or LOQ/LOD is elevated due to a chromatographic interference.
- X See case narrative.
- Q See case narrative. One or more quality control criteria was outside the limits.

Additional Petroleum Hydrocarbon Specific Qualifiers

- ${f F}$ The chromatographic fingerprint of the sample matches the elution pattern of the calibration standard.
- L The chromatographic fingerprint of the sample resembles a petroleum product, but the elution pattern indicates the presence of a greater amount of lighter molecular weight constituents than the calibration standard.
- H The chromatographic fingerprint of the sample resembles a petroleum product, but the elution pattern indicates the presence of a greater amount of heavier molecular weight constituents than the calibration standard.
- O The chromatographic fingerprint of the sample resembles an oil, but does not match the calibration standard.
- Y The chromatographic fingerprint of the sample resembles a petroleum product eluting in approximately the correct carbon range, but the elution pattern does not match the calibration standard.
- Z The chromatographic fingerprint does not resemble a petroleum product.

Page 10 of 37

ALS Group USA Corp. dba ALS Environmental (ALS) - Kelso State Certifications, Accreditations, and Licenses

Agency	Web Site	Number
Alaska DEH	http://dec.alaska.gov/eh/lab/cs/csapproval.htm	UST-040
Arizona DHS	http://www.azdhs.gov/lab/license/env.htm	AZ0339
Arkansas - DEQ	http://www.adeq.state.ar.us/techsvs/labcert.htm	88-0637
California DHS (ELAP)	http://www.cdph.ca.gov/certlic/labs/Pages/ELAP.aspx	2795
DOD ELAP	http://www.denix.osd.mil/edqw/Accreditation/AccreditedLabs.cfm	L16-58-R4
Florida DOH	http://www.doh.state.fl.us/lab/EnvLabCert/WaterCert.htm	E87412
Hawaii DOH	http://health.hawaii.gov/	-
ISO 17025	http://www.pjlabs.com/	L16-57
Louisiana DEQ	http://www.deq.louisiana.gov/page/la-lab-accreditation	03016
Maine DHS	http://www.maine.gov/dhhs/	WA01276
Minnesota DOH	http://www.health.state.mn.us/accreditation	053-999-457
Nevada DEP	http://ndep.nv.gov/bsdw/labservice.htm	WA01276
New Jersey DEP	http://www.nj.gov/dep/enforcement/oqa.html	WA005
New York - DOH	https://www.wadsworth.org/regulatory/elap	12060
North Carolina DEQ	https://deq.nc.gov/about/divisions/water-resources/water-resources- data/water-sciences-home-page/laboratory-certification-branch/non-field-lab- certification	605
Oklahoma DEQ	http://www.deq.state.ok.us/CSDnew/labcert.htm	9801
Oregon – DEQ (NELAP)	http://public.health.oregon.gov/LaboratoryServices/EnvironmentalLaborator yAccreditation/Pages/index.aspx	WA100010
South Carolina DHEC	http://www.scdhec.gov/environment/EnvironmentalLabCertification/	61002
Texas CEQ	http://www.tceq.texas.gov/field/qa/env_lab_accreditation.html	T104704427
Washington DOE	http://www.ecy.wa.gov/programs/eap/labs/lab-accreditation.html	C544
Wyoming (EPA Region 8)	https://www.epa.gov/region8-waterops/epa-region-8-certified-drinking-water-	-
Kelso Laboratory Website	www.alsglobal.com to our laboratory's NELAP-approved quality assurance program. A complete	NA

Analyses were performed according to our laboratory's NELAP-approved quality assurance program. A complete listing of specific NELAP-certified analytes, can be found in the certification section at www.ALSGlobal.com or at the accreditation bodies web site.

Please refer to the certification and/or accreditation body's web site if samples are submitted for compliance purposes. The states highlighted above, require the analysis be listed on the state certification if used for compliance purposes and if the method/anlayte is offered by that state.

Acronyms

ASTM	American Society for Testing and Materials
A2LA	American Association for Laboratory Accreditation
CARB	California Air Resources Board
CAS Number	Chemical Abstract Service registry Number
CFC	Chlorofluorocarbon
CFU	Colony-Forming Unit
DEC	Department of Environmental Conservation
DEQ	Department of Environmental Quality
DHS	Department of Health Services
DOE	Department of Ecology
DOH	Department of Health
EPA	U. S. Environmental Protection Agency
ELAP	Environmental Laboratory Accreditation Program
GC	Gas Chromatography
GC/MS	Gas Chromatography/Mass Spectrometry
LOD	Limit of Detection
LOQ	Limit of Quantitation
LUFT	Leaking Underground Fuel Tank
M MCL	Modified Maximum Contaminant Level is the highest permissible concentration of a substance allowed in drinking water as established by the USEPA.
MDL	Method Detection Limit
MPN	Most Probable Number
MRL	Method Reporting Limit
NA	Not Applicable
NC	Not Calculated
NCASI	National Council of the Paper Industry for Air and Stream Improvement
ND	Not Detected
NIOSH	National Institute for Occupational Safety and Health
PQL	Practical Quantitation Limit
RCRA	Resource Conservation and Recovery Act
SIM	Selected Ion Monitoring
TPH tr	Total Petroleum Hydrocarbons Trace level is the concentration of an analyte that is less than the PQL but greater than or equal to the MDL.

Analyst Summary report

Client:	S.S. Papadopulos & Associates, Inc.	Service Request: K1906997
Project:	Isotope Sampling/	
Sample Name:	02N22W07M025	Date Collected: 07/31/19
Lab Code:	K1906997-001	Date Received: 08/1/19
Sample Matrix:	Water	

Analysis Method	Extracted/Digested By	Analyzed By
300.0		MRODRIGUEZ
6010C	YZOOK	AMCKORNEY
SM 2320 B		DBRADBURY
SM 2540 C		JMADISON
SM 4500-H+ B		ACHEATLEY
SM 4500-S2- D		BDITZLER
SM 5310 C		BDITZLER



Sample Results

ALS Environmental—Kelso Laboratory 1317 South 13th Avenue, Kelso, WA 98626 Phone (360) 577-7222 Fax (360) 425-9096 www.alsglobal.com

RIGHT SOLUTIONS | RIGHT PARTNER

Page 14 of 37



Metals

ALS Environmental—Kelso Laboratory 1317 South 13th Avenue, Kelso, WA 98626 Phone (360) 577-7222 Fax (360) 425-9096 www.alsglobal.com

RIGHT SOLUTIONS | RIGHT PARTNER

Page 15 of 37

Analytical Report

opulos & Associates, Inc. Service Request:	K1906997
npling Date Collected:	07/31/19 14:15
Date Received:	08/01/19 09:45
	NA
r	mpling Date Collected: Date Received: 7M025 Basis: -001

Total Metals

	Analysis							
Analyte Name	Method	Result	Units	MRL	Dil.	Date Analyzed	Date Extracted	Q
Barium	6010C	23.9	ug/L	4.2	1	08/06/19 12:54	08/05/19	
Boron	6010C	642	ug/L	21	1	08/06/19 12:54	08/05/19	
Calcium	6010C	129000	ug/L	42	1	08/06/19 12:54	08/05/19	
Iron	6010C	1470	ug/L	21	1	08/06/19 12:54	08/05/19	
Magnesium	6010C	44800	ug/L	5.3	1	08/06/19 12:54	08/05/19	
Manganese	6010C	307	ug/L	1.1	1	08/06/19 12:54	08/05/19	
Potassium	6010C	5310	ug/L	420	1	08/06/19 12:54	08/05/19	
Sodium	6010C	121000	ug/L	210	1	08/06/19 12:54	08/05/19	



General Chemistry

ALS Environmental—Kelso Laboratory 1317 South 13th Avenue, Kelso, WA 98626 Phone (360) 577-7222 Fax (360) 425-9096 www.alsglobal.com

RIGHT SOLUTIONS | RIGHT PARTNER

Page 17 of 37

Analytical Report

Client:	S.S. Papadopulos & Associates, Inc.	Service Request: K190)6997
Project:	Isotope Sampling	Date Collected: 07/3	1/19 14:15
Sample Matrix:	Water	Date Received: 08/01	1/19 09:45
Sample Name: Lab Code:	02N22W07M025 K1906997-001	Basis: NA	

Analyte Name	Analysis Method	Result	Units	MRL	Dil.	Date Analyzed	Q
Alkalinity as CaCO3, Total	SM 2320 B	326	mg/L	15	1	08/06/19 17:14	
Bromide	300.0	0.61	mg/L	0.10	2	08/01/19 12:46	
Chloride	300.0	49.8	mg/L	1.0	10	08/01/19 14:54	
Nitrate as Nitrogen	300.0	ND U	mg/L	0.10	2	08/01/19 12:46	
Nitrite as Nitrogen	300.0	ND U	mg/L	0.10	2	08/01/19 12:46	
pH	SM 4500-H+ B	7.53	pH Units	-	1	08/01/19 12:57 H	
Sulfate	300.0	302	mg/L	20	100	08/01/19 13:50	
Total Sulfide	SM 4500-S2- D	ND U	mg/L	0.050	1	08/02/19 13:12	

Analytical Report

Client:	S.S. Papadopulos & Associates, Inc.	Service Request: K1906997
Project:	Isotope Sampling	Date Collected: 07/31/19 14:15
Sample Matrix:	Water	Date Received: 08/01/19 09:45
Sample Name: Lab Code:	02N22W07M025 K1906997-001	Basis: NA

Analyte Name	Analysis Method	Result	Units	MRL	Dil.	Date Analyzed	Q
Carbon, Dissolved Organic (DOC)	SM 5310 C	1.29	mg/L	0.50	1	08/02/19 16:52	
Solids, Total Dissolved	SM 2540 C	980	mg/L	5.0	1	08/05/19 07:10	



QC Summary Forms

ALS Environmental—Kelso Laboratory 1317 South 13th Avenue, Kelso, WA 98626 Phone (360) 577-7222 Fax (360) 425-9096 www.alsglobal.com

RIGHT SOLUTIONS | RIGHT PARTNER

Page 20 of 37



Metals

ALS Environmental—Kelso Laboratory 1317 South 13th Avenue, Kelso, WA 98626 Phone (360) 577-7222 Fax (360) 425-9096 www.alsglobal.com

RIGHT SOLUTIONS | RIGHT PARTNER

Page 21 of 37

Analytical Report

Client:	S.S. Papadopulos & Associates, Inc.	Service Request:	K1906997
Project:	Isotope Sampling	Date Collected:	NA
Sample Matrix:	Water	Date Received:	NA
Sample Name: Lab Code:	Method Blank KQ1910867-05	Basis:	NA

Total Metals

	Analysis							
Analyte Name	Method	Result	Units	MRL	Dil.	Date Analyzed	Date Extracted	Q
Barium	6010C	ND U	ug/L	4.2	1	08/06/19 12:35	08/05/19	
Boron	6010C	ND U	ug/L	21	1	08/06/19 12:35	08/05/19	
Calcium	6010C	ND U	ug/L	42	1	08/06/19 12:35	08/05/19	
Iron	6010C	ND U	ug/L	21	1	08/06/19 12:35	08/05/19	
Magnesium	6010C	ND U	ug/L	5.3	1	08/06/19 12:35	08/05/19	
Manganese	6010C	ND U	ug/L	1.1	1	08/06/19 12:35	08/05/19	
Potassium	6010C	ND U	ug/L	420	1	08/06/19 12:35	08/05/19	
Sodium	6010C	ND U	ug/L	210	1	08/06/19 12:35	08/05/19	

QA/QC Report

Client:	S.S. Papadopulos & Associates, Inc.	Service Request:	K1906997
Project:	Isotope Sampling	Date Collected:	07/31/19
Sample Matrix:	Water	Date Received:	08/01/19
		Date Analyzed:	08/6/19
		Date Extracted:	08/5/19
	Matrix Spike Summary		
	Total Metals		
Sample Name:	02N22W07M025	Units:	ug/L
Lab Code:	K1906997-001	Basis:	NA
Analysis Method:	6010C		
Prep Method:	EPA CLP ILM04.0		

Matrix Spike

KQ1910867-06

Analyte Name	Sample Result	Result	Spike Amount	% Rec	% Rec Limits
Barium	23.9	1020	1000	100	75-125
Boron	642	1080	500	88	75-125
Calcium	129000	135000	10000	53 #	75-125
Iron	1470	2400	1000	93	75-125
Magnesium	44800	52800	10000	81 #	75-125
Manganese	307	766	500	92	75-125
Potassium	5310	15200	10000	99	75-125
Sodium	121000	125000	10000	35 #	75-125

Results flagged with an asterisk (*) indicate values outside control criteria.

Results flagged with a pound (#) indicate the control criteria is not applicable.

QA/QC Report

Client:	S.S. Papadopulos & Associates, Inc.	Service Request:	K1906997
Project	Isotope Sampling	Date Collected:	07/31/19
Sample Matrix:	Water	Date Received:	08/01/19
		Date Analyzed:	08/06/19

Replicate Sample Summary Total Metals

Sample Name:	02N22W07M025					Units: ug/L	
Lab Code:	K1906997-001					Basis: NA	
Analyte Name	Analysis Method	MRL	Sample Result	Duplicate Sample KQ1910867-03 Result	Average	RPD	RPD Limit
Barium	6010C	4.2	23.9	23.5	23.7	2	20
Boron	6010C	21	642	618	630	4	20
Calcium	6010C	42	129000	128000	129000	<1	20
Iron	6010C	21	1470	1450	1460	1	20
Magnesium	6010C	5.3	44800	44100	44500	2	20
Manganese	6010C	1.1	307	299	303	3	20
Potassium	6010C	420	5310	5200	5260	2	20
Sodium	6010C	210	121000	118000	120000	3	20

Results flagged with an asterisk (*) indicate values outside control criteria.

Results flagged with a pound (#) indicate the control criteria is not applicable.

QA/QC Report

Client:	S.S. Papadopulos & Associates, Inc.
Project:	Isotope Sampling
Sample Matrix:	Water

Service Request: K1906997 **Date Analyzed:** 08/06/19

Lab Control Sample Summary Total Metals

Units:ug/L Basis:NA

Lab Control Sample KQ1910867-04

Analyte Name	Analytical Method	Result	Spike Amount	% Rec	% Rec Limits
Barium	6010C	5050	5000	101	80-120
Boron	6010C	505	500	101	80-120
Calcium	6010C	12500	12500	100	80-120
Iron	6010C	2500	2500	100	80-120
Magnesium	6010C	13200	12500	105	80-120
Manganese	6010C	1230	1250	98	80-120
Potassium	6010C	13000	12500	104	80-120
Sodium	6010C	13200	12500	105	80-120



General Chemistry

ALS Environmental—Kelso Laboratory 1317 South 13th Avenue, Kelso, WA 98626 Phone (360) 577-7222 Fax (360) 425-9096 www.alsglobal.com

RIGHT SOLUTIONS | RIGHT PARTNER

Page 26 of 37

Analytical Report

Client:	S.S. Papadopulos & Associates, Inc.	Service Request: K1906997
Project:	Isotope Sampling	Date Collected: NA
Sample Matrix:	Water	Date Received: NA
Sample Name: Lab Code:	Method Blank K1906997-MB1	Basis: NA

Analyte Name	Analysis Method	Result	Units	MRL	Dil.	Date Analyzed	Q
Alkalinity as CaCO3, Total	SM 2320 B	ND U	mg/L	15	1	08/06/19 17:14	
Bromide	300.0	ND U	mg/L	0.050	1	08/01/19 12:36	
Chloride	300.0	ND U	mg/L	0.10	1	08/01/19 12:36	
Nitrate as Nitrogen	300.0	ND U	mg/L	0.050	1	08/01/19 12:36	
Nitrite as Nitrogen	300.0	ND U	mg/L	0.050	1	08/01/19 12:36	
Sulfate	300.0	ND U	mg/L	0.20	1	08/01/19 12:36	
Total Sulfide	SM 4500-S2- D	ND U	mg/L	0.050	1	08/02/19 13:12	

Analytical Report

Client:	S.S. Papadopulos & Associates, Inc.	Service Request: K1906997
Project:	Isotope Sampling	Date Collected: NA
Sample Matrix:	Water	Date Received: NA
Sample Name: Lab Code:	Method Blank K1906997-MB1	Basis: NA
Lab Coue.	K1900997-WD1	

Analyte Name	Analysis Method	Result	Units	MRL	Dil.	Date Analyzed	Q
Carbon, Dissolved Organic (DOC)	SM 5310 C	ND U	mg/L	0.50	1	08/02/19 14:42	
Solids, Total Dissolved	SM 2540 C	ND U	mg/L	5.0	1	08/05/19 07:10	

Analytical Report

Client:	S.S. Papadopulos & Associates, Inc.	Service Request: K1906997
Project:	Isotope Sampling	Date Collected: NA
Sample Matrix:	Water	Date Received: NA
Sample Name: Lab Code:	Method Blank K1906997-MB2	Basis: NA

Analyte Name	Analysis Method	Result	Units	MRL	Dil.	Date Analyzed	Q
Solids, Total Dissolved	SM 2540 C	ND U	mg/L	5.0	1	08/05/19 07:10	

QA/QC Report

Client:	S.S. Papadopulos & Associates, Inc.	Service Request:K1906997
Project:	Isotope Sampling	Date Collected:07/31/19
Sample Matrix:	Water	Date Received: 08/01/19
		Date Analyzed:8/1/19

Duplicate Matrix Spike Summary General Chemistry Parameters

Sample Name:	02N22W07M025		Units: mg/L
Lab Code:	K1906997-001		Basis: NA
		Matrix Spike K1906997-001MS	Duplicate Matrix Spike K1906997-001DMS

Analyte Name	Method	Sample Result	Result	Spike Amount	% Rec	Result	Spike Amount	% Rec	% Rec Limits	RPD	RPD Limit
Chloride	300.0	49.8	87.5	40.0	94	87.8	40.0	95	90-110	<1	20
Bromide	300.0	0.61	8.39	8.00	97	8.39	8.00	97	90-110	<1	20
Nitrate as Nitrogen	300.0	ND U	7.57	8.00	95	7.62	8.00	95	90-110	<1	20
Sulfate	300.0	302	707	400	101	734	400	108	90-110	4	20
Nitrite as Nitrogen	300.0	ND U	7.59	8.00	95	7.65	8.00	96	90-110	<1	20

Results flagged with an asterisk (*) indicate values outside control criteria.

Results flagged with a pound (#) indicate the control criteria is not applicable.

QA/QC Report

Client:	S.S. Papadopulos & Associates, Inc.	Service Request: K1906997	
Project	Isotope Sampling	Date Collected: 07/31/19	
Sample Matrix:	Water	Date Received: 08/01/19	
		Date Analyzed: 08/01/19 - 08/02/1	9

Replicate Sample Summary General Chemistry Parameters

Sample Name:	02N22W07M0	025				Units	mg/L	
Lab Code:	K1906997-001	1				Basis	NA	
				Sample	Duplicate Sample K1906997- 001DUP			
Analyte Name		Analysis Method	MRL	Result	Result	Average	RPD	RPD Limit
Bromide		300.0	0.10	0.61	0.52	0.569	16	20
Carbon, Dissolved Organ	ic (DOC)	SM 5310 C	0.50	1.29	1.31	1.30	1	10
Chloride		300.0	1.0	49.8	49.9	49.9	<1	20
Nitrate as Nitrogen		300.0	0.10	ND U	ND U	NC	NC	20
Sulfate		300.0	20	302	318	310	5	20
Nitrite as Nitrogen		300.0	0.10	ND U	ND U	NC	NC	20

Results flagged with an asterisk (*) indicate values outside control criteria.

Results flagged with a pound (#) indicate the control criteria is not applicable.

QA/QC	Report
-------	--------

Client:	S.S. Papadopulos & Associates, Inc				Service Request:		
Project	Isotope Sampling				Date Collected:	07/31/19	9
Sample Matrix:	Water				Date Received:	08/01/19	9
					Date Analyzed:	08/01/19	9
	Rej	plicate Sam	ple Summary				
	Gene	eral Chemis	stry Parameter	rs			
Sample Name:	02N22W07M025				Units:	pH Uni	ts
Lab Code:	K1906997-001				Basis:	NA	
			Sample	Duplicate Sample K1906997- 001DUP			
Analyte Name	Analysis Method	MRL	Result	Result	Average	RPD	RPD Limit
pH	SM 4500-H+ B	-	7.53	7.61	7.57	1	20

Results flagged with an asterisk (*) indicate values outside control criteria.

Results flagged with a pound (#) indicate the control criteria is not applicable.

QA/QC Rej	port
-----------	------

Client: Project	S.S. Papadopulos & Associa Isotope Sampling	tes, Inc.			Service Reques		997
Sample Matrix:	Water				Date Receive	d: NA	
					Date Analyze	d: 08/06/	19
Replicate Sample Summary General Chemistry Parameters							
Sample Name:	Batch QC		·		Uni	ts: mg/L	
Lab Code:	K1907038-001			D II (Bas	is: NA	
			Sample	Duplicate Sample K1907038- 001DUP			
Analyte Name	Analysis Method	MRL	Result	Result	Average	RPD	RPD Limit
Alkalinity as CaCO3, Tot	al SM 2320 B	15	145	143	144	1	20

Results flagged with an asterisk (*) indicate values outside control criteria.

Results flagged with a pound (#) indicate the control criteria is not applicable.

Client:	S.S. Papadopulos & Associat	tes, Inc.			Service Reque	est: K1906	997				
Project	Isotope Sampling				Date Collect	ed: NA					
Sample Matrix:	Water				Date Receive	ed: NA					
					Date Analyz	ed: 08/06/	19				
Replicate Sample Summary											
	General Chemistry Parameters										
Sample Name:	Batch QC				Un	its: mg/L					
Lab Code:	K1907038-012				Ba	sis: NA					
			Sample	Duplicate Sample K1907038- 012DUP							
Analyte Name	Analysis Method	MRL	Result	Result	Average	RPD	RPD Limit				
Alkalinity as CaCO3, Tota	al SM 2320 B	15	118	117	118	<1	20				

Results flagged with an asterisk (*) indicate values outside control criteria.

Results flagged with a pound (#) indicate the control criteria is not applicable.

QA/QC Report

Client:	S.S. Papadopulos & Associates, Inc.
Project:	Isotope Sampling
Sample Matrix:	Water

Lab Control Sample Summary General Chemistry Parameters

Service Request: K1906997 Date Analyzed: 08/01/19 - 08/06/19

> Units:mg/L Basis:NA

Lab Control Sample K1906997-LCS1

Analyte Name	Analytical Method	Result	Spike Amount	% Rec	% Rec Limits
Alkalinity as CaCO3, Total	SM 2320 B	163	163	100	90-110
Bromide	300.0	2.46	2.50	98	90-110
Carbon, Dissolved Organic (DOC)	SM 5310 C	24.8	25.0	99	83-117
Chloride	300.0	4.71	5.00	94	90-110
Nitrate as Nitrogen	300.0	2.38	2.50	95	90-110
Nitrite as Nitrogen	300.0	2.38	2.50	95	90-110
Solids, Total Dissolved	SM 2540 C	899	922	97	85-115
Sulfate	300.0	4.78	5.00	96	90-110
Total Sulfide	SM 4500-S2- D	0.190	0.193	98	85-106

QA/QC Report

Client:	S.S. Papadopulos & Associates, Inc.
Project:	Isotope Sampling
Sample Matrix:	Water

Service Request: K1906997 **Date Analyzed:** 08/01/19

Lab Control Sample Summary General Chemistry Parameters

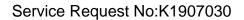
Units:pH Units Basis:NA

	K1906997-L	LCS1			
Analyte Name	Analytical Method	Result	Spike Amount	% Rec	% Rec Limits
pН	SM 4500-H+ B	9.27	9.34	99	85-115

Lab Control Sample

QA/QC Report

Client: Project: Sample Matrix:	S.S. Papadopulos & Associates, Inc. Isotope Sampling Water		Service Requ Date Analyze Date Extracte	d: 08/06/19							
Lab Control Sample Summary Alkalinity as CaCO3, Total											
Analysis Method: Prep Method:	SM 2320 B None		Units: Basis: Analysis Lot:	mg/L NA 646126							
Sample Name Lab Control Sample	Lab Code K1906997-LCS2	Result 164	Spike Amount 163	% Rec	% Rec Limits 90-110						





Brad Bessinger S.S. Papadopulos & Associates, Inc. 416 NE Dallas St., Suite 201 Camas, WA 98607

Laboratory Results for: Isotope Sampling

Dear Brad,

Enclosed are the results of the sample(s) submitted to our laboratory August 02, 2019 For your reference, these analyses have been assigned our service request number **K1907030**.

Analyses were performed according to our laboratory's NELAP-approved quality assurance program. The test results meet requirements of the current NELAP standards, where applicable, and except as noted in the laboratory case narrative provided. For a specific list of NELAP-accredited analytes, refer to the certifications section at www.alsglobal.com. All results are intended to be considered in their entirety, and ALS Group USA Corp. dba ALS Environmental (ALS) is not responsible for use of less than the complete report. Results apply only to the items submitted to the laboratory for analysis and individual items (samples) analyzed, as listed in the report.

Please contact me if you have any questions. My extension is 3356. You may also contact me via email at Kurt.Clarkson@alsglobal.com.

Respectfully submitted,

ALS Group USA, Corp. dba ALS Environmental

Kunt Clauson

Kurt Clarkson Sr. Project Manager

> ADDRESS 1317 S. 13th Avenue, Kelso, WA 98626 PHONE +1 360 577 7222 | FAX +1 360 636 1068 ALS Group USA, Corp. dba ALS Environmental



Narrative Documents

ALS Environmental—Kelso Laboratory 1317 South 13th Avenue, Kelso, WA 98626 Phone (360) 577-7222 Fax (360) 425-9096 www.alsglobal.com

RIGHT SOLUTIONS | RIGHT PARTNER

Page 2 of 39



Client: S.S. Papadopulos & Associates, Inc.

Project: Isotope Sampling

Service Request: K1907030 Date Received: 08/02/2019

Sample Matrix: Water

CASE NARRATIVE

All analyses were performed consistent with the quality assurance program of ALS Environmental. This report contains analytical results for samples for the Tier II level requested by the client.

Sample Receipt:

One water sample was received for analysis at ALS Environmental on 08/02/2019. Any discrepancies upon initial sample inspection are annotated on the sample receipt and preservation form included within this report. The samples were stored at minimum in accordance with the analytical method requirements.

Metals:

No significant anomalies were noted with this analysis.

General Chemistry:

No significant anomalies were noted with this analysis.

Kunt Clauson

Approved by

Date

08/21/2019



SAMPLE DETECTION SUMMARY

CLIENT ID: 02N22W07M01S		Lab ID: K1907030-001									
Analyte	Results	Flag	MDL	MRL	Units	Method					
Carbon, Dissolved Organic (DOC)	0.72			0.50	mg/L	SM 5310 C					
Solids, Total Dissolved	1070			5.0	mg/L	SM 2540 C					
Alkalinity as CaCO3, Total	304			15	mg/L	SM 2320 B					
Bromide	0.91			0.10	mg/L	300.0					
Chloride	69.8			1.0	mg/L	300.0					
рН	7.63				pH Units	SM 4500-H+ B					
Sulfate	427			20	mg/L	300.0					
Barium	22.8			4.2	ug/L	6010C					
Boron	611			21	ug/L	6010C					
Calcium	153000			21	ug/L	6010C					
Iron	1630			21	ug/L	6010C					
Magnesium	46000			5.3	ug/L	6010C					
Manganese	248			1.1	ug/L	6010C					
Potassium	4580			420	ug/L	6010C					
Sodium	156000			420	ug/L	6010C					



Sample Receipt Information

ALS Environmental—Kelso Laboratory 1317 South 13th Avenue, Kelso, WA 98626 Phone (360) 577-7222 Fax (360) 425-9096 www.alsglobal.com

RIGHT SOLUTIONS | RIGHT PARTNER

Page 5 of 39

Client:S.S. Papadopulos & Associates, Inc.Project:Isotope Sampling

SAMPLE CROSS-REFERENCE

<u>SAMPLE #</u>	CLIENT SAMPLE ID	DATE	TIME
K1907030-001	02N22W07M01S	8/1/2019	0947

				17 Sout			(also		1		1 '	16	33	3				,					SR#07030 COC Setof COC#	
(ALS) Enuir			13		11 1301	Ave, r		WA 5		www.a					090-77		HA (JC	0) 030	-1000	,			Page 1	of 1
Project Name is atope sawp	Project N	umber:		ſ	F		401	Ę	ב	14D			781		180D									
Project Manager Brad Be	SSIMA	2~	_]	Ľ	<u> </u>	র্ব ন			÷			Ň I	r	<u>۳</u>									
Company SS Papada	opulos	TASS		LERS	<u>۰</u>			5	н	•	×,			·			ĺ							
	0 ST. SV 19 email Sampler F	17e 201, Campos Ssinger C 35p Printed Name	a, con	ER OF CONTAINERS	SM 4500-H+ B / pH	02	03	M 2540 C / TDS	SM 4500-S2- D / Sulfide T	M 2320 B-1997(2011)/		hloride	04	SM 5310 C / TOC D	5010C / Metals T									
	Tre	aùs		NUMBER	SM 4500	300.0 / NO2	300.0 / NO3	SM 2540	SM 4500	SM 2320	300.0 / Br	300.0 / Chloride	300.0 / SO4	SM 5310	5010C / #		~		4	5	Remarks			
CLIENT SAMPLE ID	LABID	SAMPLING Date Time	Matrix																					
1.02 N22 WO7MOIS		8/1/19 9:47		S	~		in	6	v	6	5	i/	·⁄	\checkmark	~									
2.02N22W07N1035		81119		5			<u>i</u> <	<u>ن</u> ھ	<u> </u>	<u> </u>	\sim	<u> </u>		÷	~		_	_					~	
3.																							\sim	
4.																								
5.																								
6.							1			Ţ								T	Τ					
7.																								
8.							-	T		-1		1												
9.								-1	Ť									╈	-1-	_				
10.								1		-1							-†	-+						
Report Requirements	P.O.#	bice Information			LJ		1	L		4										be analyz		I	ath at a sub a sub a sub an an a	
Blank, Surrogate, as required II. Report Dup., MS, MSD	Bill To: GS t	Marind Bac 7	<u>) iv</u> 1																			-	Na Se Sr Ti Sn V Zn Hg g Na Se Sr Ti Sn V Zn Hg	
as required			S	pecial	Instr	uctic	ons/C	omn	nent	s:				*inc	dicat	e Sta	te H	/droc	carbo	n Proce	edure: AK C	CA V	VI Northwest Other (Circle On	e)
III. CLP Like Summary (no raw data)	24]av	ts																					
IV. Data Validation Report	× Sta	andard																						
V. EDD	ļ	Requested Report Date																						ĺ
Relinquished By:		Received By:	7	Rel	inqu	iish	ed E	By:		T		<u> </u>	ece	ive	d By	<i>!</i> :		T		Reline	uished By	y:	Received By:	
KKNT										Į,	4	6			-		<u></u>	L						
Signature 1 Kathleen Kuepper	Signature		Signa	iture						Sig	pati	ire Un	Ìſ	nl	\sim			Si	gnati	ure			Signature	
Printed Name Unifed Water	Printed Name Printe			1				Printed Name					Pr	inted	Name			Printed Name						
Firm 1/19 14.00	Firm 8/1/	19 14:00								Fin	\$ [21	19	7	10	\mathcal{X}	\bigcirc	Fir					Firm	
Date/Time	Date/Time		Date/	Time						Dai	te/Ti	me						Da	ate/Ti	ime			Date/Time	

(ALS)	PC	: NU	
Coøler Receipt and Preservation Form			
nt United Water 155, Papadepulos Service Request K19 07030		<u> </u>	
eived: $\frac{5}{2}$ Opened: $\frac{6}{2}$ By: Unloaded: $\frac{8}{2}$	By:	2	
Samples were received via? USPS Fed Ex UPS DHL PDX Courier Hand Deliver	·ed		
Samples were received in: (circle) Cooler Box Envelope Other	/	NA	
Were <u>custody seals</u> on coolers? NA (\underline{Y}) N If yes, how many and where? $\underline{\mathcal{OUL}}_{i}$	SIR	L	
If present, were custody seals intact? (Y) N If present, were they signed and dated?		Y	N
	Number		
oler Temp Cooler Temp Blank Temp Blank Factor ID (NA)	LIIH	Q=NA	Filed
	2	<u>u</u>	
	·····	<u> </u>	
	·····		<u> </u>
Packing material: Inserts Baggies Bubble Write Gel Packs Wet Ice Dry Ice Sleeves			
Were custody papers properly filled out (ink, signed, etc.)?	NA	È	Ν
Were samples received in good condition (temperature, unbroken)? Indicate in the table below.	NA	প্র	Ν
If applicable, tissue samples were received: <i>Frozen Partially Thawed Thawee</i> Were all sample labels complete (i.e analysis, preservation, etc.)?	d NA	\mathbf{Q}	N
Did all sample labels and tags agree with custody papers? Indicate major discrepancies in the table on page 2.	NA	X	N
Were appropriate bottles/containers and volumes received for the tests indicated?	NA		N
	NA	Y Y	N
	~~~~~~~~~~~~~~~~~~~~~~~~~~~~~~~~~~~~~~	Ŷ	N
-	(NA	Y	N
. Was C12/Res negative?		I	
Sample ID on Bottle Sample ID on COC	by:	بالمنافقة المرقبة المراجع	21
	<u></u>	<u>ئىلى يېتىكى يىنىڭ يېتىكى ب</u> ىيىتىن	

Sample ID	Bottle Count Bottle Type	Out of Temp	Head- space	Broke	рН	Reagent	Volume added	Reagent Lot Number	Initials	Time
			<b> </b>		·					
			Ì	<u> </u>						<u> </u>
		[					L			

_____

_____

# Notes, Discrepancies, & Resolutions:

		CONTRACTOR AND ADDRESS AND ADDRESS ADDRES	
CLIADT	HUUN		
JUNU	110 mar	No N	
agyana -		Page	of

. . . . . . . . . .

_____

_____

_____



# **Miscellaneous Forms**

ALS Environmental—Kelso Laboratory 1317 South 13th Avenue, Kelso, WA 98626 Phone (360) 577-7222 Fax (360) 425-9096 www.alsglobal.com

RIGHT SOLUTIONS | RIGHT PARTNER

Page 9 of 39

#### **Inorganic Data Qualifiers**

- * The result is an outlier. See case narrative.
- # The control limit criteria is not applicable. See case narrative.
- B The analyte was found in the associated method blank at a level that is significant relative to the sample result as defined by the DOD or NELAC standards.
- E The result is an estimate amount because the value exceeded the instrument calibration range.
- J The result is an estimated value.
- U The analyte was analyzed for, but was not detected ("Non-detect") at or above the MRL/MDL. DOD-QSM 4.2 definition : Analyte was not detected and is reported as less than the LOD or as defined by the project. The detection limit is adjusted for dilution.
- i The MRL/MDL or LOQ/LOD is elevated due to a matrix interference.
- X See case narrative.
- Q See case narrative. One or more quality control criteria was outside the limits.
- H The holding time for this test is immediately following sample collection. The samples were analyzed as soon as possible after receipt by the laboratory.

#### **Metals Data Qualifiers**

- # The control limit criteria is not applicable. See case narrative.
- J The result is an estimated value.
- E The percent difference for the serial dilution was greater than 10%, indicating a possible matrix interference in the sample.
- M The duplicate injection precision was not met.
- N The Matrix Spike sample recovery is not within control limits. See case narrative.
- S The reported value was determined by the Method of Standard Additions (MSA).
- U The analyte was analyzed for, but was not detected ("Non-detect") at or above the MRL/MDL.
- DOD-QSM 4.2 definition : Analyte was not detected and is reported as less than the LOD or as defined by the project. The detection limit is adjusted for dilution.
- W The post-digestion spike for furnace AA analysis is out of control limits, while sample absorbance is less than 50% of spike absorbance.
- $i \,$   $\,$  The MRL/MDL or LOQ/LOD is elevated due to a matrix interference.
- X See case narrative.
- + The correlation coefficient for the MSA is less than 0.995.
- Q See case narrative. One or more quality control criteria was outside the limits.

#### **Organic Data Qualifiers**

- * The result is an outlier. See case narrative.
- # The control limit criteria is not applicable. See case narrative.
- A A tentatively identified compound, a suspected aldol-condensation product.
- B The analyte was found in the associated method blank at a level that is significant relative to the sample result as defined by the DOD or NELAC standards.
- C The analyte was qualitatively confirmed using GC/MS techniques, pattern recognition, or by comparing to historical data.
- D The reported result is from a dilution.
- E The result is an estimated value.
- J The result is an estimated value.
- N The result is presumptive. The analyte was tentatively identified, but a confirmation analysis was not performed.
- P The GC or HPLC confirmation criteria was exceeded. The relative percent difference is greater than 40% between the two analytical results.
- U The analyte was analyzed for, but was not detected ("Non-detect") at or above the MRL/MDL.
   DOD-QSM 4.2 definition : Analyte was not detected and is reported as less than the LOD or as defined by the project. The detection limit is adjusted for dilution.
- i The MRL/MDL or LOQ/LOD is elevated due to a chromatographic interference.
- X See case narrative.
- Q See case narrative. One or more quality control criteria was outside the limits.

#### Additional Petroleum Hydrocarbon Specific Qualifiers

- ${f F}$  The chromatographic fingerprint of the sample matches the elution pattern of the calibration standard.
- L The chromatographic fingerprint of the sample resembles a petroleum product, but the elution pattern indicates the presence of a greater amount of lighter molecular weight constituents than the calibration standard.
- H The chromatographic fingerprint of the sample resembles a petroleum product, but the elution pattern indicates the presence of a greater amount of heavier molecular weight constituents than the calibration standard.
- O The chromatographic fingerprint of the sample resembles an oil, but does not match the calibration standard.
- Y The chromatographic fingerprint of the sample resembles a petroleum product eluting in approximately the correct carbon range, but the elution pattern does not match the calibration standard.
- Z The chromatographic fingerprint does not resemble a petroleum product.

#### Page 10 of 39

# ALS Group USA Corp. dba ALS Environmental (ALS) - Kelso State Certifications, Accreditations, and Licenses

Agency	Web Site	Number
Alaska DEH	http://dec.alaska.gov/eh/lab/cs/csapproval.htm	UST-040
Arizona DHS	http://www.azdhs.gov/lab/license/env.htm	AZ0339
Arkansas - DEQ	http://www.adeq.state.ar.us/techsvs/labcert.htm	88-0637
California DHS (ELAP)	http://www.cdph.ca.gov/certlic/labs/Pages/ELAP.aspx	2795
DOD ELAP	http://www.denix.osd.mil/edqw/Accreditation/AccreditedLabs.cfm	L16-58-R4
Florida DOH	http://www.doh.state.fl.us/lab/EnvLabCert/WaterCert.htm	E87412
Hawaii DOH	http://health.hawaii.gov/	-
ISO 17025	http://www.pjlabs.com/	L16-57
Louisiana DEQ	http://www.deq.louisiana.gov/page/la-lab-accreditation	03016
Maine DHS	http://www.maine.gov/dhhs/	WA01276
Minnesota DOH	http://www.health.state.mn.us/accreditation	053-999-457
Nevada DEP	http://ndep.nv.gov/bsdw/labservice.htm	WA01276
New Jersey DEP	http://www.nj.gov/dep/enforcement/oqa.html	WA005
New York - DOH	https://www.wadsworth.org/regulatory/elap	12060
North Carolina DEQ	https://deq.nc.gov/about/divisions/water-resources/water-resources- data/water-sciences-home-page/laboratory-certification-branch/non-field-lab- certification	605
Oklahoma DEQ	http://www.deq.state.ok.us/CSDnew/labcert.htm	9801
Oregon – DEQ (NELAP)	http://public.health.oregon.gov/LaboratoryServices/EnvironmentalLaborator yAccreditation/Pages/index.aspx	WA100010
South Carolina DHEC	http://www.scdhec.gov/environment/EnvironmentalLabCertification/	61002
Texas CEQ	http://www.tceq.texas.gov/field/qa/env_lab_accreditation.html	T104704427
Washington DOE	http://www.ecy.wa.gov/programs/eap/labs/lab-accreditation.html	C544
Wyoming (EPA Region 8)	https://www.epa.gov/region8-waterops/epa-region-8-certified-drinking-water-	-
Kelso Laboratory Website	www.alsglobal.com to our laboratory's NELAP-approved quality assurance program. A complete	NA

Analyses were performed according to our laboratory's NELAP-approved quality assurance program. A complete listing of specific NELAP-certified analytes, can be found in the certification section at www.ALSGlobal.com or at the accreditation bodies web site.

Please refer to the certification and/or accreditation body's web site if samples are submitted for compliance purposes. The states highlighted above, require the analysis be listed on the state certification if used for compliance purposes and if the method/anlayte is offered by that state.

# Acronyms

ASTM	American Society for Testing and Materials
A2LA	American Association for Laboratory Accreditation
CARB	California Air Resources Board
CAS Number	Chemical Abstract Service registry Number
CFC	Chlorofluorocarbon
CFU	Colony-Forming Unit
DEC	Department of Environmental Conservation
DEQ	Department of Environmental Quality
DHS	Department of Health Services
DOE	Department of Ecology
DOH	Department of Health
EPA	U. S. Environmental Protection Agency
ELAP	Environmental Laboratory Accreditation Program
GC	Gas Chromatography
GC/MS	Gas Chromatography/Mass Spectrometry
LOD	Limit of Detection
LOQ	Limit of Quantitation
LUFT	Leaking Underground Fuel Tank
M MCL	Modified Maximum Contaminant Level is the highest permissible concentration of a substance allowed in drinking water as established by the USEPA.
MDL	Method Detection Limit
MPN	Most Probable Number
MRL	Method Reporting Limit
NA	Not Applicable
NC	Not Calculated
NCASI	National Council of the Paper Industry for Air and Stream Improvement
ND	Not Detected
NIOSH	National Institute for Occupational Safety and Health
PQL	Practical Quantitation Limit
RCRA	Resource Conservation and Recovery Act
SIM	Selected Ion Monitoring
TPH tr	Total Petroleum Hydrocarbons Trace level is the concentration of an analyte that is less than the PQL but greater than or equal to the MDL.

Analyst Summary report

Client:	S.S. Papadopulos & Associates, Inc.	Service Request: K1907030
Project:	Isotope Sampling/	
Sample Name:	02N22W07M01S	Date Collected: 08/1/19
Lab Code:	K1907030-001	<b>Date Received:</b> 08/2/19
Sample Matrix:	Water	
-		

Analysis Method	Extracted/Digested By	Analyzed By
300.0		HMIRENTA
6010C	YZOOK	AMCKORNEY
SM 2320 B		DBRADBURY
SM 2540 C		JMADISON
SM 4500-H+ B		ACHEATLEY
SM 4500-S2- D		BDITZLER
SM 5310 C		BDITZLER



# Sample Results

ALS Environmental—Kelso Laboratory 1317 South 13th Avenue, Kelso, WA 98626 Phone (360) 577-7222 Fax (360) 425-9096 www.alsglobal.com

RIGHT SOLUTIONS | RIGHT PARTNER

Page 14 of 39



# Metals

ALS Environmental—Kelso Laboratory 1317 South 13th Avenue, Kelso, WA 98626 Phone (360) 577-7222 Fax (360) 425-9096 www.alsglobal.com

RIGHT SOLUTIONS | RIGHT PARTNER

Page 15 of 39

Analytical Report

Client:	S.S. Papadopulos & Associates, Inc.	Service Request:	K1907030
Project:	Isotope Sampling	Date Collected:	08/01/19 09:47
Sample Matrix:	Water	Date Received:	08/02/19 10:00
Sample Name: Lab Code:	02N22W07M01S K1907030-001	Basis:	NA

## **Total Metals**

	Analysis							
Analyte Name	Method	Result	Units	MRL	Dil.	Date Analyzed	Date Extracted	Q
Barium	6010C	22.8	ug/L	4.2	1	08/13/19 13:02	08/12/19	
Boron	6010C	611	ug/L	21	1	08/13/19 13:02	08/12/19	
Calcium	6010C	153000	ug/L	21	1	08/13/19 13:02	08/12/19	
Iron	6010C	1630	ug/L	21	1	08/13/19 13:02	08/12/19	
Magnesium	6010C	46000	ug/L	5.3	1	08/13/19 13:02	08/12/19	
Manganese	6010C	248	ug/L	1.1	1	08/13/19 13:02	08/12/19	
Potassium	6010C	4580	ug/L	420	1	08/13/19 13:02	08/12/19	
Sodium	6010C	156000	ug/L	420	1	08/13/19 13:02	08/12/19	



# **General Chemistry**

ALS Environmental—Kelso Laboratory 1317 South 13th Avenue, Kelso, WA 98626 Phone (360) 577-7222 Fax (360) 425-9096 www.alsglobal.com

RIGHT SOLUTIONS | RIGHT PARTNER

Page 17 of 39

Analytical Report

Client:	S.S. Papadopulos & Associates, Inc.	Service Request:	K1907030
Project:	Isotope Sampling	Date Collected:	08/01/19 09:47
Sample Matrix:	Water	Date Received:	08/02/19 10:00
Sample Name: Lab Code:	02N22W07M01S K1907030-001	Basis:	NA

Analyte Name	<b>Analysis Method</b>	Result	Units	MRL	Dil.	Date Analyzed Q
Alkalinity as CaCO3, Total	SM 2320 B	304	mg/L	15	1	08/06/19 17:14
Bromide	300.0	0.91	mg/L	0.10	2	08/02/19 13:20
Chloride	300.0	69.8	mg/L	1.0	10	08/02/19 13:30
Nitrate as Nitrogen	300.0	ND U	mg/L	0.10	2	08/02/19 13:20
Nitrite as Nitrogen	300.0	ND U	mg/L	0.10	2	08/02/19 13:20
pH	SM 4500-H+ B	7.63	pH Units	-	1	08/02/19 12:07 H
Sulfate	300.0	427	mg/L	20	100	08/02/19 13:40
Total Sulfide	SM 4500-S2- D	ND U	mg/L	0.050	1	08/07/19 12:15

Analytical Report

Client:	S.S. Papadopulos & Associates, Inc.	Service Request: K1907030
Project:	Isotope Sampling	<b>Date Collected:</b> 08/01/19 09:47
Sample Matrix:	Water	<b>Date Received:</b> 08/02/19 10:00
Sample Name: Lab Code:	02N22W07M01S K1907030-001	Basis: NA

Analyte Name	Analysis Method	Result	Units	MRL	Dil.	Date Analyzed	Q
Carbon, Dissolved Organic (DOC)	SM 5310 C	0.72	mg/L	0.50	1	08/07/19 12:05	
Solids, Total Dissolved	SM 2540 C	1070	mg/L	5.0	1	08/06/19 09:55	



# QC Summary Forms

ALS Environmental—Kelso Laboratory 1317 South 13th Avenue, Kelso, WA 98626 Phone (360) 577-7222 Fax (360) 425-9096 www.alsglobal.com

RIGHT SOLUTIONS | RIGHT PARTNER

Page 20 of 39



# Metals

ALS Environmental—Kelso Laboratory 1317 South 13th Avenue, Kelso, WA 98626 Phone (360) 577-7222 Fax (360) 425-9096 www.alsglobal.com

RIGHT SOLUTIONS | RIGHT PARTNER

Page 21 of 39

Analytical Report

Client:	S.S. Papadopulos & Associates, Inc.	Service Request:	K1907030
Project:	Isotope Sampling	Date Collected:	NA
Sample Matrix:	Water	Date Received:	NA
Sample Name: Lab Code:	Method Blank KQ1911077-02	Basis:	NA

## **Total Metals**

	Analysis							
Analyte Name	Method	Result	Units	MRL	Dil.	Date Analyzed	Date Extracted	Q
Barium	6010C	ND U	ug/L	4.2	1	08/13/19 12:30	08/12/19	
Boron	6010C	ND U	ug/L	21	1	08/13/19 12:30	08/12/19	
Calcium	6010C	ND U	ug/L	21	1	08/13/19 12:30	08/12/19	
Iron	6010C	ND U	ug/L	21	1	08/13/19 12:30	08/12/19	
Magnesium	6010C	ND U	ug/L	5.3	1	08/13/19 12:30	08/12/19	
Manganese	6010C	ND U	ug/L	1.1	1	08/13/19 12:30	08/12/19	
Potassium	6010C	ND U	ug/L	420	1	08/13/19 12:30	08/12/19	
Sodium	6010C	ND U	ug/L	420	1	08/13/19 12:30	08/12/19	

#### QA/QC Report

Client:	S.S. Papadopulos & Associates, Inc.	Service Request:	K1907030						
Project:	Isotope Sampling	Date Collected:	N/A						
Sample Matrix:	Water	Date Received:	N/A						
		Date Analyzed:	08/13/19						
		Date Extracted:	08/12/19						
	Matrix Spike Summary								
	<b>Total Metals</b>								
Sample Name:	Batch QC	Units:	ug/L						
Lab Code:	K1907194-020	Basis:	NA						
Analysis Method:	6010C								
Prep Method:	EPA CLP ILM04.0								

## **Matrix Spike** KQ1911077-04

Analyte Name	Sample Result	Result	Spike Amount	% Rec	% Rec Limits
Barium	19.3	1110	1000	109	75-125
Boron	ND U	510	500	101	75-125
Calcium	24500	35200	10000	106	75-125
Iron	ND U	1070	1000	107	75-125
Magnesium	5390	17000	10000	116	75-125
Manganese	ND U	481	500	96	75-125
Potassium	1430	12300	10000	109	75-125
Sodium	2930	14300	10000	114	75-125

Results flagged with an asterisk (*) indicate values outside control criteria.

Results flagged with a pound (#) indicate the control criteria is not applicable.

#### QA/QC Report

Client:	S.S. Papadopulos & Associates, Inc.	Service Request:	K1907030
Project	Isotope Sampling	Date Collected:	NA
Sample Matrix:	Water	Date Received:	NA
		Date Analyzed:	08/13/19

## Replicate Sample Summary Total Metals

Sample Name:	Batch QC					Units: ug/L	
Lab Code:	K1907194-020					Basis: NA	
	Analysis		Sample	Duplicate Sample KQ1911077-03			
Analyte Name	Method	MRL	Result	Result	Average	RPD	RPD Limit
Barium	6010C	4.2	19.3	18.5	18.9	4	20
Boron	6010C	21	ND U	ND U	ND	-	20
Calcium	6010C	21	24500	24500	24500	<1	20
Iron	6010C	21	ND U	ND U	NC	NC	20
Magnesium	6010C	5.3	5390	5410	5400	<1	20
Manganese	6010C	1.1	ND U	ND U	ND	-	20
Potassium	6010C	420	1430	1510	1470	5	20
Sodium	6010C	420	2930	3000	2970	2	20

Results flagged with an asterisk (*) indicate values outside control criteria.

Results flagged with a pound (#) indicate the control criteria is not applicable.

QA/QC Report

Client:	S.S. Papadopulos & Associates, Inc.
Project:	Isotope Sampling
Sample Matrix:	Water

## **Service Request:** K1907030 **Date Analyzed:** 08/13/19

## Lab Control Sample Summary Total Metals

Units:ug/L Basis:NA

## Lab Control Sample KQ1911077-01

Analyte Name	<b>Analytical Method</b>	Result	Spike Amount	% Rec	% Rec Limits
Barium	6010C	5530	5000	111	80-120
Boron	6010C	491	500	98	80-120
Calcium	6010C	13600	12500	109	80-120
Iron	6010C	2720	2500	109	80-120
Magnesium	6010C	13700	12500	109	80-120
Manganese	6010C	1240	1250	99	80-120
Potassium	6010C	12800	12500	103	80-120
Sodium	6010C	13800	12500	110	80-120



# **General Chemistry**

ALS Environmental—Kelso Laboratory 1317 South 13th Avenue, Kelso, WA 98626 Phone (360) 577-7222 Fax (360) 425-9096 www.alsglobal.com

RIGHT SOLUTIONS | RIGHT PARTNER

Page 26 of 39

Analytical Report

Client:	S.S. Papadopulos & Associates, Inc.	Service Request:	K1907030
Project:	Isotope Sampling	Date Collected:	NA
Sample Matrix:	Water	Date Received:	NA
Sample Name: Lab Code:	Method Blank K1907030-MB1	Basis:	NA

## **General Chemistry Parameters**

Analyte Name	<b>Analysis Method</b>	Result	Units	MRL	Dil.	Date Analyzed	Q
Alkalinity as CaCO3, Total	SM 2320 B	ND U	mg/L	15	1	08/06/19 17:14	
Bromide	300.0	ND U	mg/L	0.050	1	08/02/19 11:18	
Chloride	300.0	ND U	mg/L	0.10	1	08/02/19 11:18	
Nitrate as Nitrogen	300.0	ND U	mg/L	0.050	1	08/02/19 11:18	
Nitrite as Nitrogen	300.0	ND U	mg/L	0.050	1	08/02/19 11:18	
Sulfate	300.0	ND U	mg/L	0.20	1	08/02/19 11:18	
Total Sulfide	SM 4500-S2- D	ND U	mg/L	0.050	1	08/07/19 12:15	

Analytical Report

Client:	S.S. Papadopulos & Associates, Inc.	Service Request:	K1907030
Project:	Isotope Sampling	Date Collected:	NA
Sample Matrix:	Water	Date Received:	NA
Sample Name: Lab Code:	Method Blank K1907030-MB1	Basis:	NA

## **General Chemistry Parameters**

Analyte Name	Analysis Method	Result	Units	MRL	Dil.	Date Analyzed	Q
Carbon, Dissolved Organic (DOC)	SM 5310 C	ND U	mg/L	0.50	1	08/07/19 00:46	
Solids, Total Dissolved	SM 2540 C	ND U	mg/L	5.0	1	08/06/19 09:55	

Analytical Report

Client:	S.S. Papadopulos & Associates, Inc.	Service Request: K1907030
Project:	Isotope Sampling	Date Collected: NA
Sample Matrix:	Water	Date Received: NA
Sample Name: Lab Code:	Method Blank K1907030-MB2	Basis: NA

## **General Chemistry Parameters**

Analyte Name	Analysis Method	Result	Units	MRL	Dil.	Date Analyzed	Q
Solids, Total Dissolved	SM 2540 C	ND U	mg/L	5.0	1	08/06/19 09:55	

QA/QC Report

Client: Project: Sample Matrix:	S.S. Papadop Isotope Samp Water		iates, Inc.			Dat Dat Dat	vice Reque e Collected e Received e Analyzed e Extracted	l: 08 : 08 l: 08	1907030 /01/19 /02/19 /7/19	
			Dunligat	o Motuir S	nileo Sumu		e Extracted	1; IN2	4	
			Duplicat	e Matrix S Total Sul	-	пагу				
Sample Name:	02N22W07N	101S					Unit	s: m	g/L	
Lab Code:	K1907030-00	)1					Basis	s: NA	4	
Analysis Method:	SM 4500-S2-	D								
Prep Method:	None									
				<b>x Spike</b> 80-001MS		Duplicate M K1907030-	-	e		
	Sample		Spike			Spike		% Rec		RPD
Analyte Name	Result	Result	Amount	% Rec	Result	Amount	% Rec	Limits	RPD	Limit
Total Sulfide	ND U	1.94	1.88	104	1.93	1.88	103	69-123	<1	20

Results flagged with an asterisk (*) indicate values outside control criteria.

Results flagged with a pound (#) indicate the control criteria is not applicable.

#### QA/QC Report

Client: Project	S.S. Papadopul Isotope Sampli	los & Associates, Inc.				Service Request: Date Collected:		
Sample Matrix:	Water					Date Received:		-
Sampie Matrix.	water					Date Analyzed:		-
		Rep	licate Sam	ple Summary		Dute i indig zeut	00/07/1	·
		•		try Paramete				
Sample Name:	02N22W07M0	01 <b>S</b>				Units:	mg/L	
Lab Code:	K1907030-00	1				Basis:	NA	
					Duplicate Sample K1907030-			
				Sample	001DUP			
Analyte Name		Analysis Method	MRL	Result	Result	Average	RPD	<b>RPD</b> Limit
Carbon, Dissolved Organ	ic (DOC)	SM 5310 C	0.50	0.72	0.66	0.692	8	10
Total Sulfide		SM 4500-S2- D	0.050	ND U	ND U	NC	NC	20

Results flagged with an asterisk (*) indicate values outside control criteria.

Results flagged with a pound (#) indicate the control criteria is not applicable.

QA/QC	Report
-------	--------

Client: Project Sample Matrix:	S.S. Papadopulos & Associates, Inc. Isotope Sampling Water				Service Request: Date Collected: Date Received: Date Analyzed:	08/01/19 08/02/19	9
	-		ple Summary try Paramete		2 4 6 1 1 1 4 1 9 2 6 4 1	00,02,1	, ,
Sample Name:	02N22W07M01S				Units:	pH Uni	ts
Lab Code:	K1907030-001				Basis:	NA	
			Sample	Duplicate Sample K1907030- 001DUP			
Analyte Name	Analysis Method	MRL	Result	Result	Average	RPD	<b>RPD</b> Limit
pН	SM 4500-H+ B	-	7.63	7.72	7.68	1	20

Results flagged with an asterisk (*) indicate values outside control criteria.

Results flagged with a pound (#) indicate the control criteria is not applicable.

QA/QC Rej	port
-----------	------

Client:	S.S. Papadopulos & Associa	tes, Inc.			Service Reque Date Collect		/030
Project	Isotope Sampling						
Sample Matrix:	Water				Date Receiv		
					Date Analyz	ed: 08/06/	19
		Replic	ate Sample Sun	nmary			
		General	Chemistry Par	ameters			
Sample Name:	Batch QC				Un	its: mg/L	
Lab Code:	K1907038-001				Ba	sis: NA	
	An alunda Mada al		Sample	Duplicate Sample K1907038- 001DUP			
Analyte Name	Analysis Method	MRL	Result	Result	Average	RPD	RPD Limit
Alkalinity as CaCO3, Tota	al SM 2320 B	15	145	143	144	1	20

Results flagged with an asterisk (*) indicate values outside control criteria.

Results flagged with a pound (#) indicate the control criteria is not applicable.

QA/QC I	Report
---------	--------

Client:	S.S. Papadopulos & Associat	tes, Inc.			Service Requ	est: K1907	/030
Project	Isotope Sampling				Date Collect	ed: NA	
Sample Matrix:	Water				Date Receiv	ed: NA	
					Date Analyz	ed: 08/06/	19
		Replic	ate Sample Sun	nmary			
		General	Chemistry Par	ameters			
Sample Name:	Batch QC				Uı	its: mg/L	
Lab Code:	K1907038-012				Ba	sis: NA	
			Sample	Duplicate Sample K1907038- 012DUP			
Analyte Name	Analysis Method	MRL	Result	Result	Average	RPD	<b>RPD</b> Limit
Alkalinity as CaCO3, Tota	al SM 2320 B	15	118	117	118	<1	20

Results flagged with an asterisk (*) indicate values outside control criteria.

Results flagged with a pound (#) indicate the control criteria is not applicable.

QA/QC Report

Client:	S.S. Papadopulos & Associates, Inc.
Project:	Isotope Sampling
Sample Matrix:	Water

## Lab Control Sample Summary General Chemistry Parameters

Service Request: K1907030 Date Analyzed: 08/02/19 - 08/07/19

> Units:mg/L Basis:NA

Analyte Name	<b>Analytical Method</b>	Result	Spike Amount	% Rec	% Rec Limits
Alkalinity as CaCO3, Total	SM 2320 B	163	163	100	90-110
Bromide	300.0	2.52	2.50	101	90-110
Carbon, Dissolved Organic (DOC)	SM 5310 C	24.6	25.0	98	83-117
Chloride	300.0	4.78	5.00	96	90-110
Nitrate as Nitrogen	300.0	2.43	2.50	97	90-110
Nitrite as Nitrogen	300.0	2.51	2.50	100	90-110
Solids, Total Dissolved	SM 2540 C	957	922	104	85-115
Sulfate	300.0	4.90	5.00	98	90-110
Total Sulfide	SM 4500-S2- D	1.83	1.88	98	85-106

QA/QC Report

Client:	S.S. Papadopulos & Associates, Inc.
Project:	Isotope Sampling
Sample Matrix:	Water

## **Service Request:** K1907030 **Date Analyzed:** 08/02/19

## Lab Control Sample Summary General Chemistry Parameters

Units:pH Units Basis:NA

Analyte Name	Analytical Method	Result	Spike Amount	% Rec	% Rec Limits
pH	SM 4500-H+ B	9.26	9.34	99	85-115

QA/QC Report

Client:	S.S. Papadopulos & Associates, Inc.
Project:	Isotope Sampling
Sample Matrix:	Water

**Service Request:** K1907030 **Date Analyzed:** 08/06/19

## Lab Control Sample Summary General Chemistry Parameters

Units:mg/L Basis:NA

Analyte Name	Analytical Method	Result	Spike Amount	% Rec	% Rec Limits
Alkalinity as CaCO3, Total	SM 2320 B	164	163	101	90-110

QA/QC Report

Client:	S.S. Papadopulos & Associates, Inc.
Project:	Isotope Sampling
Sample Matrix:	Water

## **Service Request:** K1907030 **Date Analyzed:** 08/02/19

## Lab Control Sample Summary General Chemistry Parameters

Units:mg/L Basis:NA

Analyte Name	<b>Analytical Method</b>	Result	Spike Amount	% Rec	% Rec Limits
Bromide	300.0	2.51			90-110
Chloride	300.0	4.77			90-110
Nitrate as Nitrogen	300.0	2.43			90-110
Nitrite as Nitrogen	300.0	2.50			90-110
Sulfate	300.0	4.89			90-110

QA/QC Report

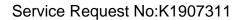
Client:	S.S. Papadopulos & Associates, Inc.
Project:	Isotope Sampling
Sample Matrix:	Water

## **Service Request:** K1907030 **Date Analyzed:** 08/02/19

## Lab Control Sample Summary General Chemistry Parameters

Units:mg/L Basis:NA

Analyte Name	<b>Analytical Method</b>	Result	Spike Amount	% Rec	% Rec Limits
Bromide	300.0	2.51			90-110
Chloride	300.0	4.78			90-110
Nitrate as Nitrogen	300.0	2.43			90-110
Nitrite as Nitrogen	300.0	2.51			90-110
Sulfate	300.0	4.89			90-110





Brad Bessinger S.S. Papadopulos & Associates, Inc. 416 NE Dallas St., Suite 201 Camas, WA 98607

# Laboratory Results for: Isotope Sampling

Dear Brad,

Enclosed are the results of the sample(s) submitted to our laboratory August 09, 2019 For your reference, these analyses have been assigned our service request number **K1907311**.

Analyses were performed according to our laboratory's NELAP-approved quality assurance program. The test results meet requirements of the current NELAP standards, where applicable, and except as noted in the laboratory case narrative provided. For a specific list of NELAP-accredited analytes, refer to the certifications section at www.alsglobal.com. All results are intended to be considered in their entirety, and ALS Group USA Corp. dba ALS Environmental (ALS) is not responsible for use of less than the complete report. Results apply only to the items submitted to the laboratory for analysis and individual items (samples) analyzed, as listed in the report.

Please contact me if you have any questions. My extension is 3356. You may also contact me via email at Kurt.Clarkson@alsglobal.com.

Respectfully submitted,

ALS Group USA, Corp. dba ALS Environmental

Kunt Clauson

Kurt Clarkson Sr. Project Manager

> ADDRESS 1317 S. 13th Avenue, Kelso, WA 98626 PHONE +1 360 577 7222 | FAX +1 360 636 1068 ALS Group USA, Corp. dba ALS Environmental



# Narrative Documents

ALS Environmental—Kelso Laboratory 1317 South 13th Avenue, Kelso, WA 98626 Phone (360) 577-7222 Fax (360) 425-9096 www.alsglobal.com

RIGHT SOLUTIONS | RIGHT PARTNER

Page 2 of 52



Client: S.S. Papadopulos & Associates, Inc.

Project: Isotope Sampling

Service Request: K1907311 Date Received: 08/09/2019

Sample Matrix: Water

## CASE NARRATIVE

All analyses were performed consistent with the quality assurance program of ALS Environmental. This report contains analytical results for samples for the Tier II level requested by the client.

#### Sample Receipt:

Three water samples were received for analysis at ALS Environmental on 08/09/2019. Any discrepancies upon initial sample inspection are annotated on the sample receipt and preservation form included within this report. The samples were stored at minimum in accordance with the analytical method requirements.

#### Metals:

No significant anomalies were noted with this analysis.

### General Chemistry:

Method SM 5310 C, 08/28/2019: The Relative Percent Difference (RPD) criterion for the replicate analysis of Dissolved Organic Carbon in sample 02N22W09L03S was not applicable because the analyte concentration was not significantly greater than the Method Reporting Limit (MRL). Analytical values derived from measurements close to the detection limit are not subject to the same accuracy and precision criteria as results derived from measurements higher on the calibration range for the method.

Kunt Clauson

Approved by

Date

Page 3 of 52

08/30/2019



## SAMPLE DETECTION SUMMARY

CLIENT ID: 02N23W15J03S		Lab	ID: K1907	311-001		
Analyte	Results	Flag	MDL	MRL	Units	Method
Carbon, Dissolved Organic (DOC)	5.31			0.50	mg/L	SM 5310 C
Solids, Total Dissolved	3170			5.0	mg/L	SM 2540 C
Alkalinity as CaCO3, Total	1030			150	mg/L	SM 2320 B
Bromide	1.45			0.10	mg/L	300.0
Chloride	98.7			1.0	mg/L	300.0
рН	7.03				pH Units	SM 4500-H+ B
Sulfate	1430			100	mg/L	300.0
Barium	13.3			4.2	ug/L	6010C
Boron	2310			21	ug/L	6010C
Calcium	336000			21	ug/L	6010C
Iron	688			21	ug/L	6010C
Magnesium	244000			5.3	ug/L	6010C
Manganese	2220			1.1	ug/L	6010C
Potassium	19400			210	ug/L	6010C
Sodium	376000			210	ug/L	6010C

Lab ID: K1907311-002					
Flag	MDL	MRL	Units	Method	
		0.50	mg/L	SM 5310 C	
		5.0	mg/L	SM 2540 C	
		15	mg/L	SM 2320 B	
		0.10	mg/L	300.0	
		10	mg/L	300.0	
		5.0	mg/L	300.0	
		0.10	mg/L	300.0	
			pH Units	SM 4500-H+ B	
		100	mg/L	300.0	
		4.2	ug/L	6010C	
		21	ug/L	6010C	
		21	ug/L	6010C	
		5.3	ug/L	6010C	
		1.1	ug/L	6010C	
		210	ug/L	6010C	
		42000	ug/L	6010C	
F			Flag         MDL         MRL           0.50         5.0           15         0.10           10         5.0           10         5.0           10         5.0           11         21           5.3         1.1           210         210	Flag         MDL         MRL         Units           0.50         mg/L         5.0         mg/L           15         mg/L         15         mg/L           0.10         mg/L         10         mg/L           5.0         mg/L         10         mg/L           0.10         mg/L         5.0         mg/L           0.10         mg/L         5.0         mg/L           0.10         mg/L         0.10         mg/L           100         mg/L         4.2         ug/L           21         ug/L         21         ug/L           5.3         ug/L         5.3         ug/L           1.1         ug/L         210         ug/L	

CLIENT ID: 02N22W09L03S	Lab ID: K1907311-003					
Analyte	Results	Flag	MDL	MRL	Units	Method
Carbon, Dissolved Organic (DOC)	0.85			0.50	mg/L	SM 5310 C
Solids, Total Dissolved	1160			5.0	mg/L	SM 2540 C
Alkalinity as CaCO3, Total	220			15	mg/L	SM 2320 B
Bromide	0.63			0.10	mg/L	300.0
Chloride	64.4			1.0	mg/L	300.0



## SAMPLE DETECTION SUMMARY

CLIENT ID: 02N22W09L03S	Lab ID: K1907311-003					
Analyte	Results	Flag	MDL	MRL	Units	Method
рН	7.68				pH Units	SM 4500-H+ B
Sulfate	474			20	mg/L	300.0
Barium	23.6			4.2	ug/L	6010C
Boron	489			21	ug/L	6010C
Calcium	131000			21	ug/L	6010C
Iron	538			21	ug/L	6010C
Magnesium	33500			5.3	ug/L	6010C
Manganese	163			1.1	ug/L	6010C
Potassium	5240			210	ug/L	6010C
Sodium	145000			210	ug/L	6010C



# Sample Receipt Information

ALS Environmental—Kelso Laboratory 1317 South 13th Avenue, Kelso, WA 98626 Phone (360) 577-7222 Fax (360) 425-9096 www.alsglobal.com

RIGHT SOLUTIONS | RIGHT PARTNER

Page 6 of 52

Client:S.S. Papadopulos & Associates, Inc.Project:Isotope Sampling

## SAMPLE CROSS-REFERENCE

SAMPLE #	CLIENT SAMPLE ID	DATE	<u>TIME</u>
K1907311-001	02N23W15J03S	8/8/2019	1018
K1907311-002	02N22W07M03S	8/8/2019	1113
K1907311-003	02N22W09L03S	8/8/2019	1505

										1(	01	гс 11	16	33	)					*000				SR# COC Setof_ COC#	1073	]
(ALS) Enuire	)nme	a e a É ca	44669	131	7 South	1 13th	Ave, K	(elso, ¹	NA 98			(360) Isglob			800-6	95-72	22758	<b>XX (36</b> 0	) 636-	-1066	, 		_		Page 1	of 1
Project Name ISOTOPE Salup	Project NL	imber:				F	Чан	Lo Lo	70		14D		08D	2		180D										
Project Manager Brad Bes Company SS Payoado Address 416 NE Dalle Phone # 360-566-711 Sampler Signature	as stars	+ Ass vite 20		icom	NUMBER OF CONTAINERS	SM 4500-H+ B / pH /	1	١	`		SM 2320 B-1997(2011) / 1	300.0 / Br	300.0 / Chloride	300.0 / SO4	SM 5310 C / TOC D -	6010C / Metals T 11			<u>σ</u>	XT.		Remarks				
		SAMF	LING Time	Matrix																			Ī			
CLIENT SAMPLE ID	LABID	Date 8/8/19	10:18		5	V		i	7	너	7	ァ	2	レ	~	~				╡			7			
1.02NZ3W15JO35		8/8/19	11:13		5	V	~	~	٠	6	-	~	Ĵ	v	~	2				-†			7			
2.02N 22W07M035 3.02N 22W091_035		8/8/19	15:05		र्षे	~	v	v	~	c	~	レ	v	Ŀ	2	~										
4.		OIDUI			<u> </u>									~				1								
5.																										
6.																										
7.																										
8.					1																					
9.			I																							
10.		·····			<u> </u>					-1																
Report Requirements         I. Routine Report: Method         Blank, Surrogate, as         required         II. Report Dup., MS, MSD         as required         III. CLP Like Summary         (no raw data)         IV. Data Validation Report         V. EDD	P.O.# Bill To: 6_S	Dund Rec Day andard	nd hci2 juiremen _48 hr.		pecia	Di	ssolv	ed Me	etals:	Al	As				вС	Cd a C	Co d d Co	Cr Ci Cr	ı Fe Cu	Pt Fe	o Mg Pb	<u>nalyzed</u> 3 Mn Mo Ni K A Mg Mn Mo Ni K Procedure: AK CA	Ag	Na Se Sr Ti Si	n V Zn Hg	)ne)
Relinquished By:	F	Requested Report			Re	ling	uish	ed l	By:			4	F	Rece	eive	d B	y:				Re	linquished By:		Ree	ceived By:	
			-,.			-			. , .				متعاهدته ومدها معاويته				_									
Signature Katuleen Kueppe	Signature	7		Sign	ature						Si	gnat J/L	ure M		Ro	d	13		Si	igna	iture			Signature		ł
Printed Name United Water	fee	d'ex_		Print	ed Na	ame					Pr	rinteo A	d Na	me	- <u>F</u> (	<u><u><u></u></u></u>	<u>~</u>				d Na	ame		Printed Name	)	
Firm 8/8/19 16.00	Firm 8/8	119	15:00	Firm								m 5.9	1. 1.	9	]	10	30	Ļ		irm				Firm		
Date/Time	Date/Time			Date	Time	;					<del>الم</del>	ate/T	ime			<u> </u>		<u> </u>	D	ate/	Time	9		Date/Time		

(ALS)				PC_1	
- 9.1×*	Cooler Receipt and I		n		
ent -SS - Pat United	Water Conser	Service Request K	1907311		
ceived: 8-9.17 Opened:	8.9.19 By:		ded: 8.9.19	ЭВу:Л	R
Samples were received via? USPS			urier Hand Deliv	ered	
Samples were received in: (circle)	Cooler Box Env	velope Other		A	l <b>A</b>
Were <u>custody seals</u> on coolers?	NA (Ý) N I	If yes, how many and	where? 1 Full	het	
If present, were custody seals intact?	(2) N	If present, were the	y signed and dated?	C	Ø N
Raw Corrected. Raw Corrected oler Temp Cooler Temp Blank Temp Blan		Cooler/COC ID NA	Trackir	ng Number	NA File
1.2 1.0	10,2 325	101163	8597 87	10 7881	
	<u> </u>				
			· · · · · · · · · · · · · · · · · · ·	·	
			<u> </u>	<u></u>	
Packing material: Inserts Baggies	Bubble Wrap Gel Packs	s Wet Ice Dry Ice	Sleeves	·····	
Were custody papers properly filled ou	t (ink, signed, etc.)?			NA (	Y N
					water thank
Were samples received in good condit				NA	(Ŷ N
If applicable,	tissue samples were received		e below. <b>ally Thawed Tha</b> w	ved	$\sim$
If applicable, Were all sample labels complete (i.e ar	tissue samples were received alysis, preservation, etc.)?	l: Frozen Partid	ally Thawed Tham	ved NA	Y N
If applicable,	tissue samples were received alysis, preservation, etc.)?	l: Frozen Partid	ally Thawed Tham	ved NA	$\sim$
If applicable, Were all sample labels complete (i.e ar	tissue samples were received alysis, preservation, etc.)? th custody papers? <i>Indicate</i>	1: <b>Frozen Partia</b> e major discrepancies i	ally Thawed Tham	ved NA	Y N
If applicable, Were all sample labels complete (i.e and Did all sample labels and tags agree with	tissue samples were received alysis, preservation, etc.)? th custody papers? <i>Indicate</i> ad volumes received for the t	1: Frozen Partia e major discrepancies i tests indicated?	ally Thawed Tham in the table on page 2	ved NA 2. NA NA	Y N Y N
If applicable, Were all sample labels complete (i.e and Did all sample labels and tags agree with Were appropriate bottles/containers and	tissue samples were received alysis, preservation, etc.)? th custody papers? <i>Indicate</i> ad volumes received for the t <i>MO GEN SOP</i> ) received at the	l: Frozen Partia e major discrepancies i tests indicated? e appropriate pH? Indi	ally Thawed Tham in the table on page 2	ved NA 2. NA NA	
If applicable, Were all sample labels complete (i.e and Did all sample labels and tags agree with Were appropriate bottles/containers ar Were the pH-preserved bottles ( <i>see St</i>	tissue samples were received alysis, preservation, etc.)? th custody papers? <i>Indicate</i> ad volumes received for the t <i>MO GEN SOP</i> ) received at the	l: Frozen Partia e major discrepancies i tests indicated? e appropriate pH? Indi	ally Thawed Tham in the table on page 2	ved NA 2. NA NA ww NA	Y N Y N Y N Y N
If applicable, Were all sample labels complete (i.e and Did all sample labels and tags agree with Were appropriate bottles/containers ard Were the pH-preserved bottles ( <i>see St</i> ) Were VOA vials received without he	tissue samples were received alysis, preservation, etc.)? th custody papers? <i>Indicate</i> ad volumes received for the t <i>MO GEN SOP</i> ) received at the	l: Frozen Partia e major discrepancies i tests indicated? e appropriate pH? Indi	ally Thawed Tham in the table on page 2	ved NA 2. NA NA ww NA MA	Y Y N Y N Y N Y N
If applicable, Were all sample labels complete (i.e and Did all sample labels and tags agree with Were appropriate bottles/containers ard Were the pH-preserved bottles ( <i>see St</i> ) Were VOA vials received without he	tissue samples were received alysis, preservation, etc.)? th custody papers? <i>Indicate</i> ad volumes received for the t <i>MO GEN SOP</i> ) received at the	1: Frozen Partia e major discrepancies i tests indicated? e appropriate pH? Indi ole below.	ally Thawed Tham in the table on page 2	ved NA NA NA NA NA	Y Y N Y N Y N Y N
If applicable, Were all sample labels complete (i.e and Did all sample labels and tags agree with Were appropriate bottles/containers ard Were the pH-preserved bottles ( <i>see St</i> ) Were VOA vials received without he Was C12/Res negative?	tissue samples were received alysis, preservation, etc.)? th custody papers? <i>Indicate</i> ad volumes received for the t <i>MO GEN SOP</i> ) received at the adspace? <i>Indicate in the tab</i>	1: Frozen Partia e major discrepancies i tests indicated? e appropriate pH? Indi ole below.	ally Thawed Thaw	ved NA NA NA NA NA	Y Y N Y N Y N Y N
If applicable, Were all sample labels complete (i.e and Did all sample labels and tags agree with Were appropriate bottles/containers ard Were the pH-preserved bottles ( <i>see St</i> ) Were VOA vials received without he Was C12/Res negative?	tissue samples were received alysis, preservation, etc.)? th custody papers? <i>Indicate</i> ad volumes received for the t <i>MO GEN SOP</i> ) received at the adspace? <i>Indicate in the tab</i>	1: Frozen Partia e major discrepancies i tests indicated? e appropriate pH? Indi ole below.	ally Thawed Thaw	ved NA NA NA NA NA	Y Y N Y N Y N Y N
If applicable, Were all sample labels complete (i.e and Did all sample labels and tags agree with Were appropriate bottles/containers ard Were the pH-preserved bottles ( <i>see St</i> ) Were VOA vials received without he Was C12/Res negative?	tissue samples were received alysis, preservation, etc.)? th custody papers? <i>Indicate</i> ad volumes received for the t <i>MO GEN SOP</i> ) received at the adspace? <i>Indicate in the tab</i>	1: Frozen Partia e major discrepancies i tests indicated? e appropriate pH? Indi ole below.	ally Thawed Thaw	ved NA NA NA NA NA	Y Y N Y N Y N Y N
If applicable, Were all sample labels complete (i.e and Did all sample labels and tags agree with Were appropriate bottles/containers ard Were the pH-preserved bottles ( <i>see St</i> ) Were VOA vials received without he Was C12/Res negative?	tissue samples were received alysis, preservation, etc.)? th custody papers? <i>Indicate</i> ad volumes received for the t <i>MO GEN SOP</i> ) received at the adspace? <i>Indicate in the tab</i>	1: Frozen Partia e major discrepancies i tests indicated? e appropriate pH? Indi ole below.	ally Thawed Thaw	ved NA NA NA NA NA	Y Y N Y N Y N Y N
If applicable, Were all sample labels complete (i.e and Did all sample labels and tags agree with Were appropriate bottles/containers ard Were the pH-preserved bottles (see St Were VOA vials received without he Was C12/Res negative? Sample ID on Bottle	tissue samples were received alysis, preservation, etc.)? th custody papers? <i>Indicate</i> ad volumes received for the t <i>MO GEN SOP</i> ) received at the adspace? <i>Indicate in the tab</i> Sample ID on C	I:       Frozen       Partia         e major discrepancies i       i         tests indicated?       i         e appropriate pH? Indi       i         ble below.       i         coc       i	ally Thawed Thaw in the table on page 2 icate in the table belo identifi	ved NA NA NA NA NA NA NA MA gent Lot	Y N Y N Y N Y N Y N Y N
If applicable, Were all sample labels complete (i.e and Did all sample labels and tags agree with Were appropriate bottles/containers ard Were the pH-preserved bottles (see St Were VOA vials received without he Was C12/Res negative? Sample ID on Bottle	tissue samples were received alysis, preservation, etc.)? th custody papers? <i>Indicate</i> ad volumes received for the t <i>MO GEN SOP</i> ) received at the adspace? <i>Indicate in the tab</i>	I:       Frozen       Partia         e major discrepancies i       i         tests indicated?       i         e appropriate pH? Indi       i         ble below.       i         coc       i	ally Thawed Thaw in the table on page 2 icate in the table belo identifi	ved NA NA NA NA NA NA NA MA gent Lot	Y Y N Y N Y N Y N
If applicable, Were all sample labels complete (i.e and Did all sample labels and tags agree with Were appropriate bottles/containers ard Were the pH-preserved bottles (see St Were VOA vials received without he Was C12/Res negative? Sample ID on Bottle	tissue samples were received alysis, preservation, etc.)? th custody papers? <i>Indicate</i> ad volumes received for the t <i>MO GEN SOP</i> ) received at the adspace? <i>Indicate in the tab</i> Sample ID on C	I:       Frozen       Partia         e major discrepancies i       i         tests indicated?       i         e appropriate pH? Indi       i         ble below.       i         coc       i	ally Thawed Thaw in the table on page 2 icate in the table belo identifi	ved NA NA NA NA NA NA NA MA gent Lot	Y N Y N Y N Y N Y N Y N
If applicable, Were all sample labels complete (i.e and Did all sample labels and tags agree with Were appropriate bottles/containers ard Were the pH-preserved bottles (see St Were VOA vials received without he Was C12/Res negative? Sample ID on Bottle	tissue samples were received alysis, preservation, etc.)? th custody papers? <i>Indicate</i> ad volumes received for the t <i>MO GEN SOP</i> ) received at the adspace? <i>Indicate in the tab</i> Sample ID on C	I:       Frozen       Partia         e major discrepancies i       i         tests indicated?       i         e appropriate pH? Indi       i         ble below.       i         coc       i	ally Thawed Thaw in the table on page 2 icate in the table belo identifi	ved NA NA NA NA NA NA NA MA gent Lot	Y N Y N Y N Y N Y N Y N
If applicable, Were all sample labels complete (i.e and Did all sample labels and tags agree with Were appropriate bottles/containers ard Were the pH-preserved bottles (see St Were VOA vials received without he Was C12/Res negative? Sample ID on Bottle	tissue samples were received alysis, preservation, etc.)? th custody papers? <i>Indicate</i> ad volumes received for the t <i>MO GEN SOP</i> ) received at the adspace? <i>Indicate in the tab</i> Sample ID on C	I:       Frozen       Partia         e major discrepancies i       itests indicated?         e appropriate pH?       Indi         ble below.       itested?         coc       itested?         iroke       pH         Reagen	ally Thawed Tham in the table on page 2 icate in the table belo identifi	ved NA NA NA NA NA NA NA MA gent Lot	Y N Y N Y N Y N Y N Y N
If applicable, Were all sample labels complete (i.e and Did all sample labels and tags agree with Were appropriate bottles/containers ard Were the pH-preserved bottles (see St Were VOA vials received without he Was C12/Res negative? Sample ID on Bottle	tissue samples were received alysis, preservation, etc.)? th custody papers? <i>Indicate</i> ad volumes received for the t <i>AO GEN SOP</i> ) received at the adspace? <i>Indicate in the tab</i> Sample ID on C Sample ID on C Uttle Count ottle Type Temp space B	I:       Frozen       Partia         e major discrepancies i       i         tests indicated?       i         e appropriate pH? Indi       i         ble below.       i         coc       i         iroke       pH         Reagen       i	ally Thawed Tham in the table on page 2 icate in the table belo identifi identifi	ved NA NA NA NA NA NA NA MA gent Lot	Y N Y N Y N Y N Y N Y N
If applicable, Were all sample labels complete (i.e and Did all sample labels and tags agree with Were appropriate bottles/containers ard Were the pH-preserved bottles (see St Were VOA vials received without he Was C12/Res negative? Sample ID on Bottle	tissue samples were received alysis, preservation, etc.)? th custody papers? <i>Indicate</i> ad volumes received for the t <i>AO GEN SOP</i> ) received at the adspace? <i>Indicate in the tab</i> Sample ID on C Sample ID on C	I:       Frozen       Partia         e major discrepancies i       itests indicated?         e appropriate pH?       Indi         ble below.       itested?         coc       itested?         iroke       pH         Reagen	ally Thawed Tham in the table on page 2 icate in the table belo identifi identifi	ved NA NA NA NA NA NA NA MA gent Lot	Y N Y N Y N Y N Y N Y N
If applicable, Were all sample labels complete (i.e and Did all sample labels and tags agree with Were appropriate bottles/containers ard Were the pH-preserved bottles (see St Were VOA vials received without he Was C12/Res negative? Sample ID on Bottle	tissue samples were received alysis, preservation, etc.)? th custody papers? <i>Indicate</i> ad volumes received for the t <i>AO GEN SOP</i> ) received at the adspace? <i>Indicate in the tab</i> Sample ID on C Sample ID on C Uttle Count ottle Type Temp space B	I:       Frozen       Partia         e major discrepancies i       i         tests indicated?       i         e appropriate pH? Indi       i         ble below.       i         coc       i         iroke       pH         Reagen       i	ally Thawed Tham in the table on page 2 icate in the table belo identifi identifi	ved NA NA NA NA NA NA NA MA gent Lot	Y N Y N Y N Y N Y N Y N

Page____of____



# **Miscellaneous Forms**

ALS Environmental—Kelso Laboratory 1317 South 13th Avenue, Kelso, WA 98626 Phone (360) 577-7222 Fax (360) 425-9096 www.alsglobal.com

RIGHT SOLUTIONS | RIGHT PARTNER

Page 10 of 52

#### **Inorganic Data Qualifiers**

- * The result is an outlier. See case narrative.
- # The control limit criteria is not applicable. See case narrative.
- B The analyte was found in the associated method blank at a level that is significant relative to the sample result as defined by the DOD or NELAC standards.
- E The result is an estimate amount because the value exceeded the instrument calibration range.
- J The result is an estimated value.
- U The analyte was analyzed for, but was not detected ("Non-detect") at or above the MRL/MDL. DOD-QSM 4.2 definition : Analyte was not detected and is reported as less than the LOD or as defined by the project. The detection limit is adjusted for dilution.
- i The MRL/MDL or LOQ/LOD is elevated due to a matrix interference.
- X See case narrative.
- Q See case narrative. One or more quality control criteria was outside the limits.
- H The holding time for this test is immediately following sample collection. The samples were analyzed as soon as possible after receipt by the laboratory.

#### **Metals Data Qualifiers**

- # The control limit criteria is not applicable. See case narrative.
- J The result is an estimated value.
- E The percent difference for the serial dilution was greater than 10%, indicating a possible matrix interference in the sample.
- M The duplicate injection precision was not met.
- N The Matrix Spike sample recovery is not within control limits. See case narrative.
- S The reported value was determined by the Method of Standard Additions (MSA).
- U The analyte was analyzed for, but was not detected ("Non-detect") at or above the MRL/MDL.
- DOD-QSM 4.2 definition : Analyte was not detected and is reported as less than the LOD or as defined by the project. The detection limit is adjusted for dilution.
- W The post-digestion spike for furnace AA analysis is out of control limits, while sample absorbance is less than 50% of spike absorbance.
- $i \,$   $\,$  The MRL/MDL or LOQ/LOD is elevated due to a matrix interference.
- X See case narrative.
- + The correlation coefficient for the MSA is less than 0.995.
- Q See case narrative. One or more quality control criteria was outside the limits.

#### **Organic Data Qualifiers**

- * The result is an outlier. See case narrative.
- # The control limit criteria is not applicable. See case narrative.
- A A tentatively identified compound, a suspected aldol-condensation product.
- B The analyte was found in the associated method blank at a level that is significant relative to the sample result as defined by the DOD or NELAC standards.
- C The analyte was qualitatively confirmed using GC/MS techniques, pattern recognition, or by comparing to historical data.
- D The reported result is from a dilution.
- E The result is an estimated value.
- J The result is an estimated value.
- N The result is presumptive. The analyte was tentatively identified, but a confirmation analysis was not performed.
- P The GC or HPLC confirmation criteria was exceeded. The relative percent difference is greater than 40% between the two analytical results.
- U The analyte was analyzed for, but was not detected ("Non-detect") at or above the MRL/MDL.
   DOD-QSM 4.2 definition : Analyte was not detected and is reported as less than the LOD or as defined by the project. The detection limit is adjusted for dilution.
- i The MRL/MDL or LOQ/LOD is elevated due to a chromatographic interference.
- X See case narrative.
- Q See case narrative. One or more quality control criteria was outside the limits.

#### Additional Petroleum Hydrocarbon Specific Qualifiers

- ${f F}$  The chromatographic fingerprint of the sample matches the elution pattern of the calibration standard.
- L The chromatographic fingerprint of the sample resembles a petroleum product, but the elution pattern indicates the presence of a greater amount of lighter molecular weight constituents than the calibration standard.
- H The chromatographic fingerprint of the sample resembles a petroleum product, but the elution pattern indicates the presence of a greater amount of heavier molecular weight constituents than the calibration standard.
- O The chromatographic fingerprint of the sample resembles an oil, but does not match the calibration standard.
- Y The chromatographic fingerprint of the sample resembles a petroleum product eluting in approximately the correct carbon range, but the elution pattern does not match the calibration standard.
- Z The chromatographic fingerprint does not resemble a petroleum product.

## Page 11 of 52

# ALS Group USA Corp. dba ALS Environmental (ALS) - Kelso State Certifications, Accreditations, and Licenses

Agency	Web Site	Number
Alaska DEH	http://dec.alaska.gov/eh/lab/cs/csapproval.htm	UST-040
Arizona DHS	http://www.azdhs.gov/lab/license/env.htm	AZ0339
Arkansas - DEQ	http://www.adeq.state.ar.us/techsvs/labcert.htm	88-0637
California DHS (ELAP)	http://www.cdph.ca.gov/certlic/labs/Pages/ELAP.aspx	2795
DOD ELAP	http://www.denix.osd.mil/edqw/Accreditation/AccreditedLabs.cfm	L16-58-R4
Florida DOH	http://www.doh.state.fl.us/lab/EnvLabCert/WaterCert.htm	E87412
Hawaii DOH	http://health.hawaii.gov/	-
ISO 17025	http://www.pjlabs.com/	L16-57
Louisiana DEQ	http://www.deq.louisiana.gov/page/la-lab-accreditation	03016
Maine DHS	http://www.maine.gov/dhhs/	WA01276
Minnesota DOH	http://www.health.state.mn.us/accreditation	053-999-457
Nevada DEP	http://ndep.nv.gov/bsdw/labservice.htm	WA01276
New Jersey DEP	http://www.nj.gov/dep/enforcement/oqa.html	WA005
New York - DOH	https://www.wadsworth.org/regulatory/elap	12060
North Carolina DEQ	https://deq.nc.gov/about/divisions/water-resources/water-resources- data/water-sciences-home-page/laboratory-certification-branch/non-field-lab- certification	605
Oklahoma DEQ	http://www.deq.state.ok.us/CSDnew/labcert.htm	9801
Oregon – DEQ (NELAP)	http://public.health.oregon.gov/LaboratoryServices/EnvironmentalLaborator yAccreditation/Pages/index.aspx	WA100010
South Carolina DHEC	http://www.scdhec.gov/environment/EnvironmentalLabCertification/	61002
Texas CEQ	http://www.tceq.texas.gov/field/qa/env_lab_accreditation.html	T104704427
Washington DOE	http://www.ecy.wa.gov/programs/eap/labs/lab-accreditation.html	C544
Wyoming (EPA Region 8)	https://www.epa.gov/region8-waterops/epa-region-8-certified-drinking-water-	-
Kelso Laboratory Website	www.alsglobal.com to our laboratory's NELAP-approved quality assurance program. A complete	NA

Analyses were performed according to our laboratory's NELAP-approved quality assurance program. A complete listing of specific NELAP-certified analytes, can be found in the certification section at www.ALSGlobal.com or at the accreditation bodies web site.

Please refer to the certification and/or accreditation body's web site if samples are submitted for compliance purposes. The states highlighted above, require the analysis be listed on the state certification if used for compliance purposes and if the method/anlayte is offered by that state.

## Acronyms

ASTM	American Society for Testing and Materials
A2LA	American Association for Laboratory Accreditation
CARB	California Air Resources Board
CAS Number	Chemical Abstract Service registry Number
CFC	Chlorofluorocarbon
CFU	Colony-Forming Unit
DEC	Department of Environmental Conservation
DEQ	Department of Environmental Quality
DHS	Department of Health Services
DOE	Department of Ecology
DOH	Department of Health
EPA	U. S. Environmental Protection Agency
ELAP	Environmental Laboratory Accreditation Program
GC	Gas Chromatography
GC/MS	Gas Chromatography/Mass Spectrometry
LOD	Limit of Detection
LOQ	Limit of Quantitation
LUFT	Leaking Underground Fuel Tank
M MCL	Modified Maximum Contaminant Level is the highest permissible concentration of a substance allowed in drinking water as established by the USEPA.
MDL	Method Detection Limit
MPN	Most Probable Number
MRL	Method Reporting Limit
NA	Not Applicable
NC	Not Calculated
NCASI	National Council of the Paper Industry for Air and Stream Improvement
ND	Not Detected
NIOSH	National Institute for Occupational Safety and Health
PQL	Practical Quantitation Limit
RCRA	Resource Conservation and Recovery Act
SIM	Selected Ion Monitoring
TPH tr	Total Petroleum Hydrocarbons Trace level is the concentration of an analyte that is less than the PQL but greater than or equal to the MDL.

Analyst Summary report

Client:	S.S. Papadopulos & Associates, Inc.	Service Request: K1907311
Project:	Isotope Sampling/	

Sample Name:	02N23W15J03S	Date Collected:	08/8/19
Lab Code:	K1907311-001	Date Received:	08/9/19
Sample Matrix:	Water		

Analysis Method		Extracted/Digested By	Analyzed By
300.0			MRODRIGUEZ
6010C		YZOOK	AMCKORNEY
SM 2320 B			DBRADBURY
SM 2540 C			JMADISON
SM 4500-H+ B			ACHEATLEY
SM 4500-S2- D			BDITZLER
SM 5310 C			BDITZLER
Sample Name:	02N23W15J03S		Date Collected: 08/8/19
Lab Code:	K1907311-001.R01		Date Received: 08/9/19
Sample Matrix:	Water		
			A ]
Analysis Method		Extracted/Digested By	Analyzed By
SM 2320 B			DBRADBURY
	00110011001 (000		
Sample Name:	02N22W07M03S		Date Collected: 08/8/19
Lab Code:	K1907311-002		<b>Date Received:</b> 08/9/19
Sample Matrix:	Water		
Analysis Method		Extracted/Digested By	Analyzed By
300.0			MRODRIGUEZ
6010C		YZOOK	AMCKORNEY
SM 2320 B			DBRADBURY
SM 2540 C			JMADISON
SM 4500-H+ B			ACHEATLEY
SM 4500-S2- D			BDITZLER
SM 5310 C			BDITZLER

Analyst Summary report

Client:	S.S. Papadopulos & Associates, Inc.	Service Request: K1907311
Project:	Isotope Sampling/	
Sample Name:	02N22W09L03S	Date Collected: 08/8/19

Sample Name:	02N22W09L03S	Date Collected: 08/8/19
Lab Code:	K1907311-003	Date Received: 08/9/19
Sample Matrix:	Water	

Analysis Method	Extracted/Digested By	Analyzed By
300.0		MRODRIGUEZ
6010C	YZOOK	AMCKORNEY
SM 2320 B		DBRADBURY
SM 2540 C		JMADISON
SM 4500-H+ B		ACHEATLEY
SM 4500-S2- D		BDITZLER
SM 5310 C		BDITZLER



# Sample Results

ALS Environmental—Kelso Laboratory 1317 South 13th Avenue, Kelso, WA 98626 Phone (360) 577-7222 Fax (360) 425-9096 www.alsglobal.com

RIGHT SOLUTIONS | RIGHT PARTNER

Page 16 of 52



# Metals

ALS Environmental—Kelso Laboratory 1317 South 13th Avenue, Kelso, WA 98626 Phone (360) 577-7222 Fax (360) 425-9096 www.alsglobal.com

RIGHT SOLUTIONS | RIGHT PARTNER

Page 17 of 52

Analytical Report

Client:	S.S. Papadopulos & Associates, Inc.	Service Request:	K1907311
Project:	Isotope Sampling	Date Collected:	08/08/19 10:18
Sample Matrix:	Water	Date Received:	08/09/19 10:30
Sample Name: Lab Code:	02N23W15J03S K1907311-001	Basis:	NA

	Analysis							
Analyte Name	Method	Result	Units	MRL	Dil.	Date Analyzed	Date Extracted	Q
Barium	6010C	13.3	ug/L	4.2	1	08/21/19 15:03	08/19/19	
Boron	6010C	2310	ug/L	21	1	08/21/19 15:03	08/19/19	
Calcium	6010C	336000	ug/L	21	1	08/21/19 15:03	08/19/19	
Iron	6010C	688	ug/L	21	1	08/21/19 15:03	08/19/19	
Magnesium	6010C	244000	ug/L	5.3	1	08/21/19 15:03	08/19/19	
Manganese	6010C	2220	ug/L	1.1	1	08/21/19 15:03	08/19/19	
Potassium	6010C	19400	ug/L	210	1	08/21/19 15:03	08/19/19	
Sodium	6010C	376000	ug/L	210	1	08/21/19 15:03	08/19/19	

Analytical Report

Client:	S.S. Papadopulos & Associates, Inc.	Service Request:	K1907311
Project:	Isotope Sampling	Date Collected:	08/08/19 11:13
Sample Matrix:	Water	Date Received:	08/09/19 10:30
Sample Name: Lab Code:	02N22W07M03S K1907311-002	Basis:	NA

	Analysis							
Analyte Name	Method	Result	Units	MRL	Dil.	Date Analyzed	Date Extracted	Q
Barium	6010C	11.7	ug/L	4.2	1	08/21/19 15:06	08/19/19	
Boron	6010C	1090	ug/L	21	1	08/21/19 15:06	08/19/19	
Calcium	6010C	646000	ug/L	21	1	08/21/19 15:06	08/19/19	
Iron	6010C	ND U	ug/L	21	1	08/21/19 15:06	08/19/19	
Magnesium	6010C	257000	ug/L	5.3	1	08/21/19 15:06	08/19/19	
Manganese	6010C	1720	ug/L	1.1	1	08/21/19 15:06	08/19/19	
Potassium	6010C	28000	ug/L	210	1	08/21/19 15:06	08/19/19	
Sodium	6010C	510000	ug/L	42000	100	08/21/19 15:41	08/19/19	

Analytical Report

Client:	S.S. Papadopulos & Associates, Inc.	Service Request:	K1907311
Project:	Isotope Sampling	Date Collected:	08/08/19 15:05
Sample Matrix:	Water	Date Received:	08/09/19 10:30
Sample Name: Lab Code:	02N22W09L03S K1907311-003	Basis:	NA

	Analysis							
Analyte Name	Method	Result	Units	MRL	Dil.	Date Analyzed	Date Extracted	Q
Barium	6010C	23.6	ug/L	4.2	1	08/21/19 15:09	08/19/19	
Boron	6010C	489	ug/L	21	1	08/21/19 15:09	08/19/19	
Calcium	6010C	131000	ug/L	21	1	08/21/19 15:09	08/19/19	
Iron	6010C	538	ug/L	21	1	08/21/19 15:09	08/19/19	
Magnesium	6010C	33500	ug/L	5.3	1	08/21/19 15:09	08/19/19	
Manganese	6010C	163	ug/L	1.1	1	08/21/19 15:09	08/19/19	
Potassium	6010C	5240	ug/L	210	1	08/21/19 15:09	08/19/19	
Sodium	6010C	145000	ug/L	210	1	08/21/19 15:09	08/19/19	



# **General Chemistry**

ALS Environmental—Kelso Laboratory 1317 South 13th Avenue, Kelso, WA 98626 Phone (360) 577-7222 Fax (360) 425-9096 www.alsglobal.com

RIGHT SOLUTIONS | RIGHT PARTNER

Page 21 of 52

Analytical Report

Client:	S.S. Papadopulos & Associates, Inc.	Service Request: K1907311
Project:	Isotope Sampling	<b>Date Collected:</b> 08/08/19 10:18
Sample Matrix:	Water	<b>Date Received:</b> 08/09/19 10:30
Sample Name: Lab Code:	02N23W15J03S K1907311-001	Basis: NA

Analyte Name	Analysis Method	Result	Units	MRL	Dil.	Date Analyzed Q
Alkalinity as CaCO3, Total	SM 2320 B	1030	mg/L	150	10	08/16/19 16:03
Bromide	300.0	1.45	mg/L	0.10	2	08/09/19 19:17
Chloride	300.0	<b>98.</b> 7	mg/L	1.0	10	08/09/19 19:28
Nitrate as Nitrogen	300.0	ND U	mg/L	0.10	2	08/09/19 19:17
Nitrite as Nitrogen	300.0	ND U	mg/L	0.10	2	08/09/19 19:17
pH	SM 4500-H+ B	7.03	pH Units	-	1	08/09/19 13:25 H
Sulfate	300.0	1430	mg/L	100	500	08/12/19 16:07
Total Sulfide	SM 4500-S2- D	ND U	mg/L	0.050	1	08/10/19 17:25

Analytical Report

Client:	S.S. Papadopulos & Associates, Inc.	Service Request:	K1907311
Project:	Isotope Sampling	Date Collected:	08/08/19 10:18
Sample Matrix:	Water	Date Received:	08/09/19 10:30
Sample Name: Lab Code:	02N23W15J03S K1907311-001	Basis:	NA

Analyte Name	Analysis Method	Result	Units	MRL	Dil.	Date Analyzed	Q
Carbon, Dissolved Organic (DOC)	SM 5310 C	5.31	mg/L	0.50	1	08/28/19 17:32	
Solids, Total Dissolved	SM 2540 C	3170	mg/L	5.0	1	08/12/19 12:15	

Analytical Report

Client:	S.S. Papadopulos & Associates, Inc.	Service Request: K1907311
Project:	Isotope Sampling	<b>Date Collected:</b> 08/08/19 11:13
Sample Matrix:	Water	Date Received: 08/09/19 10:30
Sample Name: Lab Code:	02N22W07M03S K1907311-002	Basis: NA

Analyte Name	Analysis Method	Result	Units	MRL	Dil.	Date Analyzed Q
Alkalinity as CaCO3, Total	SM 2320 B	450	mg/L	15	1	08/15/19 17:47
Bromide	300.0	3.90	mg/L	0.10	2	08/09/19 19:49
Chloride	300.0	607	mg/L	10	100	08/09/19 20:10
Nitrate as Nitrogen	300.0	53.4	mg/L	5.0	100	08/09/19 20:10
Nitrite as Nitrogen	300.0	0.60	mg/L	0.10	2	08/09/19 19:49
pH	SM 4500-H+ B	7.22	pH Units	-	1	08/09/19 13:26 H
Sulfate	300.0	2320	mg/L	100	500	08/12/19 16:17
Total Sulfide	SM 4500-S2- D	ND U	mg/L	0.050	1	08/10/19 17:25

Analytical Report

Client:	S.S. Papadopulos & Associates, Inc.	Service Request:	K1907311
Project:	Isotope Sampling	Date Collected:	08/08/19 11:13
Sample Matrix:	Water	Date Received:	08/09/19 10:30
Sample Name: Lab Code:	02N22W07M03S K1907311-002	Basis:	NA

Analyte Name	Analysis Method	Result	Units	MRL	Dil.	Date Analyzed	Q
Carbon, Dissolved Organic (DOC)	SM 5310 C	4.91	mg/L	0.50	1	08/28/19 18:00	
Solids, Total Dissolved	SM 2540 C	4950	mg/L	5.0	1	08/12/19 12:15	

Analytical Report

Client:	S.S. Papadopulos & Associates, Inc.	Service Request:	K1907311
Project:	Isotope Sampling	Date Collected:	08/08/19 15:05
Sample Matrix:	Water	Date Received:	08/09/19 10:30
Sample Name: Lab Code:	02N22W09L03S K1907311-003	Basis:	NA

Analyte Name	Analysis Method	Result	Units	MRL	Dil.	Date Analyzed Q
Alkalinity as CaCO3, Total	SM 2320 B	220	mg/L	15	1	08/15/19 17:47
Bromide	300.0	0.63	mg/L	0.10	2	08/09/19 20:21
Chloride	300.0	64.4	mg/L	1.0	10	08/09/19 20:32
Nitrate as Nitrogen	300.0	ND U	mg/L	0.10	2	08/09/19 20:21
Nitrite as Nitrogen	300.0	ND U	mg/L	0.10	2	08/09/19 20:21
pH	SM 4500-H+ B	7.68	pH Units	-	1	08/09/19 13:27 H
Sulfate	300.0	474	mg/L	20	100	08/09/19 20:42
Total Sulfide	SM 4500-S2- D	ND U	mg/L	0.050	1	08/10/19 17:25

Analytical Report

Client:	S.S. Papadopulos & Associates, Inc.	Service Request:	K1907311
Project:	Isotope Sampling	Date Collected:	08/08/19 15:05
Sample Matrix:	Water	Date Received:	08/09/19 10:30
Sample Name: Lab Code:	02N22W09L03S K1907311-003	Basis:	NA

Analyte Name	Analysis Method	Result	Units	MRL	Dil.	Date Analyzed	Q
Carbon, Dissolved Organic (DOC)	SM 5310 C	0.85	mg/L	0.50	1	08/28/19 19:27	
Solids, Total Dissolved	SM 2540 C	1160	mg/L	5.0	1	08/12/19 12:15	



# QC Summary Forms

ALS Environmental—Kelso Laboratory 1317 South 13th Avenue, Kelso, WA 98626 Phone (360) 577-7222 Fax (360) 425-9096 www.alsglobal.com

RIGHT SOLUTIONS | RIGHT PARTNER

Page 28 of 52



# Metals

ALS Environmental—Kelso Laboratory 1317 South 13th Avenue, Kelso, WA 98626 Phone (360) 577-7222 Fax (360) 425-9096 www.alsglobal.com

RIGHT SOLUTIONS | RIGHT PARTNER

Page 29 of 52

Analytical Report

Client:	S.S. Papadopulos & Associates, Inc.	Service Request:	K1907311
Project:	Isotope Sampling	Date Collected:	NA
Sample Matrix:	Water	Date Received:	NA
Sample Name: Lab Code:	Method Blank KQ1911513-04	Basis:	NA

	Analysis							
Analyte Name	Method	Result	Units	MRL	Dil.	Date Analyzed	Date Extracted	Q
Barium	6010C	ND U	ug/L	4.2	1	08/21/19 14:48	08/19/19	
Boron	6010C	ND U	ug/L	21	1	08/21/19 14:48	08/19/19	
Calcium	6010C	ND U	ug/L	21	1	08/21/19 14:48	08/19/19	
Iron	6010C	ND U	ug/L	21	1	08/21/19 14:48	08/19/19	
Magnesium	6010C	ND U	ug/L	5.3	1	08/21/19 14:48	08/19/19	
Manganese	6010C	ND U	ug/L	1.1	1	08/21/19 14:48	08/19/19	
Potassium	6010C	ND U	ug/L	210	1	08/21/19 14:48	08/19/19	
Sodium	6010C	ND U	ug/L	210	1	08/21/19 14:48	08/19/19	

QA/QC Report

Client:	S.S. Papadopulos & Associates, Inc.
Project:	Isotope Sampling
Sample Matrix:	Water

# Service Request: K1907311 Date Analyzed: 08/21/19

# Lab Control Sample Summary Total Metals

Units:ug/L Basis:NA

# Lab Control Sample KQ1911513-03

Analyte Name	<b>Analytical Method</b>	Result	Spike Amount	% Rec	% Rec Limits
Barium	6010C	5120	5000	102	80-120
Boron	6010C	494	500	99	80-120
Calcium	6010C	12500	12500	100	80-120
Iron	6010C	2510	2500	100	80-120
Magnesium	6010C	12700	12500	101	80-120
Manganese	6010C	1240	1250	99	80-120
Potassium	6010C	12400	12500	100	80-120
Sodium	6010C	12500	12500	100	80-120



# **General Chemistry**

ALS Environmental—Kelso Laboratory 1317 South 13th Avenue, Kelso, WA 98626 Phone (360) 577-7222 Fax (360) 425-9096 www.alsglobal.com

RIGHT SOLUTIONS | RIGHT PARTNER

Page 32 of 52

Analytical Report

Client:	S.S. Papadopulos & Associates, Inc.	Service Request: K1907311
Project:	Isotope Sampling	Date Collected: NA
Sample Matrix:	Water	Date Received: NA
Sample Name: Lab Code:	Method Blank K1907311-MB1	Basis: NA

Analyte Name	<b>Analysis Method</b>	Result	Units	MRL	Dil.	Date Analyzed	Q
Alkalinity as CaCO3, Total	SM 2320 B	ND U	mg/L	15	1	08/15/19 17:47	
Bromide	300.0	ND U	mg/L	0.050	1	08/09/19 11:53	
Chloride	300.0	ND U	mg/L	0.10	1	08/09/19 11:53	
Nitrate as Nitrogen	300.0	ND U	mg/L	0.050	1	08/09/19 11:53	
Nitrite as Nitrogen	300.0	ND U	mg/L	0.050	1	08/09/19 11:53	
Sulfate	300.0	ND U	mg/L	0.20	1	08/09/19 11:53	
Total Sulfide	SM 4500-S2- D	ND U	mg/L	0.050	1	08/10/19 17:25	

Analytical Report

Client:	S.S. Papadopulos & Associates, Inc.	Service Request: K1907311
Project:	Isotope Sampling	Date Collected: NA
Sample Matrix:	Water	Date Received: NA
Sample Name:	Method Blank	Basis: NA
Lab Code:	K1907311-MB1	

Analyte Name	Analysis Method	Result	Units	MRL	Dil.	Date Analyzed	Q
Carbon, Dissolved Organic (DOC)	SM 5310 C	ND U	mg/L	0.50	1	08/28/19 18:57	
Solids, Total Dissolved	SM 2540 C	ND U	mg/L	5.0	1	08/12/19 12:15	

Analytical Report

Client:	S.S. Papadopulos & Associates, Inc.	Service Request:	K1907311
Project:	Isotope Sampling	Date Collected:	NA
Sample Matrix:	Water	Date Received:	NA
Sample Name: Lab Code:	Method Blank K1907311-MB2	Basis:	NA

	Analysis						
Analyte Name	Method	Result	Units	MRL	Dil.	Date Analyzed	Q
Alkalinity as CaCO3, Total	SM 2320 B	ND U	mg/L	15	1	08/16/19 16:03	
Bromide	300.0	ND U	mg/L	0.050	1	08/09/19 19:06	
Chloride	300.0	ND U	mg/L	0.10	1	08/09/19 19:06	
Nitrate as Nitrogen	300.0	ND U	mg/L	0.050	1	08/09/19 19:06	
Nitrite as Nitrogen	300.0	ND U	mg/L	0.050	1	08/09/19 19:06	
Sulfate	300.0	ND U	mg/L	0.20	1	08/09/19 19:06	

Analytical Report

Client:	S.S. Papadopulos & Associates, Inc.	Service Request:	K1907311
Project:	Isotope Sampling	Date Collected:	NA
Sample Matrix:	Water	Date Received:	NA
Sample Name: Lab Code:	Method Blank K1907311-MB2	Basis:	NA

	Analysis						
Analyte Name	Method	Result	Units	MRL	Dil.	Date Analyzed	Q
Solids, Total Dissolved	SM 2540 C	ND U	mg/L	5.0	1	08/12/19 12:15	

Analytical Report

Client:	S.S. Papadopulos & Associates, Inc.	Service Request:	K1907311
Project:	Isotope Sampling	Date Collected:	NA
Sample Matrix:	Water	Date Received:	NA
Sample Name: Lab Code:	Method Blank K1907311-MB3	Basis:	NA

	Analysis						
Analyte Name	Method	Result	Units	MRL	Dil.	Date Analyzed	Q
Sulfate	300.0	ND U	mg/L	0.20	1	08/12/19 10:58	

Analytical Report

Client:	S.S. Papadopulos & Associates, Inc.	Service Request: K1907311
Project:	Isotope Sampling	Date Collected: NA
Sample Matrix:	Water	Date Received: NA
Sample Name: Lab Code:	Method Blank K1907311-MB4	Basis: NA

	Analysis						
Analyte Name	Method	Result	Units	MRL	Dil.	Date Analyzed	Q
Sulfate	300.0	ND U	mg/L	0.20	1	08/12/19 20:24	

#### QA/QC Report

Client: Project Sample Matrix:	S.S. Papadopulos Isotope Sampling Water		Inc.			Service Request: Date Collected: Date Received: Date Analyzed:	08/08/19 08/09/19	)
			-	ample Summa nistry Parame	•	Dute Many Lear	00,20,19	
Sample Name:	02N23W15J03S					Units:	mg/L	
Lab Code:	K1907311-001	Analysis		Sample	Duplicate Sample K1907311- 001DUP	Basis:		
Analyte Name		Method	MRL	Result	Result	8	RPD	<b>RPD</b> Limit
Carbon, Dissolved Organi	ic (DOC)	SM 5310 C	0.50	5.31	5.02	5.17	6	10

Results flagged with an asterisk (*) indicate values outside control criteria.

Results flagged with a pound (#) indicate the control criteria is not applicable.

#### QA/QC Report

Client:	S.S. Papadopulos		Inc.			Service Request:		
Project	Isotope Sampling	5				Date Collected:	08/08/19	
Sample Matrix:	Water					Date Received:	08/09/19	
						Date Analyzed:	08/28/19	
			Replicate S	ample Summa	nry			
		0	General Che	mistry Paramo	eters			
Sample Name:	02N22W07M03	S				Units:	mg/L	
Lab Code:	K1907311-002					Basis:	NA	
					Duplicate Sample K1907311-			
		Analysis		Sample	002DUP			
Analyte Name		Method	MRL	Result	Result	Average	RPD	<b>RPD Limit</b>
Carbon, Dissolved Organ	ic (DOC)	SM 5310 C	0.50	4.91	4.96	4.94	<1	10

Results flagged with an asterisk (*) indicate values outside control criteria.

Results flagged with a pound (#) indicate the control criteria is not applicable.

#### QA/QC Report

Client:	S.S. Papadopulos	& Associates,	Inc.			Service Request:	K190731	1
Project	Isotope Sampling	5				Date Collected:	08/08/19	
Sample Matrix:	Water					Date Received:	08/09/19	
						Date Analyzed:	08/28/19	
			Replicate S	Sample Summa	ary			
		6	General Che	mistry Paramo	eters			
Sample Name:	02N22W09L03S	5				Units:	mg/L	
Lab Code:	K1907311-003					Basis:	NA	
					Duplicate Sample K1907311-			
Analyte Name		Analysis Method	MRL	Sample Result	003DUP Result	Average	RPD	RPD Limit
Carbon, Dissolved Organ	ic (DOC)	SM 5310 C	0.50	0.85	0.75	0.798	13 *	10

Results flagged with an asterisk (*) indicate values outside control criteria.

Results flagged with a pound (#) indicate the control criteria is not applicable.

QA/QC	Report
-------	--------

Client:	S.S. Papadopulos & Associa	tes, Inc.			Service Reque	est: K1907	311
Project	Isotope Sampling				Date Collect	ed: NA	
Sample Matrix:	Water				Date Receiv	ed: NA	
					Date Analyz	ed: 08/15/	19
		Replic	ate Sample Sun	nmary			
		General	Chemistry Par	ameters			
Sample Name:	Batch QC				Ur	its: mg/L	
Lab Code:	K1907379-001				Ba	sis: NA	
			Sample	Duplicate Sample K1907379- 001DUP1			
Analyte Name	Analysis Method	MRL	Result	Result	Average	RPD	<b>RPD</b> Limit
Alkalinity as CaCO3, Tot	al SM 2320 B	15	790	>660	NC	NC	20

Results flagged with an asterisk (*) indicate values outside control criteria.

Results flagged with a pound (#) indicate the control criteria is not applicable.

Client:	S.S. Papadopulos & Associa	tes, Inc.			Service Requ	est: K1907	311
Project	Isotope Sampling				Date Collect	ed: NA	
Sample Matrix:	Water				Date Receiv	red: NA	
					Date Analyz	<b>ed:</b> 08/16/	19
		Replic	ate Sample Sun	nmary			
		General	Chemistry Par	ameters			
Sample Name:	Batch QC				U	nits: mg/L	
Lab Code:	K1907379-001				Ba	asis: NA	
	Anglusia Mashad		Sample	Duplicate Sample K1907379- 001DUP2	·		
Analyte Name	Analysis Method	MRL	Result	Result	Average	RPD	RPD Limit
Alkalinity as CaCO3, Tot	al SM 2320 B	150	790	800	794	<1	20

Results flagged with an asterisk (*) indicate values outside control criteria.

Results flagged with a pound (#) indicate the control criteria is not applicable.

Client: Project	S.S. Papadopulos & Associa Isotope Sampling	tes, Inc.			Service Requ Date Collect		311
Sample Matrix:	Water				Date Receiv	red: NA	10
Date Analyzed: 08/16/19 Replicate Sample Summary General Chemistry Parameters							
Sample Name: Lab Code:	Batch QC K1907456-002					nits: mg/L asis: NA	
Analyte Name	Analysis Method	MRL	Sample Result	Duplicate Sample K1907456- 002DUP Result	Average	RPD	RPD Limit
Alkalinity as CaCO3, Tot		15	50	50	50.2	<1	20

Results flagged with an asterisk (*) indicate values outside control criteria.

Results flagged with a pound (#) indicate the control criteria is not applicable.

Client:	S.S. Papadopulos & Associa	tes, Inc.			Service Requ		311
Project	Isotope Sampling				Date Collect		
Sample Matrix:	Water				Date Receiv		
					Date Analyz	<b>ed:</b> 08/15/	19
		Replic	ate Sample Sun	nmary			
		General	Chemistry Par	ameters			
Sample Name:	Batch QC				U	nits: mg/L	
Lab Code:	K1907462-001				Ba	asis: NA	
	Anglusia Mashad		Sample	Duplicate Sample K1907462- 001DUP	·		
Analyte Name	Analysis Method	MRL	Result	Result	Average	RPD	RPD Limit
Alkalinity as CaCO3, Tota	al SM 2320 B	15	127	127	127	<1	20

Results flagged with an asterisk (*) indicate values outside control criteria.

Results flagged with a pound (#) indicate the control criteria is not applicable.

QA/QC Report

Client:	S.S. Papadopulos & Associates, Inc.
Project:	Isotope Sampling
Sample Matrix:	Water

# Service Request: K1907311 Date Analyzed: 08/10/19 - 08/28/19

# Lab Control Sample Summary General Chemistry Parameters

Units:mg/L Basis:NA

# Lab Control Sample K1907311-LCS3

Analyte Name	Analytical Method	Result	Spike Amount	% Rec	% Rec Limits
Alkalinity as CaCO3, Total	SM 2320 B	163	163	100	90-110
Carbon, Dissolved Organic (DOC)	SM 5310 C	25.2	25.0	101	83-117
Solids, Total Dissolved	SM 2540 C	934	922	101	85-115
Total Sulfide	SM 4500-S2- D	0.182	0.186	98	85-106

QA/QC Report

Client:	S.S. Papadopulos & Associates, Inc.
Project:	Isotope Sampling
Sample Matrix:	Water

# **Service Request:** K1907311 **Date Analyzed:** 08/09/19

# Lab Control Sample Summary General Chemistry Parameters

Units:pH Units Basis:NA

Lab Control Sample K1907311-LCS3

Analyte Name	Analytical Method	Result	Spike Amount	% Rec	% Rec Limits
pH	SM 4500-H+ B	9.23	9.34	99	85-115

Client: Project: Sample Matrix:	S.S. Papadopulos & Associates, Ind Isotope Sampling Water	с.	Service Requ Date Analyz Date Extract	ed: 08/	K1907311 08/15/19 NA	
		b Control Sample Summary Ikalinity as CaCO3, Total				
Analysis Method:	SM 2320 B		Units:	mg	/L	
Prep Method:	None		Basis:	NA		
			Analysis Lot	: 647	503	
Sample Name	Lab Code	Result	Spike Amount	% Rec	% Rec Limits	
Lab Control Sample	K1907311-LCS4	165	163	101	90-110	

Client: Project: Sample Matrix:	S.S. Papadopulos & Associates, Ir Isotope Sampling Water	nc.	Service Requ Date Analyze Date Extract	ed: 08/16/19	K1907311 08/16/19 NA	
		b Control Sample Summary Alkalinity as CaCO3, Total				
Analysis Method: Prep Method:	SM 2320 B None		Units: Basis: Analysis Lat	mg/L NA 647635		
Sample Name	Lab Code	Result	Analysis Lot Spike Amount	% Rec	% Rec Limits	
Lab Control Sample	K1907311-LCS5	162	163	99	90-110	

Client: Project: Sample Matrix:	S.S. Papadopulos & Associates, Inc Isotope Sampling Water	2.	Service Requ Date Analyz Date Extract	ed: 03	K1907311 08/16/19 NA	
		Control Sample Summary kalinity as CaCO3, Total				
Analysis Method:	SM 2320 B		Units:	n	ng/L	
Prep Method:	None		Basis:		IA	
			Analysis Lot	: 6	47635	
Sample Name	Lab Code	Result	Spike Amount	% Rec	% Rec Limits	
Lab Control Sample	K1907311-LCS6	163	163	100	90-110	

QA/QC Report

# Client:S.S. Papadopulos & Associates, Inc.Project:Isotope SamplingSample Matrix:Water

# **Service Request:** K1907311 **Date Analyzed:** 08/09/19

# Duplicate Lab Control Sample Summary General Chemistry Parameters

Units:mg/L Basis:NA

			Lab Control Sample K1907311-LCS1			Duplicate Lab Control Sample K1907311-DLCS1				
Analyte Name	Analytical Method	Result	Spike Amount	% Rec	Result	Spike Amount	% Rec	% Rec Limits	RPD	RPD Limit
Bromide	300.0	2.51	2.50	101	2.49	2.50	100	90-110	<1	20
Chloride	300.0	4.70	5.00	94	4.75	5.00	95	90-110	1	20
Nitrate as Nitrogen	300.0	2.41	2.50	96	2.43	2.50	97	90-110	<1	20
Nitrite as Nitrogen	300.0	2.40	2.50	96	2.42	2.50	97	90-110	<1	20
Sulfate	300.0	4.75	5.00	95	4.85	5.00	97	90-110	2	20

Client: Project: Sample Matrix:	S.S. Papadopulos & Associates, Inc. Isotope Sampling Water						Request: Ilyzed: racted:	K190731 08/12/19 NA	1
		Dup			mple Summary				
			General	Inemistry i	Parameters				
Analysis Method:	300.0					Units:		mg/L	
Prep Method:	None					Basis:		NA	
						Analysis	Lot:	646897	
	La	ub Control Sampl	e	Ι	Duplicate Lab Cor	ntrol Samp	ole		
	]	K1907311-LCS2			K1907311-D	DLCS2			
							% Rec		
Analyte Name	Result	Spike Amount	% Rec	Result	Spike Amount	% Rec	Limits	RPD	<b>RPD</b> Limit
Sulfate	4.76	5.00	95	4.82	5.00	96	90-110	1	20

# Appendix C

TestAmerica (Eurofins) Laboratory Analytical Reports

# 🔅 eurofins

# Environment Testing TestAmerica

# **ANALYTICAL REPORT**

Eurofins TestAmerica, Pleasanton 1220 Quarry Lane Pleasanton, CA 94566 Tel: (925)484-1919

### Laboratory Job ID: 720-94266-1

Client Project/Site: Mount Basin- GSA

### For:

United Water Conservation District 106 North 8th Street Santa Paula, California 93060

Attn: Kathleen Kuepper

Alamah Sa

Authorized for release by: 8/15/2019 4:24:51 PM

Afsaneh Salimpour, Senior Project Manager (925)484-1919 afsaneh.salimpour@testamericainc.com

This report has been electronically signed and authorized by the signatory. Electronic signature is intended to be the legally binding equivalent of a traditionally handwritten signature.

Results relate only to the items tested and the sample(s) as received by the laboratory.



# **Table of Contents**

Cover Page	1
Table of Contents	2
Definitions/Glossary	3
Case Narrative	4
Detection Summary	5
Client Sample Results	6
QC Sample Results	7
QC Association Summary	8
Lab Chronicle	9
Certification Summary	10
Method Summary	12
Sample Summary	13
Chain of Custody	14
Receipt Checklists	16

# **Definitions/Glossary**

# Client: United Water Conservation District Project/Site: Mount Basin- GSA

Glossary

ID: 720-94266-1	2
	3
	4
	5
	6
	7
	8
	9
	10
	11
	12
	13

¤       Listed under the "D" column to designate that the result is reported on a dry weight basis         %R       Percent Recovery         CFL       Contains Free Liquid         CNF       Contains No Free Liquid	
CFL Contains Free Liquid	
· ·	
CNF Contains No Free Liquid	
DER Duplicate Error Ratio (normalized absolute difference)	
Dil Fac Dilution Factor	
DL Detection Limit (DoD/DOE)	
DL, RA, RE, IN Indicates a Dilution, Re-analysis, Re-extraction, or additional Initial metals/anion analysis of the sample	
DLC Decision Level Concentration (Radiochemistry)	
EDL Estimated Detection Limit (Dioxin)	
LOD Limit of Detection (DoD/DOE)	
LOQ Limit of Quantitation (DoD/DOE)	
MDA Minimum Detectable Activity (Radiochemistry)	
MDC Minimum Detectable Concentration (Radiochemistry)	
MDL Method Detection Limit	
ML Minimum Level (Dioxin)	
NC Not Calculated	
ND Not Detected at the reporting limit (or MDL or EDL if shown)	
PQL Practical Quantitation Limit	
QC Quality Control	
RER Relative Error Ratio (Radiochemistry)	
RL Reporting Limit or Requested Limit (Radiochemistry)	
RPD Relative Percent Difference, a measure of the relative difference between two points	
TEF Toxicity Equivalent Factor (Dioxin)	
TEQ Toxicity Equivalent Quotient (Dioxin)	

### Job ID: 720-94266-1

### Laboratory: Eurofins TestAmerica, Pleasanton

Narrative

Job Narrative 720-94266-1

### Comments

No additional comments.

#### Receipt

The samples were received on 7/30/2019 9:45 AM; the samples arrived in good condition, properly preserved and, where required, on ice. The temperature of the cooler at receipt was 4.2° C.

### **General Chemistry**

No analytical or quality issues were noted, other than those described in the Definitions/Glossary page.

### **Detection Summary**

Client: United Water Conservation District Project/Site: Mount Basin- GSA

Client Sample ID: 02N22W09L04S

No Detections.

This Detection Summary does not include radiochemical test results.

### **Client Sample Results**

Client: United Water Conservation District Project/Site: Mount Basin- GSA Job ID: 720-94266-1

Client Sample ID:						La	ab Sampl	e ID: 720-94	
)ate Collected: 07/29/ )ate Received: 07/30/								Matrix	: Wate
Method: 300.0 - Anio	· · · · ·	• •							
Analyte	Result	Qualifier	RL	MDL	Unit	D	Prepared	Analyzed	Dil Fac
-									
lodide	ND		1.0		mg/L			08/15/19 01:23	
lodide	ND		1.0		mg/L			08/15/19 01:23	
lodide	ND		1.0		mg/L			08/15/19 01:23	
lodide	ND		1.0		mg/L			08/15/19 01:23	

Job ID: 720-94266-1

### Method: 300.0 - Anions, Ion Chromatography

Lab Sample ID: MB 160-43 Matrix: Water	89568/10							C	Clien	it Sam	ple ID: Metho Prep Type: T		
Analysis Batch: 439568		МВ МВ											
Analyte	Re	sult Quali	ifier	RL	1	MDL Un	it	D	Pre	pared	Analyzed	Dil	Fac
lodide				1.0			-			purou	-1000000000000000000000000000000000000		1
							,						
Lab Sample ID: LCS 160-4 Matrix: Water	39568/11						С	lient	Sam	ple ID	: Lab Control Prep Type: T		-
Analysis Batch: 439568													
			Spike		LCS	LCS					%Rec.		
Analyte			Added			Qualifie	er Unit		D %	%Rec	Limits	_	
lodide			4.00		4.07		mg/L			102	90 - 110		
Lab Sample ID: 720-94266	-1 MS							Cli	ient :	Samp	le ID: 02N22W	09L0	4S
Matrix: Water											Prep Type: T	otal/	NA
Analysis Batch: 439568													
	Sample	Sample	Spike		MS	MS					%Rec.		
Analyte		Qualifier	Added			Qualifie	er Unit		D %	%Rec	Limits	_	_
lodide	ND		4.00		4.14		mg/L			103	90 - 110		- 1
Lab Sample ID: 720-94266	-1 DU							Cli	ient	Samp	le ID: 02N22W		
Matrix: Water											Prep Type: T	otal/	NA
Analysis Batch: 439568	Sample	Sample			יום	DU						-	RPD
Analyte	•	Qualifier				Qualifie	er Unit		D		RP	-	imit
	ND	quaimer			ND	Quaime			<u> </u>				20
louide	ND				ND		mg/L				IN	0	20

### **QC Association Summary**

Client: United Water Conservation District Project/Site: Mount Basin- GSA Job ID: 720-94266-1

### HPLC/IC

### Analysis Batch: 439568

Lab Sample ID	Client Sample ID	Prep Type	Matrix	Method	Prep Batch
720-94266-1	02N22W09L04S	Total/NA	Water	300.0	
MB 160-439568/10	Method Blank	Total/NA	Water	300.0	
LCS 160-439568/11	Lab Control Sample	Total/NA	Water	300.0	
720-94266-1 MS	02N22W09L04S	Total/NA	Water	300.0	
720-94266-1 DU	02N22W09L04S	Total/NA	Water	300.0	

5

Matrix: Water

Lab Sample ID: 720-94266-1

### Client Sample ID: 02N22W09L04S Date Collected: 07/29/19 11:05 Date Received: 07/30/19 09:45

	Batch	Batch		Dilution	Batch	Prepared		
Prep Type	Туре	Method	Run	Factor	Number	or Analyzed	Analyst	Lab
Total/NA	Analysis	300.0		1	439568	08/15/19 01:23	JCB	TAL SL

### Laboratory References:

TAL SL = Eurofins TestAmerica, St. Louis, 13715 Rider Trail North, Earth City, MO 63045, TEL (314)298-8566

# **Accreditation/Certification Summary**

Client: United Water Conservation District Project/Site: Mount Basin- GSA

### Laboratory: Eurofins TestAmerica, Pleasanton

All accreditations/certifications held by this laboratory are listed. Not all accreditations/certifications are applicable to this report.

Authority California	Program State	EPA Region	Identification Number	Expiration Date
California	State Program	9	2496	01-31-20
USDA	Federal		P330-17-00380	12-11-20

### Laboratory: Eurofins TestAmerica, St. Louis

All accreditations/certifications held by this laboratory are listed. Not all accreditations/certifications are applicable to this report.

Authority	Program	EPA Region	Identification Number	Expiration Date
ANAB	Dept. of Defense ELAP		L2305	04-06-22
ANAB	DoD		L2305	04-06-22
ANAB	DOE		L2305.01	04-06-22
Arizona	State		AZ0813	12-08-19
Arizona	State Program	9	AZ0813	12-08-19
California	State		2886	06-30-20
California	State Program	9	2886	06-30-20
Connecticut	State Program	1	PH-0241	03-31-21
Florida	NELAP	4	E87689	06-30-20
Florida	NELAP		E87689	06-30-20
Hawaii	State Program	9	NA	06-30-20
llinois	NELAP	5	200023	11-30-19
llinois	NELAP		004553	11-30-19
lowa	State Program	7	373	12-01-20
Kansas	NELAP	7	E-10236	10-31-19
Kentucky (DW)	State		KY90125	12-31-19
Kentucky (DW)	State Program	4	KY90125	12-31-19
Louisiana	NELAP	6	04080	06-30-20
_ouisiana (DW)	NELAP	6	LA011	12-31-19
Louisiana (DW)	State		LA011	12-31-19
Maryland	State		310	09-30-20
Maryland	State Program	3	310	09-30-20
Vichigan	State Program	5	9005	06-30-20
Missouri	State		780	06-30-22
Vissouri	State Program	7	780	06-30-20
New Jersey	NELAP	2	MO002	06-30-20
New Jersey	NELAP		MO002	06-30-20
New York	NELAP	2	11616	03-31-20
New York	NELAP		11616	04-01-20
North Dakota	State Program	8	R207	06-30-20
NRC	NRC		24-24817-01	12-31-22
Oklahoma	State		9997	08-31-19
Oklahoma	State Program	6	9997	08-31-19 *
Pennsylvania	NELAP	3	68-00540	02-28-20
Pennsylvania	NELAP		68-00540	02-28-20
South Carolina	State Program	4	85002001	06-30-20
Texas	NELAP	6	T104704193-19-14	07-31-20
Texas	NELAP		T104704193-19-13	07-31-20
US Fish & Wildlife	Federal		058448	07-31-20
USDA	Federal		P330-17-0028	02-02-20
Utah	NELAP	8	MO000542019-11	07-31-20
Virginia	NELAP	3	460230	06-14-20

* Accreditation/Certification renewal pending - accreditation/certification considered valid.

Job ID: 720-94266-1

Eurofins TestAmerica, Pleasanton

### **Accreditation/Certification Summary**

Client: United Water Conservation District Project/Site: Mount Basin- GSA Job ID: 720-94266-1

10

### Laboratory: Eurofins TestAmerica, St. Louis (Continued)

All accreditations/certifications held by this laboratory are listed. Not all accreditations/certifications are applicable to this report.

Authority Virginia	Program NELAP	EPA Region	Identification Number	Expiration Date
Washington	State Program	10	C592	08-30-19
West Virginia DE	State Program	3	381	08-31-19 *

### **Method Summary**

# Client: United Water Conservation District Project/Site: Mount Basin- GSA

Method	Method Description	Protocol	Laboratory
300.0	Anions, Ion Chromatography	MCAWW	TAL SL

#### **Protocol References:**

MCAWW = "Methods For Chemical Analysis Of Water And Wastes", EPA-600/4-79-020, March 1983 And Subsequent Revisions.

#### Laboratory References:

TAL SL = Eurofins TestAmerica, St. Louis, 13715 Rider Trail North, Earth City, MO 63045, TEL (314)298-8566

8/15/2019

### Sample Summary

Client: United Water Conservation District Project/Site: Mount Basin- GSA

Lab Sample ID	Client Sample ID	Matrix	Collected	Received	Asset ID
720-94266-1	02N22W09L04S	Water	07/29/19 11:05	07/30/19 09:45	

8/15/2019

# eurorins 😯

# **Environment Testing** 720-94266

Pleasanton Chain of Custody 1220 Quarry Lane ● Pleasanton CA 94566-4756 Phone: (925) 484-1919 ● Fax: (925) 600-3002

Reference #: _______

Date 7/29/19 Page _____ of _____

Report To						-			An	alysis F	eques	st							· · · · · ·	
Attn: Brad Bessinger				75	<b>.</b>		E	·					,	[						
Company: SS Papadopulas &	ASS. INC	So So	□ EPA 8260B HVOCs by □ EPA 8260B	EPA 82608: [] Gas [] BTEX [] 5 Oxygenates [] DCA, EDB[] Ethanol	e el	ş	3270C SIM						66		6			COD □ EPA 410.4 □ SM5220D □ Turbidity		
Address: 416 NE Dallas St. Email: bbescinger Cospa.com	svite 201 (	amas 8	260B		Sica	S S	S S S S S S S S S S S S S S S S S S S	5 2 2 2 2 2 2 2 2 2 2 2 2 2 2 2 2 2 2 2		0.7 RA	<b>x</b>	TCLP	EPA 7196 or EPA 7199	ŀ	<u></u>		314.0	SM5		
Email: bbescinger Cospa	A98607	String H	A 8,		П	nics	8270C	3   0 0 0 0 0 0 0 0 0 0 0 0 0 0 0 0 0 0	471)		500	H G	or EFA	8	P ¶ R P P	000	PA	4	300	
Bill to: MOUNA BASIN Sample	By: AP	TD S	8 0	S C	015B Actor	မီပြ	ןםנ או⊲		S 1011	┋ᄃ	8		ĎD	0040 SM4500	ss 🗆		Â	\ 410		
			⁸²⁶⁰	08 Jenate	A A A	atile 8270	Great	5.   ⊔∟ 7.   ⊔∟	Metal 1072	83		W.E.T (STLC) W.E.T (DI)			10	<u>ចត</u>	orate	ÊV Î	se	
Attn: Kathleen Knepper Phone:			☐ EPA 8260B HVOCs by □ EPA 8260B	A 826 5 Oxyr	TEPH EPA 8015B 🔲 Silica Gel Diesel 🗆 Motor Oil 🗇 Other	Common Commence CC/MS	Oil and Grease	PCRe	CAM17 Metals (EPA 6010/7470/7471)	Metals: 0 6010B 0200.7 0 Lead 0 LUFT 0RCRA [ Other:010	Metals:	× ×	Ċ.		D Spec.	Anions :	Derchlorate by EPA 314.0	D piq U	rodide,	
Sample ID Date		Intencity >		<u><u><u></u></u></u>	۳a	å 🗆	ā		2 S 🖱	₹ <u></u> _§	<u>G</u>		Hex.	E		Anic		85	н	-
02N22W09L0457/29/9												Ì							1	
02N22W09L0357/29/19	11:42			· · · · ·										1					1	
													-	1						
														1						
Page						, i								1		1		[		
14															(					
of 17											 -									
		A		720-	94266 Ch	ain of C	ustody					UNI	TED V	VATI	ER CO	ONSEI	RVATI	ION D	ISTRI	ICT
				-I			ŀ	I	-					<b>K</b> A	тиге		UEPP			
	mple Recei	pt		elinquish			0		2) Relir	quished b	y:			NΑ	Staff	Hydroge	ologist	ER		
Project Name/ #: # of	Containers:			ature	<u> </u>	(	3.5												57675555555555555555555555555555555555	S. S
Неа	d Space:			alure y v	210	7	Inne		Signatu	ire		Office (80	05) 525-4	431 - [	Direct Li	- Santa i ne (805)	Paula, CA 317-8993	93060 3 - Fax (	805) 52	5-2661
PO#: Tem	D: //·	<u>_</u>	Print	the		+	7 <u>2</u> 9/1 Date	1	Printed	Name		athieenk	@unitedv Date	water.or	9	nted Na		www.	unitedwa	ater.org
Credit Card	р: Ц.	u	JU	nited	( IN)a	ter	-						5410				1118		I	Date
Y/N: If yes, please call v	vith payment infor	mation ASAP	Com	ipany					Compa	ny			· <u> </u>		Co	mpany				
T 10 5 4 3 2		her:	1) R	eceived b	Y: FF	ne y	~	+	2) Rece	eived by:	1	A A		C I Carlo and	3) F	Receive	d by:			ing a state of the second
T Day Day Day Day Day	Day					DEr	13.	57		TUN Ire	Und	lli	9	ΨS	- 1					
· · · · · · · · · · · · · · · · · · ·									Signatu	ire	1	Т	ime	/	Sig	nature			T	ime
Report: C Routine C Level 3 C Lev Special Instructions / Comments: C	/el 4 🛛 EDD Global ID		$\frac{\gamma}{R^{2}}$	AV ted Name	Κ.		7/29/	12		Mame	Mer	Λ	7-3	0-10	7 _				4	
					- X .	1	Date		Printed	Name	21/		Date	,	Pri	nted Na	me			Date
See Terms and Conditions on reverse			Com	FEDE	6	lent	vva	+CA	Comp	21/11	Ц.)									
<ul> <li>See Terms and Conditions on reverse</li> <li>15/20</li> </ul>									ooniha	· · <del>J</del>						mpany				
201			_												ł					

13

# 1 1 1 1 1 1 1 1 1 1 1 1 1 1 1 1 1 1 1 1 1 1 1 1 1 1 1 1 1 1 1 1 1 1 1 1 1 1 1 1 1 1 1 1 1 1 1 1 1 1 1 1 1 1 1 1 1 1 1 1 1 1 1 1 1 1 1 1 1 1 1 1 1 1 1 1 1 1 1 1 1 1 1 1 1 1 1 1 1 1 1 1 1 1 1 1 1 1 1 1 1 1 1 1 1 1 1

### Eurofins TestAmerica, Pleasanton 1220 Quarry Lane

### Chain of Custody Record



eurofins

Environment Testing TestAmerica

Pleasanton, CA 94566 Phone: 925-484-1919 Fax: 925-600-3002

Client Information (Sub Contract Lab)	Sampler:			Lat	Lab PM; Carrier Tracking No(s): COC No: Salimpour, Afsaneh F 720-42958						COC No: 720-42958.1								
Client Contact: Shipping/Receiving	Phone:			E-M	Mail:								te of Orig	in:		-	Page:		
Company:				an				ur@tes Required			.com	Ca	lifornia				Page 1 of 1 Job #;		
TestAmerica Laboratories, Inc. Address:	Dure Data Damina									and to							720-94266-1	_	
13715 Rider Trail North, ,	Due Date Request 8/7/2019	.ed:							A	nalvs	sis Re	aue	sted	1			Preservation Co		
City: Earth City	TAT Requested (d	lays):						T	T			1	TT				A - HCL B - NaOH	M - Hexane N - None	
State, Zip:						12											C - Zn Acetate D - Nitric Acid	O - AsNaO2 P - Na2O4S	
MO, 63045 Phone:																	E - NaHSO4 F - MeOH	Q - Na2SO3 R - Na2S2O3	8
314-298-8566(Tel) 314-298-8757(Fax)	PO #:				0												G - Amchlor	S - H2SO4	
Email:	WO #:				or No	(oN											H - Ascorbic Acid I - Ice	U - Acetone	cahydrate
Project Name: Mount Basin- GSA	Project #:				Les	or N										containers	J - DI Water K - EDTA L - EDA	V - MCAA W - pH 4-5 Z - other (spe	
Site:	72014607 \$\$\$0W#:				ple	ISD (Yes	odide									onta	Other:	Z - Office (She	chy)
					San	USD	8D/ 1									of	-		
Sample Identification - Client ID (Lab ID)	Sample Date	Sample Time	Sample Type (C=comp, G=grab)	Matrix (W=water, S=so O=waste/oil, BT=Tissue, A=A	ield Filtered	erform MS/M	300_ORGFM_28D/ lodide									Total Number			
			Preserv	ation Code:	"X	X	ē							-		F	Special I	nstructions/N	lote:
02N22W09L045 (720-94266-1)	7/29/19	11:05		Water	H	4	x				-	-				0			
02N22W09L035 (720-94266-2)	7/29/19	Pacific 11:42		Water	+	H	×	-			-	-	+		-	1			
		Pacific	-	1 thene	+	$\vdash$					-	-	+++			-			-
					+	$\vdash$	-	-		-	-	-							
					++	$\vdash$		-				-							
					+	$\vdash$	-		-	-	-	-	+						
			-		+	$\vdash$			-			-	++						
								1.12											
Note: Since laboratory accreditations are subject to change. TestAmeric: currently maintain accreditation in the State of Origin listed above for ane Laboratories, Inc. attention immediately. If all requested accreditations a	a Laboratories, Inc. places th alysis/tests/matrix being anal- are current to date, return the	e ownership c yzed, the sam signed Chair	of method, ana ples must be s n of Custody at	ilyte & accredi shipped back Itesting to said	itation of to the T d compl	compl TestA licanc	iliance merica ce to Tr	upon ou a laborate estAmeri	it subco ory or of ica Labo	ntract la ther ins oratorie	aborato struction es. Inc.	ries. Th s will be	iis sampl a provide	e shipmer d. Any ch	nt is forwa	arded u accred	under chain-of-custo ditation status shoul	dy. If the laborat	tory does not lestAmerica
Possible Hazard Identification						San	nple l	Dispos	sal ( A	fee m	nay be	asse	ssed if	sample	es are r	retain	ned longer than	1 month)	
Unconfirmed	<b>D</b> ( )   <b>D</b>				-	-	Re	eturn To	Clien	t		Dispo	osal By				ive For	Months	
Deliverable Requested: I, II, III, IV, Other (specify)	Primary Delivera	able Rank:	2			Spe	icial Ir	nstructi	ions/Q	C Red	quirem	ents:							
Empty Kit Reinquished by:		Date:			Tin	me:							Method	d of Shipm	ent:	_			
Relinquished by	Date Time 31	19 1	413	Company ETAT	APUS Regiver by Date/Time: 8-1-19						2	Saula -	Company						
Relinquished by:	Date/Vime:		110	Company						7	09:15	Company	2						
Relinquished by:	Date/Time:			Company	-	+	Receiv	ved by:				-		Date/	Time:	_		Company	
Custody Seals Intact: Custody Seal No.:					_	$\rightarrow$	Cooler	r Temper	raturels	1ºC an	d Other	Pamar	ke			_	_		
Δ Yes Δ No							000101	remper	atoreta	, c an	u ourer	Nemai	NO.						

8/15/2019

### Login Sample Receipt Checklist

Client: United Water Conservation District

### Login Number: 94266 List Number: 1 Creator: Bullock, Tracy

	_	-
	Answer	Comment
Radioactivity wasn't checked or is = background as measured by a survey meter.</td <td>N/A</td> <td></td>	N/A	
The cooler's custody seal, if present, is intact.	N/A	
Sample custody seals, if present, are intact.	N/A	
The cooler or samples do not appear to have been compromised or tampered with.	True	
Samples were received on ice.	True	
Cooler Temperature is acceptable.	True	
Cooler Temperature is recorded.	True	
COC is present.	True	
COC is filled out in ink and legible.	True	
COC is filled out with all pertinent information.	True	
Is the Field Sampler's name present on COC?	True	
There are no discrepancies between the containers received and the COC.	True	
Samples are received within Holding Time (excluding tests with immediate HTs)	True	
Sample containers have legible labels.	True	
Containers are not broken or leaking.	True	
Sample collection date/times are provided.	True	
Appropriate sample containers are used.	True	
Sample bottles are completely filled.	True	
Sample Preservation Verified.	N/A	
There is sufficient vol. for all requested analyses, incl. any requested MS/MSDs	True	
Containers requiring zero headspace have no headspace or bubble is <6mm (1/4").	True	
Multiphasic samples are not present.	True	
Samples do not require splitting or compositing.	True	
Residual Chlorine Checked.	N/A	

Job Number: 720-94266-1

List Source: Eurofins TestAmerica, Pleasanton

# Login Sample Receipt Checklist

Client: United Water Conservation District

Job Number: 720-94266-1

# Login Number: 94266List Source: Eurofins TestAmerica, St. LouisList Number: 2List Creation: 08/01/19 04:08 PMCreator: Hellm, MichaelCreation: 08/01/19 04:08 PM

Question	Answer	Comment	
Radioactivity wasn't checked or is = background as measured by a survey meter.</td <td>True</td> <td></td> <td></td>	True		
The cooler's custody seal, if present, is intact.	True		
Sample custody seals, if present, are intact.	N/A		8
The cooler or samples do not appear to have been compromised or tampered with.	True		ç
Samples were received on ice.	True		
Cooler Temperature is acceptable.	True		
Cooler Temperature is recorded.	True	0.1	
COC is present.	True		
COC is filled out in ink and legible.	True		
COC is filled out with all pertinent information.	True		
Is the Field Sampler's name present on COC?	N/A		
There are no discrepancies between the containers received and the COC.	True		
Samples are received within Holding Time (excluding tests with immediate HTs)	True		1
Sample containers have legible labels.	True		
Containers are not broken or leaking.	True		
Sample collection date/times are provided.	True		
Appropriate sample containers are used.	True		
Sample bottles are completely filled.	True		
Sample Preservation Verified.	True		
There is sufficient vol. for all requested analyses, incl. any requested MS/MSDs	True		
Containers requiring zero headspace have no headspace or bubble is <6mm (1/4").	N/A		
Multiphasic samples are not present.	N/A		
Samples do not require splitting or compositing.	True		
Residual Chlorine Checked.	N/A		

4

# 🔅 eurofins

# Environment Testing TestAmerica

# **ANALYTICAL REPORT**

Eurofins TestAmerica, Pleasanton 1220 Quarry Lane Pleasanton, CA 94566 Tel: (925)484-1919

### Laboratory Job ID: 720-94276-1

Client Project/Site: Mount Basin- GSA

### For:

United Water Conservation District 106 North 8th Street Santa Paula, California 93060

Attn: Kathleen Kuepper

Alamah Sa

Authorized for release by: 8/15/2019 4:28:45 PM

Afsaneh Salimpour, Senior Project Manager (925)484-1919 afsaneh.salimpour@testamericainc.com

Have a Question?

Expert

Visit us at: www.testamericainc.com

LINKS

Review your project results through

This report has been electronically signed and authorized by the signatory. Electronic signature is intended to be the legally binding equivalent of a traditionally handwritten signature.

Results relate only to the items tested and the sample(s) as received by the laboratory.

# **Table of Contents**

Cover Page	1
Table of Contents	2
Definitions/Glossary	3
Case Narrative	4
Detection Summary	5
Client Sample Results	6
QC Sample Results	8
QC Association Summary	9
Lab Chronicle	10
Certification Summary	11
Method Summary	13
Sample Summary	14
Chain of Custody	15
Receipt Checklists	17

### **Definitions/Glossary**

# Client: United Water Conservation District Project/Site: Mount Basin- GSA

Percent Recovery

**Dilution Factor** 

**Contains Free Liquid** 

Contains No Free Liquid

Detection Limit (DoD/DOE)

Estimated Detection Limit (Dioxin)

Limit of Detection (DoD/DOE)

Method Detection Limit

Minimum Level (Dioxin)

Practical Quantitation Limit

Relative Error Ratio (Radiochemistry)

Not Calculated

**Quality Control** 

Limit of Quantitation (DoD/DOE)

Duplicate Error Ratio (normalized absolute difference)

Decision Level Concentration (Radiochemistry)

Minimum Detectable Activity (Radiochemistry)

Minimum Detectable Concentration (Radiochemistry)

Not Detected at the reporting limit (or MDL or EDL if shown)

Glossary Abbreviation

¤

%R

CFL

CNF

DER

DL

DLC

EDL

LOD

LOQ

MDA MDC

MDL

ML NC

ND

PQL

QC

RER

Dil Fac

DL, RA, RE, IN

Job ID: 720-94276-1	2
	3
	4
	5
	6
	7
	8
	9
	10
	11
	12
	13
	4.4

 RL
 Reporting Limit or Requested Limit (Radiochemistry)

 RPD
 Relative Percent Difference, a measure of the relative difference between two points

These commonly used abbreviations may or may not be present in this report.

Listed under the "D" column to designate that the result is reported on a dry weight basis

Indicates a Dilution, Re-analysis, Re-extraction, or additional Initial metals/anion analysis of the sample

- TEF Toxicity Equivalent Factor (Dioxin)
- TEQ Toxicity Equivalent Quotient (Dioxin)

### Job ID: 720-94276-1

### Laboratory: Eurofins TestAmerica, Pleasanton

Narrative

Job Narrative 720-94276-1

### Comments

No additional comments.

#### Receipt

The samples were received on 7/31/2019 9:30 AM; the samples arrived in good condition, properly preserved and, where required, on ice. The temperature of the cooler at receipt was 5.0° C.

### **General Chemistry**

No analytical or quality issues were noted, other than those described in the Definitions/Glossary page.

Client: United Water Conservation District
Project/Site: Mount Basin- GSA

Job ID: 720-94276-1

5

Lab Sample ID: 720-94276-1

Lab Sample ID: 720-94276-2

Client Sample ID: 02N23W15J01S

No Detections.

# Client Sample ID: 02N23W15J02S

No Detections.

This Detection Summary does not include radiochemical test results.

### **Client Sample Results**

Job ID: 720-94276-1

Client: United Water Conser Project/Site: Mount Basin- G			Job ID: 720-94276-1							
Client Sample ID: 02N Date Collected: 07/30/19 10 Date Received: 07/31/19 09	0:22				L	ab Sampl	le ID: 720-94 Matrix	4276-1 « Water		
Method: 300.0 - Anions, I Analyte	on Chromatography Result Qualifier	RL	MDL	Unit	D	Prepared	Analyzed	Dil Fac	5	
lodide	ND	1.0		mg/L		<u> </u>	08/15/19 03:07	1	6	
									7	
									8	
									9	
									12	
									13	

Eurofins TestAmerica, Pleasanton

### **Client Sample Results**

Client: United Water Conse Project/Site: Mount Basin-			Job ID: 720-94276-1							
Client Sample ID: 02 Date Collected: 07/30/19 Date Received: 07/31/19	10:55				La	ab Sampl	le ID: 720-94 Matrix	4276-2 k: Water		
Method: 300.0 - Anions Analyte	, Ion Chromatography Result Qualifier	RL	MDL	Unit	D	Prepared	Analyzed	Dil Fac	5	
Iodide	ND	1.0		mg/L		<u> </u>	- 08/15/19 04:17		6	
									7	
									8	
									9	
									12	
									13	

Job ID: 720-94276-1

### Method: 300.0 - Anions, Ion Chromatography

Lab Sample ID: MB 160-439568/10 Matrix: Water Analysis Batch: 439568	)								Clie	ent Sam	ple ID: Method Prep Type: T	
	МВ	MB										
Analyte	Result	Qualifier		RL	ľ	MDL	Unit		D P	repared	Analyzed	Dil Fac
lodide	ND			1.0			mg/L				08/14/19 21:54	1
Lab Sample ID: LCS 160-439568/1 Matrix: Water Analysis Batch: 439568	1							Clie	ent Sai	mple ID	: Lab Control S Prep Type: T	
Analysis Baten: 400000			Spike		LCS	LCS					%Rec.	
Analyte			Added	I	Result	Qua	lifier	Unit	D	%Rec	Limits	
lodide			4.00		4.07			mg/L		102	90 - 110	

### **QC** Association Summary

Client: United Water Conservation District Project/Site: Mount Basin- GSA Job ID: 720-94276-1

### HPLC/IC

### Analysis Batch: 439568

Lab Sample ID	Client Sample ID	Prep Type	Matrix	Method	Prep Batch
720-94276-1	02N23W15J01S	Total/NA	Water	300.0	
720-94276-2	02N23W15J02S	Total/NA	Water	300.0	
MB 160-439568/10	Method Blank	Total/NA	Water	300.0	
LCS 160-439568/11	Lab Control Sample	Total/NA	Water	300.0	

### Client Sample ID: 02N23W15J01S Date Collected: 07/30/19 10:22 Data Pacaivad: 07/31/19 09:30

	Batch	Batch		Dilution	Batch	Prepared			
Prep Type	Туре	Method	Run	Factor	Number	or Analyzed	Analyst	Lab	
Total/NA	Analysis	300.0		1	439568	08/15/19 03:07	JCB	TAL SL	
Client Sam	ple ID: 02N	23W15J02S					Lab S	Sample ID:	720-94276
ate Collecte	d: 07/30/19 1	0:55							Matrix: Wat
Date Receive	d: 07/31/19 0	9:30							
-	Batch	Batch		Dilution	Batch	Prepared			
Prep Type	Batch Type	Batch Method	Run	Dilution Factor	Batch Number	Prepared or Analyzed	Analyst	Lab	

Laboratory References:

TAL SL = Eurofins TestAmerica, St. Louis, 13715 Rider Trail North, Earth City, MO 63045, TEL (314)298-8566

# **Accreditation/Certification Summary**

Client: United Water Conservation District Project/Site: Mount Basin- GSA

### Laboratory: Eurofins TestAmerica, Pleasanton

All accreditations/certifications held by this laboratory are listed. Not all accreditations/certifications are applicable to this report.

Authority California	Program State	EPA Region	Identification Number	Expiration Date
California	State Program	9	2496	01-31-20
USDA	Federal		P330-17-00380	12-11-20

### Laboratory: Eurofins TestAmerica, St. Louis

All accreditations/certifications held by this laboratory are listed. Not all accreditations/certifications are applicable to this report.

Authority	Program	EPA Region	Identification Number	Expiration Date
ANAB	Dept. of Defense ELAP		L2305	04-06-22
ANAB	DoD		L2305	04-06-22
ANAB	DOE		L2305.01	04-06-22
Arizona	State		AZ0813	12-08-19
Arizona	State Program	9	AZ0813	12-08-19
California	State		2886	06-30-20
California	State Program	9	2886	06-30-20
Connecticut	State Program	1	PH-0241	03-31-21
Florida	NELAP	4	E87689	06-30-20
lorida	NELAP		E87689	06-30-20
lawaii	State Program	9	NA	06-30-20
llinois	NELAP	5	200023	11-30-19
llinois	NELAP		004553	11-30-19
owa	State Program	7	373	12-01-20
Kansas	NELAP	7	E-10236	10-31-19
Kentucky (DW)	State		KY90125	12-31-19
Kentucky (DW)	State Program	4	KY90125	12-31-19
_ouisiana	NELAP	6	04080	06-30-20
₋ouisiana (DW)	NELAP	6	LA011	12-31-19
ouisiana (DW)	State		LA011	12-31-19
Maryland	State		310	09-30-20
laryland	State Program	3	310	09-30-20
lichigan	State Program	5	9005	06-30-20
lissouri	State		780	06-30-22
lissouri	State Program	7	780	06-30-20
lew Jersey	NELAP	2	MO002	06-30-20
lew Jersey	NELAP		MO002	06-30-20
lew York	NELAP	2	11616	03-31-20
lew York	NELAP		11616	04-01-20
lorth Dakota	State Program	8	R207	06-30-20
IRC	NRC		24-24817-01	12-31-22
Oklahoma	State		9997	08-31-19
Oklahoma	State Program	6	9997	08-31-19 *
Pennsylvania	NELAP	3	68-00540	02-28-20
Pennsylvania	NELAP	-	68-00540	02-28-20
South Carolina	State Program	4	85002001	06-30-20
Texas	NELAP	6	T104704193-19-14	07-31-20
Texas	NELAP	-	T104704193-19-13	07-31-20
JS Fish & Wildlife	Federal		058448	07-31-20
USDA	Federal		P330-17-0028	02-02-20
Jtah	NELAP	8	MO000542019-11	07-31-20
Virginia	NELAP	3	460230	06-14-20

* Accreditation/Certification renewal pending - accreditation/certification considered valid.

Eurofins TestAmerica, Pleasanton

Job ID: 720-94276-1

### **Accreditation/Certification Summary**

Client: United Water Conservation District Project/Site: Mount Basin- GSA Job ID: 720-94276-1

10

### Laboratory: Eurofins TestAmerica, St. Louis (Continued)

All accreditations/certifications held by this laboratory are listed. Not all accreditations/certifications are applicable to this report.

Authority Virginia	Program NELAP	EPA Region	Identification Number	Expiration Date
Washington	State Program	10	C592	08-30-19
West Virginia DEP	State Program	3	381	08-31-19 *

### **Method Summary**

# Client: United Water Conservation District Project/Site: Mount Basin- GSA

Method	Method Description	Protocol	Laboratory
300.0	Anions, Ion Chromatography	MCAWW	TAL SL

#### **Protocol References:**

MCAWW = "Methods For Chemical Analysis Of Water And Wastes", EPA-600/4-79-020, March 1983 And Subsequent Revisions.

#### Laboratory References:

TAL SL = Eurofins TestAmerica, St. Louis, 13715 Rider Trail North, Earth City, MO 63045, TEL (314)298-8566

8/15/2019

Sample Summary

Client: United Water Conservation District Project/Site: Mount Basin- GSA

ab Sample ID	Client Sample ID	Matrix	Collected	Received	Asset ID
20-94276-1	02N23W15J01S	Water	07/30/19 10:22	07/31/19 09:30	
20-94276-2	02N23W15J02S	Water	07/30/19 10:55	07/31/19 09:30	

🐼 eurofins	1						<b>.</b>		•							Re	ferenc	e #:			915	4D		ي. ت
Report To	3	viron <del>n</del> stAme		Testin	ıg	1	Plea 220 Qu Phone	uarry	Lane	• Ple	easan	ton C	Ă 948	566-4750 00-300 alysis R	76		ate_7/	30/	19	_ Page	ə(_	of	(	
Attn: Brad Bessin Company: SS Papae Address: 416 NE Do Email: bbessinger Bill To: Mound basin 65A Attn: Erin Gorospe Sample 10	dopu 2005 Spart Sampi A Phone:	St a	1776 20 WA -R 525-	~1	Volatile Organics GC/MS (VOCs)	HVOCs by DEPA 8260B	EPA 8260B: II Gas II BTEX II 5 Oxygenates II DCA, EDBII Ethanol	TEPH EPA 80158	SemiVolatile Organics GC/MS	PNA/PAH's by D 8270C	Oil and Grease	Pesticides		0.7 RA 🗆	Metals: 0 6020 0 200.8 (ICP-MS):	U WET (STLC) WET (BI) D TCLP	Hex. Chrom by  C EPA 7196 C or EPA 7199	рН 🗆 9040 П SM4500	□ Spec. Cond. □ Alkalinity □ TSS □ SS □ TDS	Anions :	Perchlorate by EPA 314.0	COD D EPA 410.4 D SM5220D D Turbidity	Fodide, 300	
02N23W15J025	7/30/19	1 11:15																					X > X     X     X     X     X     X     X     X     X     X     X     X     X     X     X     X     X     X     X     X     X     X     X     X     X     X     X     X     X     X     X     X     X     X     X     X     X     X     X     X     X     X     X     X     X     X     X     X     X     X     X     X     X     X     X     X     X     X     X     X     X     X     X     X     X     X     X     X     X     X     X     X     X     X     X     X     X     X     X     X     X     X     X     X     X     X     X     X     X     X     X     X     X     X     X     X     X     X     X     X     X     X     X     X     X     X     X     X     X     X     X     X     X     X     X     X     X     X     X     X     X     X     X     X     X     X     X     X     X     X     X     X     X     X     X     X     X     X     X     X     X     X     X     X     X     X     X     X     X     X     X     X     X     X     X     X     X     X     X     X     X     X     X     X     X     X     X     X     X     X     X     X     X     X     X     X     X     X     X     X     X     X     X     X     X     X     X     X     X     X     X     X     X     X     X     X     X     X     X     X     X     X     X     X     X     X     X     X     X     X     X     X     X     X     X     X     X     X     X     X     X     X     X     X     X     X     X     X     X     X     X     X     X     X     X     X     X     X     X     X     X     X     X     X     X     X     X     X     X     X     X     X     X     X     X     X     X     X     X     X     X     X     X     X     X     X     X     X     X     X     X     X     X     X     X     X     X     X     X     X     X     X     X     X     X     X     X     X     X     X     X     X     X     X     X     X     X     X     X     X     X     X     X     X     X     X     X     X     X     X     X     X     X     X     X     X     X     X     X     X     X     X     X     X     X     X     X     X     X     X     X     X     X     X     X     X     X     X     X    X	
				· · · · · · · · · · · · · · · · · · ·							72	20-942	76 Chai	n of Custor										
Project Info. Project Name/ #:	# o	Imple F f Containe	ers:	t		/ Sign	ature	)m		14	<u>50</u>	2	2) Relir Signatu	nquished t	by:	<u> </u>	ime	-		Relinqui	shed by	/:	T	ime
	Ter	ad Space: np: with paym	5°	nation ASA	ар I	Ur	thlee ed Name i te d pany				7 <u> 30 </u> Date		Printed Compa	Name			Date		-	nted Na mpany	me		1	Date
A T     Day     Day     Day     D       Report:     □     Routine     □     Level	T     10     5     4     3     2     1     Other:       A     Day     Day     Day     Day     Day     Day     Day					Sign	ature				<u>i57</u> me 30/1	<u>व</u>	Signati	N	2 W 1 u / l	ul en		<u>1</u> 30 31-1	Sig	Receive				ime
Special Instructions / Comments: Global ID					Printed Name Date Date					Printed Name Date ETA PLS Company				Printed Name Da     Company			Date							

13

C)

8/15/2019

					00	တ		13	
ì.	66								

#### **Eurofins TestAmerica, Pleasanton** 1220 Quarry Lane

# **Chain of Custody Record**



🔅 eurofins

Environment Testing TestAmerica

Pleasanton, CA 94566 Phone: 925-484-1919 Fax: 925-600-3002

12-

15

Client Information (Sub Contract Lab)	Sampler			Lab I Sali		Afsaneh F			Carrier	fracking No	o(s):		COC No: 720-42958.1	
Client Contact: Shipping/Receiving	Phone:			E-Ma afsa		limpour@t	testameri	cainc.com	State of Califor				Page: Page 1 of 1	
Company: TestAmerica Laboratories, Inc.					-	itations Requ							Job #: 720-94276-1	
Address: 13715 Rider Trail North,	Due Date Request 8/8/2019	ted:					Ar	alysis R	equeste	d			Preservation Coc	1000
City: Earth City	TAT Requested (d	ays):			T						TT		A - HCL B - NaOH	M - Hexane N - None
State: Zip: MO, 63045	_												C - Zn Acetate D - Nitric Acid E - NaHSO4	O - AsNaO2 P - Na2O4S Q - Na2SO3
Phone: 314-298-8566(Tel) 314-298-8757(Fax)	PO #:												F - MeOH G - Amchlor H - Ascorbic Acid	R - Na2S2O3 S - H2SO4 T - TSP Dodecahydrate
Email:	WO #:				s or No) No)							5	1-Ice	U - Acetone V - MCAA
Project Name. Mount Basin- GSA	Project #: 72014607				2 2							containers	K - EDTA L - EDA	W - pH 4-5 Z - other (specify)
Site:	SSOW#				Sample (	D/ lod						of con	Other:	
		Sample	Sample Type (C=comp,	Matrix (W=water, S=solid O=waste/oll,	rform MS/M	ORGFM_2						Total Number (		
Sample Identification - Client ID (Lab ID)	Sample Date	Time	G=grab) Preserv	BT=Tissue, A=Air) ation Code:	ц, в	300						X	Special In	structions/Note:
02N23W15J01S (720-94276-1)	7/30/19	10:22 Pacific		Water	m	×						1		
02N23W15J02S (720-94276-2)	7/30/19	10:55 Pacific		Water		x						1		
02N23W15J03S (720-94276-3)	7/30/19	11:15 Pacific		Water		x						1		
					1	-						1		
					++-						++			
			1		11									
Note: Since laboratory accreditations are subject to change. TestAmeric currently maintain accreditation in the State of Origin listed above for an Laboratories, Inc. attention immediately. If all requested accreditations a	alysis/tests/matrix being anal	vzed, the sam	ples must be	shipped back to	the Tes	America labo	oratory or o	ther instruction	ories. This s ns will be pr	ample ship ovided. An	oment is forw by changes to	varded o accre	under chain-of-custor ditation status should	dy. If the laboratory does not be brought to TestAmerica
Possible Hazard Identification									e assess	ed if sam	ples are	retair	ned longer than t	1 month)
Unconfirmed Deliverable Requested: I, II, III, IV, Other (specify)	Primary Deliver	able Dask	2			a second s	To Clien		Disposa	l By Lab	1	Arch	nive For	Months
Empty Kit Relinquished by:	Finaly Deliver		2				uctions/Q	C Requiren	Contract of the second		-			
Belinquished by	Datesting	Date:	110	Company	Time	Received	ov:		M	ethod of St				Company
Relinquished by	Date/Time:	9 1	412	Company EIA-I Company	015	Received	e ov:				ate/Time: 8-1-19 ate/Time:	7	09:15	Company
					-							_		
Relinquished by:	Date/Time:			Company		Received b	DV:			D	ate/Time:			Company

### Login Sample Receipt Checklist

Client: United Water Conservation District

### Login Number: 94276 List Number: 1 Creator: Mullen, Joan

Question	A	Commont
Question	Answer	Comment
Radioactivity wasn't checked or is = background as measured by a survey meter.</td <td>N/A</td> <td></td>	N/A	
The cooler's custody seal, if present, is intact.	N/A	
Sample custody seals, if present, are intact.	N/A	
The cooler or samples do not appear to have been compromised or tampered with.	True	
Samples were received on ice.	True	
Cooler Temperature is acceptable.	True	
Cooler Temperature is recorded.	True	
COC is present.	True	
COC is filled out in ink and legible.	True	
COC is filled out with all pertinent information.	False	
Is the Field Sampler's name present on COC?	True	
There are no discrepancies between the containers received and the COC.	True	
Samples are received within Holding Time (excluding tests with immediate HTs)	True	
Sample containers have legible labels.	True	
Containers are not broken or leaking.	True	
Sample collection date/times are provided.	True	
Appropriate sample containers are used.	True	
Sample bottles are completely filled.	True	
Sample Preservation Verified.	N/A	
There is sufficient vol. for all requested analyses, incl. any requested MS/MSDs	True	
Containers requiring zero headspace have no headspace or bubble is <6mm (1/4").	True	
Multiphasic samples are not present.	True	
Samples do not require splitting or compositing.	True	
Residual Chlorine Checked.	N/A	

List Source: Eurofins TestAmerica, Pleasanton

# Login Sample Receipt Checklist

Client: United Water Conservation District

Job Number: 720-94276-1

#### Login Number: 94276 List Source: Eurofins TestAmerica, St. Louis List Number: 2 List Creation: 08/01/19 04:08 PM Creator: Hellm, Michael

Login Number: 94276 List Number: 2 Creator: Hellm, Michael		List Source: Eurofins TestAmerica, St. Louis List Creation: 08/01/19 04:08 PM	5
Question	Answer	Comment	
Radioactivity wasn't checked or is = background as measured by a survey meter.</td <td>True</td> <td></td> <td></td>	True		
The cooler's custody seal, if present, is intact.	True		
Sample custody seals, if present, are intact.	N/A		8
The cooler or samples do not appear to have been compromised or tampered with.	True		9
Samples were received on ice.	True		
Cooler Temperature is acceptable.	True		
Cooler Temperature is recorded.	True	0.1	
COC is present.	True		
COC is filled out in ink and legible.	True		
COC is filled out with all pertinent information.	True		
Is the Field Sampler's name present on COC?	N/A		13
There are no discrepancies between the containers received and the COC.	True		
Samples are received within Holding Time (excluding tests with immediate HTs)	True		14
Sample containers have legible labels.	True		
Containers are not broken or leaking.	True		
Sample collection date/times are provided.	True		
Appropriate sample containers are used.	True		
Sample bottles are completely filled.	True		
Sample Preservation Verified.	True		
There is sufficient vol. for all requested analyses, incl. any requested MS/MSDs	True		
Containers requiring zero headspace have no headspace or bubble is <6mm (1/4").	N/A		
Multiphasic samples are not present.	N/A		
Samples do not require splitting or compositing.	True		
Residual Chlorine Checked.	N/A		

# 🔅 eurofins

# Environment Testing TestAmerica

## **ANALYTICAL REPORT**

Eurofins TestAmerica, Pleasanton 1220 Quarry Lane Pleasanton, CA 94566 Tel: (925)484-1919

#### Laboratory Job ID: 720-94293-1

Client Project/Site: Mount Basin- GSA

#### For:

United Water Conservation District 106 North 8th Street Santa Paula, California 93060

Attn: Kathleen Kuepper

Alamah Sa

Authorized for release by: 8/15/2019 4:31:39 PM

Afsaneh Salimpour, Senior Project Manager (925)484-1919 afsaneh.salimpour@testamericainc.com

This report has been electronically signed and authorized by the signatory. Electronic signature is intended to be the legally binding equivalent of a traditionally handwritten signature.

Results relate only to the items tested and the sample(s) as received by the laboratory.



# **Table of Contents**

Cover Page	1
Table of Contents	2
Definitions/Glossary	3
Case Narrative	4
Detection Summary	5
Client Sample Results	6
QC Sample Results	7
QC Association Summary	8
Lab Chronicle	9
Certification Summary	10
Method Summary	12
Sample Summary	13
Chain of Custody	14
Receipt Checklists	16

#### **Definitions/Glossary**

#### **Client: United Water Conservation District** Project/Site: Mount Basin- GSA

Glossary Abbreviation

¤ %R

CFL

CNF

DER

DL

DLC

EDL

LOD

LOQ

MDA

MDC

MDL

ML NC

ND

PQL

QC

RL

RER

RPD

Dil Fac

DL, RA, RE, IN

Mount Basin- GSA	2
	3
These commonly used abbreviations may or may not be present in this report.	
Listed under the "D" column to designate that the result is reported on a dry weight basis	4
Percent Recovery	
Contains Free Liquid	5
Contains No Free Liquid	
Duplicate Error Ratio (normalized absolute difference)	6
Dilution Factor	0
Detection Limit (DoD/DOE)	7
Indicates a Dilution, Re-analysis, Re-extraction, or additional Initial metals/anion analysis of the sample	
Decision Level Concentration (Radiochemistry)	
Estimated Detection Limit (Dioxin)	ŏ
Limit of Detection (DoD/DOE)	
Limit of Quantitation (DoD/DOE)	9
Minimum Detectable Activity (Radiochemistry)	
Minimum Detectable Concentration (Radiochemistry)	10
Method Detection Limit	
Minimum Level (Dioxin)	11
Not Calculated	
Not Detected at the reporting limit (or MDL or EDL if shown)	12
Practical Quantitation Limit	
Quality Control	13
Relative Error Ratio (Radiochemistry)	
Reporting Limit or Requested Limit (Radiochemistry)	11
Polative Percent Difference, a measure of the relative difference between two points	

Relative Percent Difference, a measure of the relative difference between two points

- Toxicity Equivalent Factor (Dioxin) TEF
- Toxicity Equivalent Quotient (Dioxin) TEQ

#### Job ID: 720-94293-1

#### Laboratory: Eurofins TestAmerica, Pleasanton

Narrative

Job Narrative 720-94293-1

#### Comments

No additional comments.

#### Receipt

The sample was received on 8/1/2019 9:45 AM; the sample arrived in good condition, properly preserved and, where required, on ice. The temperature of the cooler at receipt was 3.2° C.

#### **General Chemistry**

No analytical or quality issues were noted, other than those described in the Definitions/Glossary page.

#### **Detection Summary**

Client: United Water Conservation District Project/Site: Mount Basin- GSA

Client Sample ID: 02N22W07M02S

No Detections.

This Detection Summary does not include radiochemical test results.

#### **Client Sample Results**

Client: United Water Conservation District Project/Site: Mount Basin- GSA Job ID: 720-94293-1

5						e ID: 720-94	
	Date Collected: 07/31/19 14:15					Matrix	: Wate
5							
Chromotography							
	ы	MDI	Unit	<b>D</b>	Bronarad	Analyzad	Dil Fac
					Frepareu		DIFAC
ND	1.0		mg/L			08/15/19 04:52	1
	5 Chromatography Result Qualifier	Chromatography Result Qualifier RL	Chromatography Result Qualifier RL MDL	Chromatography Result Qualifier RL MDL Unit	Chromatography Result Qualifier RL MDL Unit D	Chromatography Result Qualifier RL MDL Unit D Prepared	Chromatography Result Qualifier RL MDL Unit D Prepared Analyzed

Eurofins TestAmerica, Pleasanton

Job ID: 720-94293-1

#### Method: 300.0 - Anions, Ion Chromatography

Lab Sample ID: MB 160-439568/ Matrix: Water Analysis Batch: 439568	10							Clie	ent Sam	ple ID: Method Prep Type: To	
	MB	MB									
Analyte	Result	Qualifier		RL	MDL	Unit	D	Ρ	repared	Analyzed	Dil Fac
lodide	ND			1.0		mg/L				08/14/19 21:54	1
Lab Sample ID: LCS 160-439568 Matrix: Water Analysis Batch: 439568	8/11						Client	Sai	nple ID	: Lab Control S Prep Type: To	
			Spike	LCS	S LCS	3				%Rec.	
Analyte			Added	Resu	t Qua	alifier	Unit	D	%Rec	Limits	
lodide			4.00	4.0	7		mg/L		102	90 - 110	

#### **QC** Association Summary

Client: United Water Conservation District Project/Site: Mount Basin- GSA Job ID: 720-94293-1

#### HPLC/IC

#### Analysis Batch: 439568

Lab Sample ID	Client Sample ID	Prep Type	Matrix	Method	Prep Batch
720-94293-1	02N22W07M02S	Total/NA	Water	300.0	
MB 160-439568/10	Method Blank	Total/NA	Water	300.0	
LCS 160-439568/11	Lab Control Sample	Total/NA	Water	300.0	

Eurofins TestAmerica, Pleasanton

Matrix: Water

Lab Sample ID: 720-94293-1

#### Client Sample ID: 02N22W07M02S Date Collected: 07/31/19 14:15 Date Received: 08/01/19 09:45

	Batch	Batch		Dilution	Batch	Prepared		
Prep Type	Туре	Method	Run	Factor	Number	or Analyzed	Analyst	Lab
Total/NA	Analysis	300.0		1	439568	08/15/19 04:52	JCB	TAL SL

#### Laboratory References:

TAL SL = Eurofins TestAmerica, St. Louis, 13715 Rider Trail North, Earth City, MO 63045, TEL (314)298-8566

#### **Accreditation/Certification Summary**

Client: United Water Conservation District Project/Site: Mount Basin- GSA

#### Laboratory: Eurofins TestAmerica, Pleasanton

All accreditations/certifications held by this laboratory are listed. Not all accreditations/certifications are applicable to this report.

Authority California	Program State	EPA Region	Identification Number	Expiration Date
California	State Program	9	2496	01-31-20
USDA	Federal		P330-17-00380	12-11-20

#### Laboratory: Eurofins TestAmerica, St. Louis

All accreditations/certifications held by this laboratory are listed. Not all accreditations/certifications are applicable to this report.

Authority	Program	EPA Region	Identification Number	Expiration Date
ANAB	Dept. of Defense ELAP		L2305	04-06-22
ANAB	DoD		L2305	04-06-22
ANAB	DOE		L2305.01	04-06-22
Arizona	State		AZ0813	12-08-19
Arizona	State Program	9	AZ0813	12-08-19
California	State		2886	06-30-20
California	State Program	9	2886	06-30-20
Connecticut	State Program	1	PH-0241	03-31-21
Florida	NELAP	4	E87689	06-30-20
Florida	NELAP		E87689	06-30-20
Hawaii	State Program	9	NA	06-30-20
Illinois	NELAP	5	200023	11-30-19
Illinois	NELAP		004553	11-30-19
lowa	State Program	7	373	12-01-20
Kansas	NELAP	7	E-10236	10-31-19
Kentucky (DW)	State		KY90125	12-31-19
Kentucky (DW)	State Program	4	KY90125	12-31-19
Louisiana	NELAP	6	04080	06-30-20
_ouisiana (DW)	NELAP	6	LA011	12-31-19
_ouisiana (DW)	State		LA011	12-31-19
Maryland	State		310	09-30-20
Maryland	State Program	3	310	09-30-20
Vichigan	State Program	5	9005	06-30-20
Missouri	State		780	06-30-22
Missouri	State Program	7	780	06-30-20
New Jersey	NELAP	2	MO002	06-30-20
New Jersey	NELAP		MO002	06-30-20
New York	NELAP	2	11616	03-31-20
New York	NELAP		11616	04-01-20
North Dakota	State Program	8	R207	06-30-20
NRC	NRC		24-24817-01	12-31-22
Oklahoma	State		9997	08-31-19
Oklahoma	State Program	6	9997	08-31-19 *
Pennsylvania	NELAP	3	68-00540	02-28-20
Pennsylvania	NELAP		68-00540	02-28-20
South Carolina	State Program	4	85002001	06-30-20
Texas	NELAP	6	T104704193-19-14	07-31-20
Texas	NELAP		T104704193-19-13	07-31-20
US Fish & Wildlife	Federal		058448	07-31-20
USDA	Federal		P330-17-0028	02-02-20
Utah	NELAP	8	MO000542019-11	07-31-20
Virginia	NELAP	3	460230	06-14-20

* Accreditation/Certification renewal pending - accreditation/certification considered valid.

Eurofins TestAmerica, Pleasanton

#### **Accreditation/Certification Summary**

Client: United Water Conservation District Project/Site: Mount Basin- GSA Job ID: 720-94293-1

10

#### Laboratory: Eurofins TestAmerica, St. Louis (Continued)

All accreditations/certifications held by this laboratory are listed. Not all accreditations/certifications are applicable to this report.

Authority Virginia	Program NELAP	EPA Region	Identification Number	Expiration Date
Washington	State Program	10	C592	08-30-19
West Virginia DE	State Program	3	381	08-31-19 *

#### **Method Summary**

### Client: United Water Conservation District Project/Site: Mount Basin- GSA

Method	Method Description	Protocol	Laboratory
300.0	Anions, Ion Chromatography	MCAWW	TAL SL

#### **Protocol References:**

MCAWW = "Methods For Chemical Analysis Of Water And Wastes", EPA-600/4-79-020, March 1983 And Subsequent Revisions.

#### Laboratory References:

TAL SL = Eurofins TestAmerica, St. Louis, 13715 Rider Trail North, Earth City, MO 63045, TEL (314)298-8566

#### Sample Summary

Client: United Water Conservation District Project/Site: Mount Basin- GSA

Lab Sample ID Client Sample ID Matrix Collected Received Asset ID						
	Lab Sample ID	Client Sample ID	Matrix	Collected	Received	Asset ID
720-94293-1 02N22W07M02S Water 07/31/19 14:15 08/01/19 09:45	720-94293-1	02N22W07M02S	Water	07/31/19 14:15	08/01/19 09:45	

é 📕	§	┼┼╴┽┼┼			
ê j				Time	Date
d + d	Todide				
	□ Turbidity COD □ EPA 410.4 □ SM5220D	A state of the second sec			
1	Detchlorate by EPA 314.0			shed by	ne
Page	Anions : □ Cl □ SO, □ NO, □ F			3) Relinquished by Signature	Printed Name
5	□ Spec. Cond. □ Alkalinity			3) R Sigr	Prin
	DH □ 9040 DH □ 9040				I
Reference #: Date <u>7</u> /31	Hex. Chrom by □ EPA 7196 □ or EPA 7199			Time	Date
Ref Dat	D W.E.T (DI) D TCLP				
	(ICb-WS): Metala: □ 6020 □ 200.8				
4756 1975 1975 1975 1975 1975 1975 1975 1975		$\frac{1}{1}$		L L	Je
in of Custody Pleasanton CA 94566-4756 919 5 av: 025) 600 20				ature	Printed Name
	CAM17 Metals		Chain of Custody	Signature	Printe
leasanton Chain of Custody 0 Quarry Lane • Pleasanton CA non-1025) 484-1919 5 5 20	Pesticides   EPA 8081  Pesticides   EPA 8082		Character and the second se		_
	Oil and Grease D Petroleum (EPA 1664/9071) D Total		20-94293	S.I.	Date
	O128 □ vd 2'HA9'AN9 MI2 00728 □				
nton Cha Ty Lane • 0.05) 484-1	CemiVolatile Organics GC/MS CemiVolatile Organics GC/MS				
anto arry L 6055	TEPH EPA 80158			لد ا ا	
leas: Qua	CXAgenates C DCA, EDBC Ethanol	┼┼┼┼┼		uished by	lame
Pleasanton Ch 1220 Quarry Lane Phon- (035) 484	EPA 82608: C Gas C BTEX	┥╢╌┼┼╴		1) Relinqu 10. M. Signature	Printed Name
		┝┼┼╌┝┼┼			ᅴ훕
ng	Volatile Organics GC/MS (VOCs)	┢╃┼╌┼┼┼╴			
Environment Testing TestAmerica	Byrid Bessinger Byris's Heyadio Dullos + Ass. Ser Hle NE Dallow St suit 201, WA,984 BE essinger Estran. rown incound basin Sampled By: GSA Erim Eovespe Phone: ECS - 525 - 443 Erim Eovespe Phone: ECS - 525 - 443 Bannell Dullon Inno Mi Preser				
nt T ča	- Ass of Can			Bample Receipt of Containers: Head Space:	910
Environment TestAmerica	MG-EV D St. Suith 201 Sampled BY: APP + TTR Phone: 605 - 52 Date Tone			Sample Rec # of Containers: Head Space:	Ç7
iror tAm	V Suith Suith Connin Connin Connin	14.15		Sample F # of Containe Head Space:	ä
Env	North Day Dans	7/21/19 7/31/19 7/13/19		Sa # of Hea	Temp:
	V O S O O O	4 4 4			
ns	Bessinger Expact opulo VE Dallow St. Su inger Estpar. C inger Estpar. C inger Estpar. C A basing Sampled B Ano	510		·	
)fi	E CV RELA			Project Info. Name/#:	
ourc	Svrd H Svrd H N Svrd Nuch G SA Sample ID	333		ojec me/#	
🔅 eurofins		02.N2 2.W07.M015 7/31/19 02.N2 2.W07.M025 7/31/19 02.N2 2.W2 4.W035 7/31/19		Project Name/ #:	
Rep	Attn: Comp Addre Bill Tc Attn:	333		Proje	#Od
	■kkkkkk	Barnara Lana, Lanandara	Page 14 of 17		

# 4 5 6 7 8 9 12 13 14

Date

Printed Name

S-1-19

Ż

4

Company

Fedex company

Printed Name

 Report:
 Routine
 Level
 Level
 EDD
 EDF

 Special Instructions / Comments:
 1
 Global ID
 Comments
 1
 Comments
 Comments
 1
 Comments
 Comments
 1
 Comments
 1
 Comments
 Comments

Printed Name

7/31/11 Date

Company

Time

Signature

olyr

Mull I

AULA

Signature

15:15 Time

1) Received by:

Other:

Day 1

2 Day

Day 3

Day 4

5 Day

10 Day

∢⊢

Credit Card Y/N:

Signature

Company

If yes, please call with payment information ASAP

2) Received by:

Company

UNITED Water

3) Received by:

Company

8/15/2019

See Terms and Conditions on reverse

Name     Proget     Proget       12860- GSA     2007.4007     Sample     Sample     Matrix       2007.4007     Sample     Sample     Care on No       2007.4007     Sample     Sample     Care on No       2007.4007     Trans     General Sample     Care on No       2007.4007     Trans     Trans     Field Filtered Sample (Version No)       2007.4007     Trans     Field Filtered Sample (Version No)     Field Filtered Sample (Version No)       2007.4007     Trans     Field Filtered Sample (Version No)     Field Filtered Sample (Version No)       2007.4007     Trans     Field Filtered Sample (Version No)     Field Filtered Sample (Version No)       2007.4007     Trans     Field Filtered Sample (Version No)     Field Filtered Sample (Version No)       2007.4007     Field Filtered Sample (Version No)     Field Filtered Sample (Version No)     Field Filtered Sample (Version No)       <	Eurofins TestAmerica, Pleasanton 1220 Quarry Lane Pleasanton. CA 94566 Phone: 925-484-1919 Fax: 925-600-3002 Client Information (Sub Contract Lab) Clent Contact Shipping/Receiving Company: TestAmerica Laboratories. Inc. Address 13715 Rider Trail North. City Earth City State, Zp: MO, 63045 Phone: 314-298-8566(Tel) 314-298-8757(Fax) Email:	equested (	Chain of Custody Record	neh F s Required (See note): Analysis	Carrier Tracking No(s) om California
Imple Identification - Client ID (Lab ID)     Sample Date Time     Sample Date (C=com)     Sample C=com)     Matrix Sample (C=com)       V22W07/M02S (720-94293-1)     7/31/19     7/31/19     14.15     Preservation Code:     Preser	66(Tel) h- GSA	P0 #: W0 #: Project #: 72014607 SSOW#:		(Yes or No)	
V22W07M02S (720-94293-1)       7/31/19       14:15       Water       X       I         N22W07M02S (720-94293-1)       7/31/19       14:15       Water       X       I       I         State laboratory acreditations are subject to change. Test/merica Laboratories. Inc. places the ownership of method analyte & scoreditation complance upon cut subcentre is the of Origin test aboratories. Inc. places the ownership of method analyte & scoreditation complance upon cut subcentre is the adoreship of update. Inc. places the simple Test/merica Laboratories. Inc. places the simple Clan of Cudoty attesting to state of Origin test accreditations are current to take, return the simple Chan of Cudoty attesting to state our not subcentre a to return return returned to the simple Clan of Cudoty attesting to state compliance upon cut subcentre a taboratory or other returner is advected to the signed Chan of Cudoty attesting to state compliance to transvect at the simple Clan of Cudoty attesting to state compliance to transvecter to test/merical Laboratory or other returner to clan of Cudoty attesting to state compliance to transvecter to test/merical Laboratory or other returners.         Stable Requested IV;       Nother (specify)       Primary Deliverable Rank: 2       Special Instructions/OC Req         Of Virit Dermy Return to Virit Perform       Entermy Return to Client       Time:       Time:       Time:         Number of thy       Date:       Company       Received by:       Time:       Time:       Time:         Number of thy       DateTime       Company       Received by:       Received by: </td <td>Sile: Sile: Sample Identification - Client ID (Lab ID)</td> <td>ate</td> <td>Sample Type (C=comp, G=crab)</td> <td>Field Filtered Sample ( Perform MS/MSD (Yes</td> <td></td>	Sile: Sile: Sample Identification - Client ID (Lab ID)	ate	Sample Type (C=comp, G=crab)	Field Filtered Sample ( Perform MS/MSD (Yes	
Since laboratory acceditations are subject to change TestAmerica. Inc. places the ownership of method, analyte & accreditation compliance upon out subcontract lateratories, Inc. places the ownership of method, analyte & accreditation compliance upon out subcontract lateratories, Inc. places the ownership of method, analyte & accreditation compliance upon out subcontract lateratories, Inc. places the ownership of method, analyte & accreditation compliance upon out subcontract lateratories, Inc. places the ownership of method, analyte & accreditation compliance upon out subcontract lateratories, Inc. places the ownership of method, analyte & accreditation compliance upon out subcontract lateratories, Inc. places the ownership of method, analyte & accreditation compliance upon out subcontract lateratories, Inc. places the ownership of method, analyte & accreditation compliance upon out subcontract lateratories, Inc. places the ownership of method, analyte & accreditation compliance upon out subcontract lateratories, Inc. places the ownership of method, analyte & accreditation compliance upon out subcontract lateratories upon out subcontract. To client The client tractories upon out subcontract lateratories upon out subcontract upon out subcontract upon out subcontract upon out subcontract upon outon out subcontract upon out subcontract upon out subcontract upo	02N22W07M02S (720-94293-1)		Preserva	X	
a: Since laboratory accreditations are subject to change. TestAmerica Laboratories, Inc. places the ownership of method: analyle & accreditation compliance upon out subcontract ta entry maintain accreditation in the State of Origin listed above for analysis/tests/matrix being analyzed. the samples must be shipped back to the TestAmerica Laboratories inst contract in analyte & accreditation compliance upon out subcontract ta containers, Inc. attention immediately. If all requested accreditations are current to date, return the signed Chain of Custody attesting to said complicance to TestAmerica Laboratories confirmed inversable Requested : I, II, III, IV, Other (specify) Primary Deliverable Rank: 2 Sample Disposal ( A fee m Confirmed inversable Requested : I, II, III, IV, Other (specify) Primary Deliverable Rank: 2 Secial Instructions/OC Req Primary Deliverable Rank: 2 Secial Instructions/OC Req Primary Deliverable Rank: 2 Received by: Date: Time: Received by: DateTime DateTime Company Received by: DateTime DateTime Company Received by: DateTime Received by:					
Sample Disposal ( A fee m confirmed     Sample Disposal ( A fee m inversable Requested: I, II, III, IV, Other (specify)     Primary Deliverable Rank: 2     Special Instructions/QC Req point for the specify       point Reference     Date:     Time: Company       naulshed by:     DateTime:     Company       naulshed by:     DateTime:     Company       naulshed by:     DateTime:     Company	Note: Since laboratory accreditations are subject to change. TestAmerica Note: Since laboratory accreditation in the State of Origin listed above for ana currently maintain accreditation in the State of Origin listed accreditations a Laboratories. Inc. attention immediately. If all requested accreditations a	aboratories, Inc. places the owne sis/tests/matrix being analyzed, th current to date, return the signed	hip of method, analyte & accredit samples must be shipped back to hain of Custody attesting to said	lation compliance upon out subcontract labor to the TestAmerica laboratory or other instruc complicance to TestAmerica Laboratories, Ir	atorie atorie
Requested: I, II, III, IV, Other (specify)     Primary Deliverable Rank: 2       Implified by:     Date:       Implified by:     Company       Implified by:     Date:       Implified by:     Company       Implified by:     Company	Possible Hazard Identification			Sample Disposal ( A fee may be assessed if samples are retained longer than 1	bea
Date: Time: Time: Date: Time: Time: Date: Time: Date/Time: Date/Time: Company	Deliverable Requested: I, II, III, IV, Other (specify)	Primary Deliverable R	nk: 2		irements:
Date/Time: Company Company	Empty Kit Refineuished by:	Date:		Time:	
Date/Time: Company	-	The 19	ALLS CHER		
	7	Date/Time:	Compány	Received by:	

#### Login Sample Receipt Checklist

Client: United Water Conservation District

#### Login Number: 94293 List Number: 1 Creator: Mullen, Joan

Question	Answer	Comment
Radioactivity wasn't checked or is = background as measured by a survey meter.</td <td>N/A</td> <td></td>	N/A	
The cooler's custody seal, if present, is intact.	N/A	
Sample custody seals, if present, are intact.	N/A	
The cooler or samples do not appear to have been compromised or tampered with.	True	
Samples were received on ice.	True	
Cooler Temperature is acceptable.	True	
Cooler Temperature is recorded.	True	
COC is present.	True	
COC is filled out in ink and legible.	True	
COC is filled out with all pertinent information.	False	
Is the Field Sampler's name present on COC?	True	
There are no discrepancies between the containers received and the COC.	True	
Samples are received within Holding Time (excluding tests with immediate HTs)	True	
Sample containers have legible labels.	True	
Containers are not broken or leaking.	True	
Sample collection date/times are provided.	True	
Appropriate sample containers are used.	True	
Sample bottles are completely filled.	True	
Sample Preservation Verified.	N/A	
There is sufficient vol. for all requested analyses, incl. any requested MS/MSDs	True	
Containers requiring zero headspace have no headspace or bubble is <6mm (1/4").	True	
Multiphasic samples are not present.	True	
Samples do not require splitting or compositing.	True	
Residual Chlorine Checked.	N/A	

#### Job Number: 720-94293-1

List Source: Eurofins TestAmerica, Pleasanton

#### Login Sample Receipt Checklist

Client: United Water Conservation District

Job Number: 720-94293-1

#### Login Number: 94293 List Source: Eurofins TestAmerica, St. Louis List Number: 2 List Creation: 08/02/19 01:27 PM Creator: Hellm, Michael

Login Number: 94293 List Number: 2		List Source: Eurofins TestAmerica, St. Louis List Creation: 08/02/19 01:27 PM	
Creator: Hellm, Michael			5
Question	Answer	Comment	
Radioactivity wasn't checked or is = background as measured by a survey meter.</td <td>True</td> <td></td> <td></td>	True		
The cooler's custody seal, if present, is intact.	True		
Sample custody seals, if present, are intact.	N/A		8
The cooler or samples do not appear to have been compromised or tampered with.	True		9
Samples were received on ice.	N/A		
Cooler Temperature is acceptable.	True		
Cooler Temperature is recorded.	True	19.0	
COC is present.	True		
COC is filled out in ink and legible.	True		
COC is filled out with all pertinent information.	True		
Is the Field Sampler's name present on COC?	N/A		13
There are no discrepancies between the containers received and the COC.	True		
Samples are received within Holding Time (excluding tests with immediate HTs)	True		14
Sample containers have legible labels.	True		
Containers are not broken or leaking.	True		
Sample collection date/times are provided.	True		
Appropriate sample containers are used.	True		
Sample bottles are completely filled.	True		
Sample Preservation Verified.	True		
There is sufficient vol. for all requested analyses, incl. any requested MS/MSDs	True		
Containers requiring zero headspace have no headspace or bubble is <6mm (1/4").	N/A		
Multiphasic samples are not present.	N/A		
Samples do not require splitting or compositing.	True		
Residual Chlorine Checked.	N/A		

# 🛟 eurofins

# Environment Testing TestAmerica

## **ANALYTICAL REPORT**

Eurofins TestAmerica, Pleasanton 1220 Quarry Lane Pleasanton, CA 94566 Tel: (925)484-1919

#### Laboratory Job ID: 720-94309-1

Client Project/Site: Mount Basin- GSA

#### For:

United Water Conservation District 106 North 8th Street Santa Paula, California 93060

Attn: Kathleen Kuepper

Alamah Sa

Authorized for release by: 8/15/2019 4:33:48 PM

Afsaneh Salimpour, Senior Project Manager (925)484-1919 afsaneh.salimpour@testamericainc.com

This report has been electronically signed and authorized by the signatory. Electronic signature is intended to be the legally binding equivalent of a traditionally handwritten signature.

Results relate only to the items tested and the sample(s) as received by the laboratory.



# **Table of Contents**

Cover Page	1
Table of Contents	2
Definitions/Glossary	3
Case Narrative	4
Detection Summary	5
Client Sample Results	6
QC Sample Results	7
QC Association Summary	8
Lab Chronicle	9
Certification Summary	10
Method Summary	12
Sample Summary	13
Chain of Custody	14
Receipt Checklists	16

#### **Definitions/Glossary**

#### Client: United Water Conservation District Project/Site: Mount Basin- GSA

Glossary		3
Abbreviation	These commonly used abbreviations may or may not be present in this report.	
¤	Listed under the "D" column to designate that the result is reported on a dry weight basis	4
%R	Percent Recovery	
CFL	Contains Free Liquid	5
CNF	Contains No Free Liquid	
DER	Duplicate Error Ratio (normalized absolute difference)	
Dil Fac	Dilution Factor	
DL	Detection Limit (DoD/DOE)	
DL, RA, RE, IN	Indicates a Dilution, Re-analysis, Re-extraction, or additional Initial metals/anion analysis of the sample	
DLC	Decision Level Concentration (Radiochemistry)	
EDL	Estimated Detection Limit (Dioxin)	3
LOD	Limit of Detection (DoD/DOE)	
LOQ	Limit of Quantitation (DoD/DOE)	9
MDA	Minimum Detectable Activity (Radiochemistry)	
MDC	Minimum Detectable Concentration (Radiochemistry)	
MDL	Method Detection Limit	
ML	Minimum Level (Dioxin)	
NC	Not Calculated	
ND	Not Detected at the reporting limit (or MDL or EDL if shown)	
PQL	Practical Quantitation Limit	
QC	Quality Control	
RER	Relative Error Ratio (Radiochemistry)	
RL	Reporting Limit or Requested Limit (Radiochemistry)	1 1
RPD	Relative Percent Difference, a measure of the relative difference between two points	
TEF	Toxicity Equivalent Factor (Dioxin)	
TEQ	Toxicity Equivalent Quotient (Dioxin)	

#### Job ID: 720-94309-1

#### Laboratory: Eurofins TestAmerica, Pleasanton

Narrative

Job Narrative 720-94309-1

#### Comments

No additional comments.

#### Receipt

The sample was received on 8/2/2019 10:00 AM; the sample arrived in good condition, properly preserved and, where required, on ice. The temperature of the cooler at receipt was 3.1° C.

#### **General Chemistry**

No analytical or quality issues were noted, other than those described in the Definitions/Glossary page.

#### Client Sample ID: 02N22W07M01S

No Detections.

Lab Sample ID: 720-94309-1

This Detection Summary does not include radiochemical test results.

#### **Client Sample Results**

		Client	Sample R	esults	5					
Client: United Water Conservation I Project/Site: Mount Basin- GSA	District							Job ID: 720-	-94309-1	
Client Sample ID: 02N22W07 Date Collected: 08/01/19 09:47	M01S						Lab San	n <mark>ple ID: 720-9</mark> Matri	4309-1 x: Water	
Date Received: 08/02/19 10:00										
Method: 300.0 - Anions, Ion Chro Analyte		Qualifier	RL	MDL	Unit	D	Prepared	Analyzed	Dil Fac	5
lodide	ND		1.0		mg/L		-	08/15/19 05:26	1	6
										7
										8
										9
										13

#### Project/Site: Mount Basin- GSA

∟ab Sample ID: MB 160-439568/10 Matrix: Water Analysis Batch: 439568											Client S	ample ID: Me Prep Typ	ethod Blank be: Total/NA
Analyte		MB Qualifier		RL	N	NDL	Unit		D	Pr	epared	Analyzed	Dil Fac
odide	ND			1.0			mg/L				opulou	08/14/19 21:	
.ab Sample ID: LCS 160-439568/11 Matrix: Water Analysis Batch: 439568									CI	ient	Sample	ID: Lab Con Prep Typ	trol Sample be: Total/NA
-			Spike		LCS I							%Rec.	
nalyte			Added 4.00		<b>Result</b> 4.07	Quali		Unit mg/L		D	%Rec 102	Limits 90 - 110	

**QC Sample Results** 

Eurofins TestAmerica, Pleasanton

#### **QC** Association Summary

Client: United Water Conservation District Project/Site: Mount Basin- GSA Job ID: 720-94309-1

#### HPLC/IC

#### Analysis Batch: 439568

Lab Sample ID	Client Sample ID	Prep Type	Matrix	Method	Prep Batch
720-94309-1	02N22W07M01S	Total/NA	Water	300.0	
MB 160-439568/10	Method Blank	Total/NA	Water	300.0	
LCS 160-439568/11	Lab Control Sample	Total/NA	Water	300.0	

# Client Sample ID: 02N22W07M01SLab Sample ID: 720-94309-1Date Collected: 08/01/19 09:47Matrix: WaterDate Received: 08/02/19 10:00Matrix: Water

_	Batch	Batch		Dilution	Batch	Prepared		
Prep Type	Туре	Method	Run	Factor	Number	or Analyzed	Analyst	Lab
Total/NA	Analysis	300.0		1	439568	08/15/19 05:26	JCB	TAL SL

#### Laboratory References:

TAL SL = Eurofins TestAmerica, St. Louis, 13715 Rider Trail North, Earth City, MO 63045, TEL (314)298-8566

#### Laboratory: Eurofins TestAmerica, Pleasanton

All accreditations/certifications held by this laboratory are listed. Not all accreditations/certifications are applicable to this report.

Authority	Program	EPA Region	Identification Number	Expiration Date
California	State		2496	01-31-20
California	State Program	9	2496	01-31-20
USDA	Federal		P330-17-00380	12-11-20

#### Laboratory: Eurofins TestAmerica, St. Louis

All accreditations/certifications held by this laboratory are listed. Not all accreditations/certifications are applicable to this report.

Authority	Program	EPA Region	Identification Number	Expiration Date
ANAB	Dept. of Defense ELAP		L2305	04-06-22
ANAB	DoD		L2305	04-06-22
ANAB	DOE		L2305.01	04-06-22
Arizona	State		AZ0813	12-08-19
Arizona	State Program	9	AZ0813	12-08-19
California	State		2886	06-30-20
California	State Program	9	2886	06-30-20
Connecticut	State Program	1	PH-0241	03-31-21
Iorida	NELAP	4	E87689	06-30-20
Iorida	NELAP		E87689	06-30-20
ławaii	State Program	9	NA	06-30-20
linois	NELAP	5	200023	11-30-19
linois	NELAP		004553	11-30-19
owa	State Program	7	373	12-01-20
Kansas	NELAP	7	E-10236	10-31-19
Centucky (DW)	State		KY90125	12-31-19
(entucky (DW)	State Program	4	KY90125	12-31-19
ouisiana	NELAP	6	04080	06-30-20
ouisiana (DW)	NELAP	6	LA011	12-31-19
ouisiana (DW)	State		LA011	12-31-19
laryland	State		310	09-30-20
laryland	State Program	3	310	09-30-20
lichigan	State Program	5	9005	06-30-20
lissouri	State		780	06-30-22
lissouri	State Program	7	780	06-30-20
lew Jersey	NELAP	2	MO002	06-30-20
lew Jersey	NELAP		MO002	06-30-20
lew York	NELAP	2	11616	03-31-20
lew York	NELAP		11616	04-01-20
lorth Dakota	State Program	8	R207	06-30-20
IRC	NRC		24-24817-01	12-31-22
Oklahoma	State		9997	08-31-19
Oklahoma	State Program	6	9997	08-31-19 *
Pennsylvania	NELAP	3	68-00540	02-28-20
Pennsylvania	NELAP		68-00540	02-28-20
South Carolina	State Program	4	85002001	06-30-20
exas	NELAP	6	T104704193-19-14	07-31-20
exas	NELAP		T104704193-19-13	07-31-20
JS Fish & Wildlife	Federal		058448	07-31-20
JSDA	Federal		P330-17-0028	02-02-20
Jtah	NELAP	8	MO000542019-11	07-31-20
Virginia	NELAP	3	460230	06-14-20

4309-1

#### Accreditation/Certification Summary

#### Laboratory: Eurofins TestAmerica, St. Louis (Continued)

All accreditations/certifications held by this laboratory are listed. Not all accreditations/certifications are applicable to this report.

Authority	Program	EPA Region	Identification Number	Expiration Date
Virginia	NELAP		10310	06-14-20
Washington	State Program	10	C592	08-30-19
West Virginia DEP	State Program	3	381	08-31-19 *

Job ID: 720-94309-1

* Accreditation/Certification renewal pending - accreditation/certification considered valid.

#### Client: United Water Conservation District Project/Site: Mount Basin- GSA

Method	Method Description	Protocol	Laboratory
300.0	Anions, Ion Chromatography	MCAWW	TAL SL

#### Protocol References:

MCAWW = "Methods For Chemical Analysis Of Water And Wastes", EPA-600/4-79-020, March 1983 And Subsequent Revisions.

#### Laboratory References:

TAL SL = Eurofins TestAmerica, St. Louis, 13715 Rider Trail North, Earth City, MO 63045, TEL (314)298-8566

#### Sample Summary

#### Client: United Water Conservation District Project/Site: Mount Basin- GSA

Lab Sample ID	Client Sample ID	Matrix	Collected	Received	Asset ID
720-94309-1	02N22W07M01S	Water	08/01/19 09:47	08/02/19 10:00	

Eurofins TestAmerica, Pleasanton

🔅 eurofins	Environme TestAmeric	a	-	1220 C	luarry	on C Lane 25) 48	• Ple	easan	ton C	Ă 94	566-475 500-3 <b>2</b>	6		eferenc							
Report To Attn: Brad Bessiv Company: SS Papa Address: 416 NE Dalle Email: bbessinger (255 Bill To: MOULE bab.n GSIA Attn: EVIN GOVOSPE Secupto 10 O2N 22W07MOIS 8 C2N	Date Fine M 11/19 9:47 11/19	at Process		HVOCS by         EPA 8260B           EPA 8260B:         Cas         D BTEX           D 5 Oxygenates         D CA, EDBD         Ethanol	TEPH EPA 8015B  Silica Gel Diesel  Motor Oil  Other	SemiVolatile Organics GC/MS	PNA/PAH's by  B270C	Oil and Grease D Petroleum (EPA 1664/9071) D Total	Pesticides  EPA 8081 PCBs EPA 8082		Metals: D 6010B D200.7 D Lead D LUFT DRCRA D Other:			Hex. Chrom by D EPA 7196	pH = 9040	Spec. Cond.      Alkalinity     TSS     SS     TDS	Anions :	Perchlorate by EPA 314.0	COD DEPA 410.4 DSM5220D DTurbidity	V Lodide, 30	
		29 Chain of Cus			- <u></u>																
Project Info. Project Name/ #: PO#: Credit Card	Sample Rec # of Containers: Head Space: Temp:		5	) Relinquish /C. /L Signature Catule Printed Name U.N. L Company			14 Tin 8/1 B	10 ne /19 ate	-   <del>-</del>	Signatu Printed	Name	y:		ime Date		Sig	Relinqui: nature nted Nar				ime Date
		nformation ASAF Other:	1	Company ) Received Signature			( '. Tir	<u>m</u> e		Compar 2) Rece Signatu	ived by:	m	luf	U, ime	]04	3) F	npany Received nature	d by:		Ti	ime
Report: D Routine D Level 3 Special Instructions / Comments 0/15/2019	□ Level 4 □ ED : □ Global ID	D CIEDF	-	Printed Name Fed Company			<u>9/1/</u> D	19 ate		Printed Compa	E	ull TA	Ch - P	S-Z Date	<i>Ξ</i> ιη −		nted Nar	me		C	Date

Ω
N
2
6

14 12 11 10 9 8 7 6 5 4 3 2 1

#### **Eurofins TestAmerica, Pleasanton**

1220 Quarry Lane

Pleasanton, CA 94566

Phone: 925-484-1919 Fax: 925-600-3002

#### **Chain of Custody Record**



eurofins Environment Testing

Client Information (Sub Contract Lab)	Sampler:					PM: impour, Afsaneh F				Carrier Tra	cking No(s):		COC No: 720-4297	COC No: 720-42975.1				
Client Contact: Shipping/Receiving	Phone:					eh.salimpour@testamericainc.com					igin: a		Page: Page 1 of 1					
ompany: restAmerica Laboratories, Inc.	1.1.1.1.1.1					lations Re				California			Job #:	Job #:				
Address: 13715 Rider Trail North,		Due Date Requested: 8/12/2019 TAT Requested (days):									-	-		720-94309-1 Preservation Codes:				
Sity;								Ana		equested			A - HCL B - NaOH	A - HCL M - Hexane				
Earth City								1.1					C - Zn Ace D - Nitric A		O - AsNaO2 P - Na2O4S			
MO, 63045 Phone:	PO #												E - NaHSO F - MeOH	04	Q - Na2SO3 R - Na2S2O3			
14-298-8566(Tel) 314-298-8757(Fax)	in the second se	PO #:			6								G - Amchle H - Ascorb		S - H2SO4 T - TSP Dodecahydr			
mail:	WO #:				No)								J - Ice J - DI Wat		U - Acetone V - MCAA			
roject Name: Nount Basin- GSA	Project #: 72014607				e (Yes	e							K - EDTA L - EDA Other:		W - pH 4-5 Z - other (specify)			
te:	SSOW#:				Field Filtered Sample (Yes or Perform MS/MSD (Yes or No)	ORGFM_28D/ lodide												
			Sample	August 1	IS/MS	M_280							ber of		-			
		2.17	Туре	Matrix W=water, S=solid,	Filte	ORGF							Total Number					
Sample Identification - Client ID (Lab ID)	Sample Date	Sample Time	(C=comp, G=grab)	O=waste/oil, BT=Tissue, A=Air)	Perfo	300							Lotal So	ecial Ins	tructions/Note:			
	$\leq$	> <	Preservat		XX		1-1						X					
2N22W07M01S (720-94309-1)	8/1/19	09:47 Pacific		Water		x							1					
			1															
							12.2			1 1 2								
								1.1										
				_	+													
							-											
					+		-											
					+		-	-					-					
lote: Since laboratory accreditations are subject to change. TestAmeric	a Laboratories Inc. places th		f method analy	to & accorditati														
urrently maintain accreditation in the State of Origin listed above for an aboratories, Inc. attention immediately. If all requested accreditations a	alysis/lesis/matrix beind anar	vzeg, the sam	dies must de sn	inded back to t	ne lest	America	aborator	v or other	instruction	is will be provid	ded. Any ch	nt is forward	ed under chain- creditation statu	of-custody us should l	<ol> <li>If the laboratory do be brought to TestAm</li> </ol>			
Possible Hazard Identification										assessed	if sample	as are ret	ained longe	r than 1	month			
Inconfirmed		and a second			Sample Disposal ( A fee may be assessed if samples are retained longer than 1 month)  Return To Client Disposal By Lab Archive For Months													
Deliverable Requested: I, II, III, IV, Other (specify)	Primary Deliver	able Rank:	2		Sp	ecial Ins	structio	ns/QC I	Requiren	nents:								
mpty Kit Relinquished by:		Date:			Time:			-		Meth	od of Shipm	ent:			-			
ofinquished by:	X Date-Tyme/2	19	1322	ETA-1	rs	Receive	dby	1	/		Date/	13/19	08:	30	TASTL			
elinquished by:	Date/Tigle:			Company		Receive	d by:		_		Date				Company			
telinguished by:	Date/Time:		0	Company	Received by:						Date/	Time:		Compar				
Custody Seals Intact: Custody Seal No.:						Cooler 1	Tempera	ture(s) °C	and Other	Remarks:								
Δ Yes Δ No						and the second second				a second the								

8/15/2019

100

1.42

100

#### Login Sample Receipt Checklist

Client: United Water Conservation District

#### Login Number: 94309

List Number: 1 Creator: Mullen, Joan

Question	Answer	Comment
Radioactivity wasn't checked or is = background as measured by a survey meter.</td <td>N/A</td> <td></td>	N/A	
The cooler's custody seal, if present, is intact.	N/A	
Sample custody seals, if present, are intact.	N/A	
The cooler or samples do not appear to have been compromised or tampered with.	True	
Samples were received on ice.	True	
Cooler Temperature is acceptable.	True	
Cooler Temperature is recorded.	True	
COC is present.	True	
COC is filled out in ink and legible.	True	
COC is filled out with all pertinent information.	False	
Is the Field Sampler's name present on COC?	True	
There are no discrepancies between the containers received and the COC.	True	
Samples are received within Holding Time (excluding tests with immediate HTs)	True	
Sample containers have legible labels.	True	
Containers are not broken or leaking.	True	
Sample collection date/times are provided.	True	
Appropriate sample containers are used.	True	
Sample bottles are completely filled.	True	
Sample Preservation Verified.	N/A	
There is sufficient vol. for all requested analyses, incl. any requested MS/MSDs	True	
Containers requiring zero headspace have no headspace or bubble is <6mm (1/4").	True	
Multiphasic samples are not present.	True	
Samples do not require splitting or compositing.	True	
Residual Chlorine Checked.	N/A	

Job Number: 720-94309-1

List Source: Eurofins TestAmerica, Pleasanton

#### Client: United Water Conservation District

#### Login Number: 94309 List Number: 2 Creator: Harris, Lorin C

#### List Source: Eurofins TestAmerica, St. Louis List Creation: 08/03/19 10:11 AM

Question	Answer	Comment
Radioactivity wasn't checked or is = background as measured by a survey meter.</td <td>True</td> <td></td>	True	
The cooler's custody seal, if present, is intact.	True	
Sample custody seals, if present, are intact.	True	
The cooler or samples do not appear to have been compromised or tampered with.	True	
Samples were received on ice.	True	
Cooler Temperature is acceptable.	True	
Cooler Temperature is recorded.	True	
COC is present.	True	
COC is filled out in ink and legible.	True	
COC is filled out with all pertinent information.	True	
Is the Field Sampler's name present on COC?	False	
There are no discrepancies between the containers received and the COC.	True	
Samples are received within Holding Time (excluding tests with immediate HTs)	True	
Sample containers have legible labels.	True	
Containers are not broken or leaking.	True	
Sample collection date/times are provided.	True	
Appropriate sample containers are used.	True	
Sample bottles are completely filled.	True	
Sample Preservation Verified.	True	
There is sufficient vol. for all requested analyses, incl. any requested MS/MSDs	True	
Containers requiring zero headspace have no headspace or bubble is <6mm (1/4").	N/A	
Multiphasic samples are not present.	N/A	
Samples do not require splitting or compositing.	True	
Residual Chlorine Checked.	N/A	

14

Job Number: 720-94309-1

# 🛟 eurofins

# Environment Testing TestAmerica

## **ANALYTICAL REPORT**

Eurofins TestAmerica, Pleasanton 1220 Quarry Lane Pleasanton, CA 94566 Tel: (925)484-1919

#### Laboratory Job ID: 720-94454-1

Client Project/Site: Mount Basin- Ventura GW

#### For:

United Water Conservation District 106 North 8th Street Santa Paula, California 93060

Attn: Kathleen Kuepper

Alamah Sa

Authorized for release by: 8/15/2019 4:36:54 PM

Afsaneh Salimpour, Senior Project Manager (925)484-1919 afsaneh.salimpour@testamericainc.com

Authori 8/15/20

Review your project results through TOTOLACCESS

LINKS



Visit us at: www.testamericainc.com This report has been electronically signed and authorized by the signatory. Electronic signature is intended to be the legally binding equivalent of a traditionally handwritten signature.

Results relate only to the items tested and the sample(s) as received by the laboratory.

# **Table of Contents**

Cover Page	1
Table of Contents	2
Definitions/Glossary	3
Case Narrative	4
Detection Summary	5
Client Sample Results	6
QC Sample Results	9
QC Association Summary	10
Lab Chronicle	11
Certification Summary	12
Method Summary	14
Sample Summary	15
Chain of Custody	16
Receipt Checklists	18

# **Definitions/Glossary**

## Client: United Water Conservation District Project/Site: Mount Basin- Ventura GW

Glossary		-
Abbreviation	These commonly used abbreviations may or may not be present in this report.	- 3
¤	Listed under the "D" column to designate that the result is reported on a dry weight basis	- 1
%R	Percent Recovery	
CFL	Contains Free Liquid	5
CNF	Contains No Free Liquid	5
DER	Duplicate Error Ratio (normalized absolute difference)	
Dil Fac	Dilution Factor	
DL	Detection Limit (DoD/DOE)	
DL, RA, RE, IN	Indicates a Dilution, Re-analysis, Re-extraction, or additional Initial metals/anion analysis of the sample	
DLC	Decision Level Concentration (Radiochemistry)	
EDL	Estimated Detection Limit (Dioxin)	8
LOD	Limit of Detection (DoD/DOE)	
LOQ	Limit of Quantitation (DoD/DOE)	9
MDA	Minimum Detectable Activity (Radiochemistry)	
MDC	Minimum Detectable Concentration (Radiochemistry)	
MDL	Method Detection Limit	
ML	Minimum Level (Dioxin)	
NC	Not Calculated	
ND	Not Detected at the reporting limit (or MDL or EDL if shown)	
PQL	Practical Quantitation Limit	
QC	Quality Control	13
RER	Relative Error Ratio (Radiochemistry)	
RL	Reporting Limit or Requested Limit (Radiochemistry)	
RPD	Relative Percent Difference, a measure of the relative difference between two points	
TEF	Toxicity Equivalent Factor (Dioxin)	
TEQ	Toxicity Equivalent Quotient (Dioxin)	

## Job ID: 720-94454-1

## Laboratory: Eurofins TestAmerica, Pleasanton

Narrative

Job Narrative 720-94454-1

## Comments

No additional comments.

### Receipt

The samples were received on 8/9/2019 9:45 AM; the samples arrived in good condition, properly preserved and, where required, on ice. The temperature of the cooler at receipt was 2.0° C.

## **General Chemistry**

No analytical or quality issues were noted, other than those described in the Definitions/Glossary page.

Detection Summary		
Client: United Water Conservation District Project/Site: Mount Basin- Ventura GW	Job ID: 720-94454-1	2
Client Sample ID: 02N23W15J03S	Lab Sample ID: 720-94454-1	
No Detections.		
Client Sample ID: 02N22W07M03S	Lab Sample ID: 720-94454-2	2
No Detections.		Ę
Client Sample ID: 02N22W09L03S	Lab Sample ID: 720-94454-3	
No Detections.		

# **Client Sample Results**

Client: United Water Conservation District Project/Site: Mount Basin- Ventura GW

6

#### Client Sample ID: 02N23W15J03S Lab Sample ID: 720-94454-1 Date Collected: 08/08/19 10:18 Matrix: Water Date Received: 08/09/19 09:45 Method: 300.0 - Anions, Ion Chromatography RL Dil Fac Analyte Result Qualifier MDL Unit D Prepared Analyzed lodide ND 1.0 08/15/19 06:01 mg/L 1

Eurofins TestAmerica, Pleasanton

# **Client Sample Results**

		Client	Sample R	esults	;					
								Job ID: 720-	-94454-1	
Date Collected: 08/08/19 11:13	<b>W03S</b>						Lab San	-		
Client: United Water Conservation District Project/Site: Mount Basin- Ventura GW Client Sample ID: 02N22W07M03S Date Collected: 08/08/19 11:13 Date Received: 08/09/19 09:45 Method: 300.0 - Anions, Ion Chromatography Analyte Result Qualifier RL MDL Unit D Prepared Analyzed Dil Fac Iodide ND 1.0 mg/L 08/15/19 06:36 1										
		Qualifier	RL	MDL	Unit	D	Prepared	Analyzed	Dil Fac	5
	ND		1.0		mg/L			08/15/19 06:36	1	6
									- 1	7
										8
										9

# **Client Sample Results**

		Client	Sample R	esults	;					
								Job ID: 720-	94454-1	
Date Collected: 08/08/19 15:05	3S						Lab San	-		
Client: United Water Conservation District       Job ID: 720-94454         Project/Site: Mount Basin- Ventura GW       Lab Sample ID: 720-94454         Client Sample ID: 02N22W09L03S       Lab Sample ID: 720-94454         Date Collected: 08/08/19 15:05       Matrix: Wate         Date Received: 08/09/19 09:45       Matrix: Wate         Method: 300.0 - Anions, Ion Chromatography       Result Qualifier       RL       MDL       Unit       D       Prepared       Analyzed       Dil Fate	_									
Analyte	Result	Qualifier		MDL		D	Prepared		Dil Fac	5
lodide _	ND		1.0		mg/L			08/15/19 07:46	1	6
										7
										8
										9

## Method: 300.0 - Anions, Ion Chromatography

Lab Sample ID: MB 160-439568/10 Matrix: Water Analysis Batch: 439568											Client S	ample ID: Metho Prep Type: ⁻	
· ····· <b>,···</b>	МВ	МВ											
Analyte	Result	Qualifier		RL		MDL	Unit		D	Pr	epared	Analyzed	Dil Fac
lodide	ND			1.0			mg/L					08/14/19 21:54	1
Lab Sample ID: LCS 160-439568/11 Matrix: Water									Cli	ent	Sample	D: Lab Control Prep Type: ⁻	
Analysis Batch: 439568			Spike		LCS	LCS						%Rec.	
Analyte			Added		Result	Qual	ifier	Unit		D	%Rec	Limits	
lodide			4.00		4.07			mg/L			102	90 - 110	

# **QC** Association Summary

Client: United Water Conservation District Project/Site: Mount Basin- Ventura GW Job ID: 720-94454-1

## Analysis Batch: 439568

Lab Sample ID	Client Sample ID	Prep Type	Matrix	Method	Prep Batch
720-94454-1	02N23W15J03S	Total/NA	Water	300.0	
720-94454-2	02N22W07M03S	Total/NA	Water	300.0	
720-94454-3	02N22W09L03S	Total/NA	Water	300.0	
MB 160-439568/10	Method Blank	Total/NA	Water	300.0	
LCS 160-439568/11	Lab Control Sample	Total/NA	Water	300.0	

Matrix: Water

Lab Sample ID: 720-94454-1

# Client Sample ID: 02N23W15J03S Date Collected: 08/08/19 10:18

	Batch	Batch		Dilution	Batch	Prepared			
Prep Type	Туре	Method	Run	Factor	Number	or Analyzed	Analyst	Lab	
Total/NA	Analysis	300.0		1	439568	08/15/19 06:01	JCB	TAL SL	
Client Samp	le ID: 02N22	W07M03S					La	ab Sample I	D: 720-94454-
ate Collected	: 08/08/19 11:1:	3							Matrix: Wate
Date Received	08/09/19 09:4	5							
_	Batch	Batch		Dilution	Batch	Prepared			
Prep Type	Туре	Method	Run	Factor	Number	or Analyzed	Analyst	Lab	
Total/NA	Analysis	300.0		1	439568	08/15/19 06:36	JCB	TAL SL	
Client Samp	le ID: 02N22	W09L03S					La	ab Sample I	D: 720-94454-
Date Collected	: 08/08/19 15:0	5							Matrix: Wate
Date Received	08/09/19 09:4	5							
_	Batch	Batch		Dilution	Batch	Prepared			
Prep Type	Туре	Method	Run	Factor	Number	or Analyzed	Analyst	Lab	
					439568	08/15/19 07:46	JCB	TAL SL	

Laboratory References:

TAL SL = Eurofins TestAmerica, St. Louis, 13715 Rider Trail North, Earth City, MO 63045, TEL (314)298-8566

# Accreditation/Certification Summary

Client: United Water Conservation District Project/Site: Mount Basin- Ventura GW

## Laboratory: Eurofins TestAmerica, Pleasanton

All accreditations/certifications held by this laboratory are listed. Not all accreditations/certifications are applicable to this report.

Authority	Program	EPA Region	Identification Number	Expiration Date
California	State		2496	01-31-20
California	State Program	9	2496	01-31-20
USDA	Federal		P330-17-00380	12-11-20

## Laboratory: Eurofins TestAmerica, St. Louis

All accreditations/certifications held by this laboratory are listed. Not all accreditations/certifications are applicable to this report.

Authority	Program	EPA Region	Identification Number	Expiration Date
ANAB	Dept. of Defense ELAP		L2305	04-06-22
ANAB	DoD		L2305	04-06-22
ANAB	DOE		L2305.01	04-06-22
Arizona	State		AZ0813	12-08-19
Arizona	State Program	9	AZ0813	12-08-19
California	State		2886	06-30-20
California	State Program	9	2886	06-30-20
Connecticut	State Program	1	PH-0241	03-31-21
Iorida	NELAP	4	E87689	06-30-20
Iorida	NELAP		E87689	06-30-20
ławaii	State Program	9	NA	06-30-20
linois	NELAP	5	200023	11-30-19
linois	NELAP		004553	11-30-19
owa	State Program	7	373	12-01-20
Kansas	NELAP	7	E-10236	10-31-19
Centucky (DW)	State		KY90125	12-31-19
(entucky (DW)	State Program	4	KY90125	12-31-19
ouisiana	NELAP	6	04080	06-30-20
ouisiana (DW)	NELAP	6	LA011	12-31-19
ouisiana (DW)	State		LA011	12-31-19
laryland	State		310	09-30-20
laryland	State Program	3	310	09-30-20
lichigan	State Program	5	9005	06-30-20
lissouri	State		780	06-30-22
lissouri	State Program	7	780	06-30-20
lew Jersey	NELAP	2	MO002	06-30-20
lew Jersey	NELAP		MO002	06-30-20
lew York	NELAP	2	11616	03-31-20
lew York	NELAP		11616	04-01-20
lorth Dakota	State Program	8	R207	06-30-20
IRC	NRC		24-24817-01	12-31-22
Oklahoma	State		9997	08-31-19
Oklahoma	State Program	6	9997	08-31-19 *
Pennsylvania	NELAP	3	68-00540	02-28-20
Pennsylvania	NELAP		68-00540	02-28-20
South Carolina	State Program	4	85002001	06-30-20
exas	NELAP	6	T104704193-19-14	07-31-20
exas	NELAP		T104704193-19-13	07-31-20
JS Fish & Wildlife	Federal		058448	07-31-20
JSDA	Federal		P330-17-0028	02-02-20
Jtah	NELAP	8	MO000542019-11	07-31-20
Virginia	NELAP	3	460230	06-14-20

* Accreditation/Certification renewal pending - accreditation/certification considered valid.

Eurofins TestAmerica, Pleasanton

# Accreditation/Certification Summary

Client: United Water Conservation District Project/Site: Mount Basin- Ventura GW

## Laboratory: Eurofins TestAmerica, St. Louis (Continued)

All accreditations/certifications held by this laboratory are listed. Not all accreditations/certifications are applicable to this report.

Authority	Program	EPA Region	Identification Number	Expiration Date
Virginia	NELAP		10310	06-14-20
Washington	State Program	10	C592	08-30-19
West Virginia DEP	State Program	3	381	08-31-19 *

Job ID: 720-94454-1

* Accreditation/Certification renewal pending - accreditation/certification considered valid.

## Client: United Water Conservation District Project/Site: Mount Basin- Ventura GW

Method	Method Description	Protocol	Laboratory
300.0	Anions, Ion Chromatography	MCAWW	TAL SL

#### Protocol References:

MCAWW = "Methods For Chemical Analysis Of Water And Wastes", EPA-600/4-79-020, March 1983 And Subsequent Revisions.

#### Laboratory References:

TAL SL = Eurofins TestAmerica, St. Louis, 13715 Rider Trail North, Earth City, MO 63045, TEL (314)298-8566

Sample Summary

## Client: United Water Conservation District Project/Site: Mount Basin- Ventura GW

ab Sample ID	Client Sample ID	Matrix	Collected	Received	A
20-94454-1	02N23W15J03S	Water	08/08/19 10:18	08/09/19 09:45	
20-94454-2	02N22W07M03S	Water	08/08/19 11:13	08/09/19 09:45	
20-94454-3	02N22W09L03S	Water	08/08/19 15:05	08/09/19 09:45	

Eurofins TestAmerica, Pleasanton

eurofins	Laboratory Chain of Custody Form 91717								
Pleas anta CA Eurofins TestAmerica Phoenix, AZ 4625 East Cotton Center Boulevard Suite 189 Phoenix, AZ 95040-4807 Ph: (602) 437-3340 www.testamericainc.com	Send Report To: <u>Bvac</u> Send Invoice To: <u>MA</u> Company: <u>M</u> Address: <u>PC</u> MCUMA BC	Send Invoice To: <u>HA</u> Bryan Bandy 720-94 Company: <u>Mound Basin ESA</u> Address: <u>PO Box 3544</u> , <u>Ventura CA</u> Maund Basin ESA e: <u>Isotope Samplin</u> Project No.: P.C					Address: PC Box 3544, Ventura CA		SY
Lab Sample Date Number Identification Sample (Internal use Only)	Media Type	Analysis Method(s)/Analytes(s)	Sampling Time (Minutes)	Air Volume (Liters)	Pump ID				
8/8/19 02N23W15J035	Fi Hered	lodide	10:18						
3/8/19 02N22W07M035	Filternel	iodide	11:13						
3/8/19 0212220091035	Filtereet	lodide	15:05						
		Chain of Custody							
Sample Receipt	Reporting/I		Turn Around Ti						
emperature°C mple Seals: YesNo	Fax Results: Yes		<u> </u>	Hours Hours					
mple Seals Intact: YesNo	EDD: YesNo Data Package: Standard Level III:	I Level II: RUSH Charge	ard 7 Business Days s AuthorizedYes eduling and availability		ylgge)				
structions / Special Requirements:	• • • • • • • • • • • • • • • • • • •		· · · · · · · · · · · · · · · · · · ·		2%				
Date: Time: 12/19 19/1 16:00		bles Relinquished By: Kuepper	- 6	Received By:	2_C_/C				

All services are performed subject to the Terms & Conditions

8/15/2019

# Eurofins TestAmerica, Pleasanton

# Chain of Custody Record



5 Environment Testing TestAmerica

1220 Quarry Lane Pleasanton, CA 94566 Phone: 925-484-1919 Fax: 925-600-300.

hone: 925-484-1919 Fax: 925-600-3002	Sampler:	Sampler		Lab PM: Salimp		fsaneh	F			Ca	Carrier Tracking No(s):				COC No: 720-43046.1	
ient Information (Sub Contract Lab)	Phone:			E-Mail:				norical	nc com		te of Origi alifornia	nt			Page: Page 1 of 1	
ipping/Receiving						npour@ tions Req	_	_		100	ano ma	-			Job #:	
estAmerica Laboratories, Inc.							-		_						720-94454-1 Preservation Codes	:
Idress:	Due Date Requested 8/19/2019	1:			Analysis Requeste				a stad			A-HCL N	M - Hexane			
3715 Rider Trail North, .	TAT Requested (day	/s):													I - None ) - AsNaO2	
arth City															D - Nitric Acid P	- Na2O4S 2 - Na2SO3
ate, Zip: O. 63045															F - MeOH F	R - Na2S2O3
ione:	PO #			-	6										H - Ascorbic Acid T	5 - H2SO4 F - TSP Dodecahyd
14-298-8566(Tel) 314-298-8757(Fax) mail:	WO #:			-	o v									on.	J - DI Water	J - Acetone / - MCAA
	Project #:				Tytes or No)									ainer		W - pH 4-5 Z - other (specify)
oject Name: Iount Basin- Ventura GW	72014607	72014607			Yes	dide								containe	Other:	
te:	SSOW#:	SSOW#:			Sample (Yes or No ISD (Yes or No)	ORGFM_28D/ lodide			1					5		
			Sample		AS/M	M_28								Number		
			Type	ater, S=solid,	Tite	RGF								I Nu		
	in the second second	Sample		waste/oll,	Field Filt Perform	300_0								Total	Special Inst	tructions/Note:
Sample Identification - Client ID (Lab ID)	Sample Date	Time	Preservation			m								X		~
	8/8/19	10:18		Nater	Ť	x	1							1		
)2N23W15J03S (720-94454-1)		Pacific 11:13			-	x	+	++	-	11				1	1	
02N22W07M03S (720-94454-2)	8/8/19	Pacific		Water	-		-			+			++	1		
02N22W09L03S (720-94454-3)	8/8/19	15:05 Pacific		Water		X	-		-		-	-		1		
						100						- 1				
		-														
					+	++	-		-	+		7				
		-	-		++		-	++		-	-		1		-	
				_	11					+	-		++-	-	-	
			12								1					
Note: Since laboratory accreditations are subject to change, TestAmer currently maintain accreditation in the State of Origin listed above for a Laboratories, Inc. attention immediately. If all requested accreditations	ica Laboratories, Inc. places t nalysis/tests/matrix being ana s are current to date, return th	he ownership lyzed, the sar e signed Cha	of method, analyte nples must be ship n of Custody attest	& accredita bed back to ng to said c	omplica	nce to Te	stAmeri	ica Labo	ratories.	. Inc.						
Possible Hazard Identification					S	ample D	Dispos	sal (A	fee ma	ay be a			ples are		ined longer than 1	
Unconfirmed				_	-	Ret pecial In				_	isposal l	By Lab		Arc	hive For	Months
Deliverable Requested: I, II, III, IV, Other (specify)	Primary Delive	rable Rank	: 2	_	5	pecial in	SHUCL	ions/u	Onequ	anomen						
Empty Kit Relinquished by:		Date:			Time	a de la companya de la compa					Met	hod of Sh				Company
Relinquished by:	Date/Time:	19	1500	DAK		Receiv	ed by:	0				D	S/10/1	9	68:50	TA STC
Joen Mult	Date/Time:		12001	ompany		Receiv	red by:	C					ate/Time:	-		Company
Relinquished by:				moanu		Recon	ed by:	-					Date/Time:	-		Company
Relinquished by:	Date/Time:		C	ompany		-			_				- James and and			
Custody Seals Intact: Custody Seal No.:						Coole	Tempe	erature(s	s) °C and	d Other R	emarks:					
Δ Yes Δ No						-								-		Ver: 01/16/20

ω

## Login Sample Receipt Checklist

#### Client: United Water Conservation District

## Login Number: 94454

List Number: 1 Creator: Mullen, Joan

Question	Answer	Comment
Radioactivity wasn't checked or is = background as measured by a survey meter.</td <td>N/A</td> <td></td>	N/A	
The cooler's custody seal, if present, is intact.	N/A	
Sample custody seals, if present, are intact.	N/A	
The cooler or samples do not appear to have been compromised or tampered with.	True	
Samples were received on ice.	True	
Cooler Temperature is acceptable.	True	
Cooler Temperature is recorded.	True	
COC is present.	True	
COC is filled out in ink and legible.	True	
COC is filled out with all pertinent information.	False	
Is the Field Sampler's name present on COC?	True	
There are no discrepancies between the containers received and the COC.	True	
Samples are received within Holding Time (excluding tests with immediate HTs)	True	
Sample containers have legible labels.	True	
Containers are not broken or leaking.	True	
Sample collection date/times are provided.	True	
Appropriate sample containers are used.	True	
Sample bottles are completely filled.	True	
Sample Preservation Verified.	N/A	
There is sufficient vol. for all requested analyses, incl. any requested MS/MSDs	True	
Containers requiring zero headspace have no headspace or bubble is <6mm (1/4").	True	
Multiphasic samples are not present.	True	
Samples do not require splitting or compositing.	True	
Residual Chlorine Checked.	N/A	

Job Number: 720-94454-1

List Source: Eurofins TestAmerica, Pleasanton

#### Client: United Water Conservation District

#### Login Number: 94454 List Number: 2 Creator: Harris, Lorin C

<6mm (1/4").

Multiphasic samples are not present.

Residual Chlorine Checked.

Samples do not require splitting or compositing.

#### Question Answer Comment Radioactivity wasn't checked or is </= background as measured by a survey True meter. The cooler's custody seal, if present, is intact. True Sample custody seals, if present, are intact. True The cooler or samples do not appear to have been compromised or True tampered with. True Samples were received on ice. Cooler Temperature is acceptable. True Cooler Temperature is recorded. True COC is present. True COC is filled out in ink and legible. True COC is filled out with all pertinent information. True Is the Field Sampler's name present on COC? False There are no discrepancies between the containers received and the COC. True Samples are received within Holding Time (excluding tests with immediate True HTs) Sample containers have legible labels. True Containers are not broken or leaking. True Sample collection date/times are provided. True Appropriate sample containers are used. True Sample bottles are completely filled. True Sample Preservation Verified. True There is sufficient vol. for all requested analyses, incl. any requested True MS/MSDs Containers requiring zero headspace have no headspace or bubble is N/A

Job Number: 720-94454-1

List Creation: 08/10/19 12:09 PM

List Source: Eurofins TestAmerica, St. Louis

N/A

True

N/A

Appendix D

Isotech Laboratory Analytical Reports



Lab #: Sample Name:	728319 02N22W09L0	Job #: 4S	42338	IS-104602	Co. Job#: Co. Lab#:					
Company: API/Well:			water Sustainab	bility	00. 200					
Container: Field/Site Name: Location: Formation/Depth: Sampling Point:	Plastic Bottle Isotope Samp Ventura, CA	ope Sampling - Mound Base GSA tura, CA								
Date Sampled:	7/29/2019 1	1:05	Date Received:	7/30/2019	Date Reported:	9/23/2019				
$\delta D$ of water		3	39.8 ‰ relative t	o VSMOW						
$\delta^{18}O$ of water		6	6.05 ‰ relative to	o VSMOW						
Tritium content of	water	na	a							
$\delta^{13}C$ of DIC		1	4.2 ‰ relative to	o VPDB						
¹⁴ C content of DIC	;	4	4.1 ± 0.2 percen	it modern carb	oon					
$\delta^{15}N$ of nitrate		na	a							
$\delta^{18}O$ of nitrate		na	a							
$\delta^{34}S$ of sulfate		1	1.1 ‰ relative to	o VCDT						
$\delta^{18}O$ of sulfate		0	.3 ‰ relative to V	VSMOW						
Vacuum Distilled?	*	N	0							
Remarks:										

Remarks:



Lab #: Sample Name:	728601 02N23W15J	Job #: 01S	42364	IS-104602	Co. Job#: Co. Lab#:						
Company: API/Well:	Mound Basir	n Ground	lwater Sustainat	bility							
Container: Field/Site Name: Location: Formation/Depth: Sampling Point:	Plastic Bottle Isotope Sam Ventura, CA	be Sampling - Mound Basin GSA Jra, CA									
Date Sampled:	7/30/2019	10:22	Date Received:	7/31/2019	Date Reported:	9/23/2019					
$\delta D$ of water		4	43.6 ‰ relative t	o VSMOW							
$\delta^{18}O$ of water		6	6.70 ‰ relative t	o VSMOW							
Tritium content of	Tritium content of water na										
$\delta^{13}C$ of DIC			12.3 ‰ relative t	o VPDB							
¹⁴ C content of DIC	;	4	1.6 ± 0.2 percer	nt modern cark	pon						
$\delta^{15}N$ of nitrate		n	а								
$\delta^{18}O$ of nitrate		n	а								
$\delta^{34}S$ of sulfate		7	7.1 ‰ relative to	VCDT							
$\delta^{\rm 18}O$ of sulfate		7	.7 ‰ relative to	VSMOW							
Vacuum Distilled?	*	N	lo								
Remarks:											



Lab #:		ob #: 42364	IS-104602	Co. Job#:	
Sample Name: Company:	02N23W15J02 Mound Basin G	S roundwater Sustai	nability	Co. Lab#:	
API/Well:					
Container:	Plastic Bottle				
Field/Site Name: Location:	Ventura, CA	ng - Mound Basin (	JSA		
Formation/Depth:	Ventura, err				
Sampling Point:					
Date Sampled:	7/30/2019 10	55 Date Receive	ed: 7/31/2019	Date Reported:	9/23/2019
$\delta D$ of water		48.8 ‰ relativ	ve to VSMOW		
$\delta^{18}O$ of water		7.29 ‰ relativ	e to VSMOW		
Tritium content of	water	- na			
$\delta^{13}C$ of DIC		13.0 ‰ relativ	e to VPDB		
¹⁴ C content of DIC	;	- 39.5 ± 0.1 per	cent modern carb	on	
$\delta^{15}N$ of nitrate		- na			
$\delta^{\mbox{\tiny 18}}O$ of nitrate		- na			
$\delta^{34}S$ of sulfate		7.4 ‰ relative	to VCDT		
$\delta^{18}O$ of sulfate		- 9.9 ‰ relative	to VSMOW		
Vacuum Distilled?	) *	- No			
Remarks:					

Remarks:



Lab #: Sample Name:	728741 02N22W07M		42371 l	S-104602	Co. Job#: Co. Lab#:					
Company: API/Well:	Mound Basin	Groundw	vater Sustainab	ility						
Container: Field/Site Name: Location: Formation/Depth: Sampling Point:	Plastic Bottle Isotope Samp Ventura, CA	ope Sampling - Mound Basin GSA ura, CA								
Date Sampled:	7/31/2019 1	4:15 D	ate Received:	8/01/2019	Date Reported:	9/23/2019				
$\delta D$ of water		45	5.4 ‰ relative to	o VSMOW						
$\delta^{18}O$ of water		7.	02 ‰ relative to	o VSMOW						
Tritium content of	water	na								
$\delta^{13}C$ of DIC		14	4.0 ‰ relative to	o VPDB						
¹⁴ C content of DIC	;	35	.5 ± 0.1 percent	t modern carb	oon					
$\delta^{15}N$ of nitrate		na								
$\delta^{18}O$ of nitrate		na								
$\delta^{34}S$ of sulfate		4.	9 ‰ relative to	VCDT						
$\delta^{18}O$ of sulfate		9.1	1 % relative to	/SMOW						
Vacuum Distilled? Remarks:		No	)							

Remarks:



Lab #: Sample Name:	728917 02N22W07M	Job #: 101S	42388	IS-104602	Co. Job#: Co. Lab#:					
Company: API/Well:	Mound Basir	n Ground	water Sustainat	bility						
Container: Field/Site Name: Location: Formation/Depth: Sampling Point:	Plastic Bottle Isotope Sam Ventura, CA	ope Sampling - Mound Basin GSA tura, CA								
Date Sampled:	8/01/2019	9:47	Date Received:	8/02/2019	Date Reported:	9/23/2019				
$\delta D$ of water		2	14.6 ‰ relative t	o VSMOW						
$\delta^{18}O$ of water		6	6.87 ‰ relative t	o VSMOW						
Tritium content of	water	n	a							
$\delta^{13}C$ of DIC		1	2.2 ‰ relative t	o VPDB						
¹⁴ C content of DIC	;	4	6.7 ± 0.2 percer	nt modern carb	bon					
$\delta^{15}N$ of nitrate		n	a							
$\delta^{18}O$ of nitrate		n	a							
$\delta^{34}S$ of sulfate		7	7.3 ‰ relative to	VCDT						
$\delta^{18}O$ of sulfate		6	.4 ‰ relative to	VSMOW						
Vacuum Distilled? Remarks:	*	N	0							

Remarks:



Lab #:	729566 Job	)#: 42449	IS-104602	Co. Job#:						
Sample Name: Company: API/Well:	02N23W15J03S Mound Basin Gro	undwater Sustaina	bility	Co. Lab#:						
Container: Field/Site Name: Location: Formation/Depth: Sampling Point:	Plastic Bottle Isotope Sampling Ventura, CA	ope Sampling - Mound Basin GSA tura, CA								
Date Sampled:	8/08/2019 10:18	B Date Received:	8/09/2019	Date Reported:	9/23/2019					
$\delta D$ of water		-40.4 ‰ relative	to VSMOW							
$\delta^{18}O$ of water		-6.25 ‰ relative	to VSMOW							
Tritium content of	water	na								
$\delta^{13}C$ of DIC		-18.6 ‰ relative	to VPDB							
¹⁴ C content of DIC		9.8 ± 0.1 percent	t modern carbo	on						
$\delta^{15}N$ of nitrate		na								
$\delta^{18}O$ of nitrate		na								
$\delta^{34}S$ of sulfate		-10.3 ‰ relative	to VCDT							
$\delta^{18}O$ of sulfate		0.8 ‰ relative to	VSMOW							
Vacuum Distilled? Remarks:	*	No								

Remarks:



Lab #: Sample Name:	729567 02N22W07N	Job #:	42449 I	IS-104602	Co. Job#: Co. Lab#:					
Company: API/Well:			lwater Sustainab	bility	GU. Lau#.					
Container: Field/Site Name: Location: Formation/Depth: Sampling Point:	Plastic Bottle Isotope Sam Ventura, CA	pe Sampling - Mound Basin GSA ura, CA								
Date Sampled:	8/08/2019	11:13	Date Received:	8/09/2019	Date Reported:	9/23/2019				
$\delta D$ of water		;	36.9 ‰ relative to	o VSMOW						
$\delta^{18}O$ of water		{	5.63 ‰ relative to	o VSMOW						
Tritium content of	water	n	а							
$\delta^{13}C$ of DIC			17.6 ‰ relative to	o VPDB						
¹⁴ C content of DIC	;	1	8.2 ± 0.1 percen	t modern cark	bon					
$\delta^{15}N$ of nitrate		n	а							
$\delta^{18}O$ of nitrate		n	а							
$\delta^{34}S$ of sulfate			10.7 ‰ relative to	o VCDT						
$\delta^{\rm 18}O$ of sulfate		(	0.8 ‰ relative to	VSMOW						
Vacuum Distilled?	*	N	lo							
Remarks:										



Lab #:		Job #:	42449	IS-104602	Co. Job#:					
Sample Name: Company: API/Well:	02N22W09L0 Mound Basin		water Sustainat	oility	Co. Lab#:					
Container: Field/Site Name: Location: Formation/Depth: Sampling Point:	Plastic Bottle Isotope Samp Ventura, CA	ope Sampling - Mound Basin GSA ura, CA								
Date Sampled:	8/08/2019 1	5:05	Date Received:	8/09/2019	Date Reported:	9/23/2019				
$\delta D$ of water		2	19.3 ‰ relative t	to VSMOW						
$\delta^{18}O$ of water		7	7.26 ‰ relative t	to VSMOW						
Tritium content of	water	n	a							
$\delta^{13}C$ of DIC		1	3.9 ‰ relative t	to VPDB						
¹⁴ C content of DIC	;	2	7.1 ± 0.1 percer	nt modern carb	pon					
$\delta^{15}N$ of nitrate		n	a							
$\delta^{18}O$ of nitrate		n	a							
$\delta^{34}S$ of sulfate		8	3.0 ‰ relative to	VCDT						
$\delta^{18}O$ of sulfate		1	0.3 ‰ relative to	o VSMOW						
Vacuum Distilled?	*	N	0							
Remarks:										

Remarks:

# Appendix E

**Tritium Laboratory Analytical Report** 

UNIVERSITY OF MIAMI ROSENSTIEL SCHOOL of MARINE & ATMOSPHERIC SCIENCE



Tritium Laboratory 4600 Rickenbacker Causeway Fax:305-421-4112 Miami, Florida 33149-1031 E-mail: Tritium@rsmas.miami.edu Miami, Florida 33149-1031

Ph: 305-421-4100

October 21, 2019

TRITIUM LABORATORY

Data Release #19-089 Job # 3826

SS Papadopulos & Associates, Inc.

Dr. James D. Happell Associate Research Professor

Distribution: Brad Bessinger 416 NE Dallas St. Suite 201 Camas, WA 98607

#### Tritium Scale New Half-life

Tritium concentrations are normally expressed in TU, where 1 TU indicates a T/H abundance ratio of  $10^{-18}$ . The values refer to the tritium scale recommended by U.S. National Institute of Science and Technology (NIST, formerly NBS), and International Atomic Energy Agency (IAEA). The TU-numbers are based on the NIST tritium water standard #4926E. Age corrections and conversions are made using the recommended half-life of **12.32** years, i.e., a decay rate of  $\lambda = 5.626$ % year⁻¹. In this scale, 1 TU is equivalent to 7.151 dpm/kg H₂O, or 3.222 pCi/kg H₂O, (equivalent to pCi/L in freshwater) or 0.1192 Bq/kg H₂O (Bq = disint/sec). We can also express tritium concentrations in pCi/L upon client request.

Tritium concentrations in TU or pCi/L are calculated for date of sample collection, REFDATE in the table, as provided by the submitter. If no such date is available, date of sample arrival at our laboratory is used.

The stated errors, eTU or err, are one standard deviation (1 sigma) including all conceivable contributions. In the table, QUANT is quantity of sample received, and ELYS is the amount of water taken for electrolytic enrichment. DIR means direct run (no enrichment).

#### Very low tritium values

In some cases, negative tritium values are listed. Such numbers can occur because the net tritium count rate is, in principle the difference between the count rate of the sample and that of a tritium-free sample (background count or blank sample). Given a set of "unknown" samples with no tritium, the distribution of net results should become symmetrical around 0 TU or pCi/L. The negative values are reported as such for the benefit of allowing the user unbiased statistical treatment of sets of the data. For other applications, 0 TU or pCi/L should be used.

#### Additional information

Refer to Services Rendered (Tritium), Section II.8, in the "Tritium Laboratory Price Schedule; Procedures and Standards; Advice on Sampling", and our Web-site www.rsmas.miami.edu/groups/tritium.

Tritium efficiencies and background values are somewhat different in each of the nine counters and values are corrected for cosmic intensity, gas pressure and other parameters. For tritium, the efficiency is typically 1.00 cpm per 100 TU (direct counting). At 50× enrichment, the efficiency is equivalent to 1.00 cpm per 2.4 TU. The background is typically 0.3 cpm, known to about ± 0.02 cpm. Our reported results include not only the Poisson statistics, but also other experimental uncertainties such as enrichment error, etc.

Client: SS Papadopulo Recvd : 19/08/13 Job# : 3826 Final : 19/10/17	s & Associates, Inc bbessinger@sspa.d Mound Basin GSA Isot	Contact com	: Brad 416	Bessing	Order: NE er, 310-56 as St. Sui Camas, WA	6-7119 te 201
Cust LABEL INFO	JOB.SX	REFDATE	QUANT	ELYS	TU	eTU
02N22W09L03S 02N22W09L04S 02N23W15J01S 02N23W15J02S 02N23W15J03S 02N22W07M01S 02N22W07M02S 02N22W07M03S	3826.01 3826.02 3826.03 3826.04 3826.05 3826.06 3826.07 3826.08	190808 190729 190730 190730 190808 190801 190731 190808	950 950 950 950 950 950 950 950	275 275 275 275 275 275 275 275 275	$\begin{array}{c} 0.01 \\ 0.04 \\ -0.05 \\ 0.03 \\ -0.25 \\ -0.03 \\ -0.04 \\ -0.12 \end{array}$	0.09 0.09 0.09 0.09 0.09 0.09 0.09 0.09 0.09